

ROLL ALONG!



18 SPORTS, 1 TEAM.

Minnesota @ Bowling Green Sept. 6, 2008







2009 MEDIA GUIDE • TABLE OF CONTENTS

Table of Contents	
Media Information	
Bowling Green State University Football	6-19
Meet The 2009 Falcons	
2009 Preview	21-25
2009 Rosters/Depth Chart/Notes	
Head Coach Dave Clawson	34-35
Assistant Coaches/Support Staff	36-47
Player Information	
Newcomers	
2009 Seniors	
Opponent Information	85-91
Series Scores with 2008 Opponents	
Mid-American Conference	94-95
Bowl Info	
MAC Composite Schedule	
2008 Stats/Game Recaps	
2000 band, band recup	100 110
BGSU Football Tradition	
BGSU Football History	118-122
All-Americans	123-124
Bowl Game History	
All-MAC Selections & Titles	
Players in the Pros	
Records	
Annual Leaders	
Assistant Coaches Roster	
Honors & Awards	
Milestones	
Through the Years Coaches Records	103-107
Letterwinners	
Letterwinners	109-1/2
Spirit & Tradition	1/3-1/4
Perry Stadium	
BGSU Hall of Fame	1//
A during the during the m	
Administration	450
BGSU President	
Board of Trustees	180-181
Dr. Ed G. Whipple	182
Greg Christopher	183
Student-Athlete Wellness	
2009-2010 Bowl Games	
Falcon Club	
This is BGSU	
Famous Falcons	192

Credits

The 2009 BGSU football media guide was produced by the BGSU Athletic Communications Office – Jason Knavel, Director; Mike Cihon and Dave Meyer, Assistant Directors; Ryan Gasser, Graduate Assistant – in cooperation with the BGSU football program. Additional assistance provided by Jeannine Ware, Kevin Berger, Jesse Whalen, Shawna Conn, Nathan Inninger, Matt Daley and Nick Kulik. Primary inside photography by Craig Bell and Brad Phalin, BGSU Office of Marketing and Communications. Additional photography provided by Steve France, Larry Clapper, Ralph Parks and Doug Sampson.

BGSU Quick Facts

School	Bowling Green State University
Location	Bowling Green, Ohio 43403-0030
Founded	1910
Enrollment	15,356
Nickname	Falcons
Colors	Orange & Brown
	NCAA Division I
Conference	Mid-American, East Division (MAC)
Stadium	
Surface	FieldTurf
	Dr. Carol A. Cartwright
Faculty Representative	Dr. Lee Meserve
Assistant V.P./Director of Athle	ticsGreg Christopher
Athletics Dept. Phone	(419) 372-2401
Athletics Website	BGSUFalcons.com

Coaching Staff

Coaching Stair
Head Coach
First Year
Career Record
Co-Defensive Coordinator /SShannon Morrison (Marshall, '95), First Year
Co-Defensive Coordinator/LBMike Elko (Penn, '99), First Year
Offensive Coordinator/QBWarren Ruggiero (Delaware, '88), First Year
Offensive LineJohn McDonell (Carroll, '81), First Year
Wide ReceiversMark Carney (Fordham, '02), First Year
Special Teams/TEAdam Scheier (Dartmouth, '95), First Year
Defensive LineSean Spencer (Clarion, '85), First Year
Running Backs/Recruiting John Hunter (Bowling Green '88), Fourth Year
Cornerbacks Stan Watson (Mt. Union, '03), Second Year
Defensive AssistantT.J. DiMazio
Offensive Assistant Tim Martz (Western Illinois, '03), Second Year
Dir. of Operations Clint Dowdle (Christian Brothers '05), First Year
Strength and Cond Aaron Hillmann (Missouri, '91), Ninth Year
VideoChris Zuccaro (Southern Miss, '06), First Season

Team Information

2000 0 11 7 1	
2008 Overall Record	6-6
2008 MAC Record4-	4, T-2nd (East)
Primary Offense	Multiple
Primary Defense	4-3
Offensive Starters Returning/Lost:	7/4
Defensive Starters Returning/Lost:	3/8
Kicking Game Starters Returning/Lost:	1/1
Letterwinners Returning/Lost:	38/19
Offensive Letterwinners Returning/Lost:	16/9
Defensive Letterwinners Returning/Lost:	19/9

Media Information

Football Contact	Dave Meyer, Assistant Director
SID Office Phone	(419) 372-7077
SID Office Fax Number	(419) 372-6015
SID Cell Phone	(419) 265-0284
Email	meyerd@bgsu.edu
Secondary Contact	Jason Knavel
Cell Phone	(814) 464-5009
Email	jknavel@bgsu.edu



2009 MEDIA GUIDE • MEDIA INFORMATION

CREDENTIALS

Requests for working press credentials should be made to the BGSU Athletic Communications Office, addressed to the attention of Dave Meyer. Requests should be made at least one week in advance. Late requests will be honored if space is available, but parking cannot be guaranteed for requests less than one week in advance. Scouts and non-working media will be seated if space is available.

WEEKLY INFORMATION

Media members can access BGSU information via the internet at <u>BGSUFalcons.com</u>. Weekly game notes and statistics will be updated regularly. A PDF version of releases and statistics can be e-mailed to those outlets which would prefer to receive this information on a regular basis. Please notify Dave Meyer if you would like to be put on our primary media e-mail list.

MAC TELECONFERENCE

Coach Clawson will be available each Monday during the regular season on the weekly MAC Teleconference (10:48-10:56 a.m., Eastern). To join this MAC Teleconference please contact the MAC at 216-466-5622 and ask for Jeremy Guy.

WEEKLY PRESSER

Coach Dave Clawson will hold a weekly media press conference each Monday at noon in the Team Meeting Room on the second floor of the Sebo Athletic Center. All members of the media are welcome to attend. Out-of-town media should contact Dave Meyer to schedule a phone interview with Coach Clawson or players at least one day in advance. All phone interviews need to be completed by Monday evening.

PLAYER INTERVIEWS

All interviews with members of the team should be conducted at Coach Clawson's Monday media press conference. Players will be made available at noon to those in attendance. Please allow at least 24 hours to set up interviews with players. Arrangements will be made for telephone and in-person interviews at a time that is mutually agreeable to the reporter/broadcaster and the athlete, should there be a schedule conflict.

PARKING

A special media parking lot is located adjacent to Doyt Perry Stadium, near the southwest corner of the stadium. Access to the media lot is by Alumni Drive which connects Mercer Road (near the Alumni Center) and Wooster Street (near the Information Booth). Admission to the media lot is restricted to people holding the correct credential acquired from the athletic communications office. All media members are asked to enter the stadium through the press gate (Gate 2) at the southwest corner of the stadium.

POST-GAME INTERVIEWS

At Home: Coach Clawson and BGSU players will be available for post-game interviews in the Sentinel-Tribune Room located between the two locker rooms, following the normal cooling-off period. BGSU observes a closed locker room policy. The Sentinel-Tribune Room is on the east side of the stadium (opposite the press box), and can be entered through the tunnels at either the north or south end. On the road: Coach Clawson and requested players will be made available in a designated media room or just outside the locker room following the normal cooling-off period.

PRESS GATE

The press gate (Gate 2) at Doyt L. Perry Stadium is at the southwest corner of the stadium, a short walk from the media parking lot.

MEDIA FIELD POLICY

A general media pass will allow you access to the field during pre-game warmups and during the final five minutes of the fourth quarter only. Field access at other times will be limited to working photographers and television reporters. No interviews may be conducted on the field and any attempt to do so may lead to the loss of your media pass.

PHOTOGRAPHERS

Photo passes for newspaper photographers, television videographers and, under special circumstances, for free-lance photographers, are available from the athletic communications office. Photo passes entitle the photographer access to the sideline, the post-game press conference room and the press box.

PRESS BOX SERVICES

Members of the media will be provided with game programs, flip cards, current statistics and last-minute pregame notes prior to the start of the game. Statistical summaries will include play-by-play, quarter stats, halftime stats, complete team and individual stats and tackles. The BGSU Press Box does have a wireless internet connection for all members of the media.

RADIO & TELEVISION

Requests for permission to broadcast must be made in writing. Space will be made available for the official visiting radio station and student radio station on request. There is space in each booth for four persons. Phone lines can be ordered through Dave Meyer. Anyone wishing to televise a game from Doyt L. Perry Stadium should contact the athletic communications office at least ONE MONTH prior to the game, and preferably before the start of the season.

BGSU Athletic Communications Office

Mailing Address

245 Perry Stadium East Bowling Green, Ohio 43403 Office Phone: (419) 372-7077 Office Fax: (419) 372-6015

Website

www.bgsufalcons.com



Jason Knavel

Assistant A.D. for Athletic Communications M. Basketball, Volleyball, Swimming Office: (419) 372-7075

Office: (419) 372-7075 Cell: (814) 464-5009 Email: jknavel@bgsu.edu



Dave Meyer

Assistant Director Football, M/W Golf, Track, Gymnastics, M/W Cross Country

Office: (419) 372-7077 Cell: (419) 265-0284 Email: meyerd@bgsu.edu



Mike Cihon

Assistant Director W. Basketball, W. Soccer, M. Soccer, Tennis Office: (419) 372-0474

Cell: (419) 308-0691 Email: mjcihon@bgsu.edu



Ryan Gasser

Graduate Assistant Hockey, Baseball Office: (419) 372-7105 Cell: (330) 360-9809

Email: rgasser@bgsu.edu

www.bgsufalcons.com



2009 MEDIA GUIDE • RADIO INFORMATION



Falcon Sports Radio Network

WFRO 99.1 FM begins its first year as the flagship station for Bowling Green athletics beginning in the 2009-10 season.

Todd Walker (left) begins his seventh season as the "Voice of the Falcons" while John Gibson (right) returns to the radio booth after serving as the analyst for Falcon football for three seasons (2003-05).

"The Falcon Sports Network has found a tremendous home in BAS Broadcasting and WFRO," Cal Bowers, general manager for Falcon Sports Properties, a property of Learfield Sports and the multimedia rights holder for BGSU Athletics, said. "We look forward to growing our sports network through them as well as aggressively adding affiliates in and around the state of Ohio."

Under the terms of the five-year agreement, WFRO Eagle 99 will carry all football and men's basketball games, as well as the live Falcons Nest Coaches Show, which

airs on Monday nights from Fricker's in Bowling Green. Additionally, all radio broadcasts are available on the web at the official home of Bowling Green athletics, www.bgsufalcons.com.

"This is exciting news for Falcon fans and radio listeners," Jim Lorenzen and Tom Klein, owners of BAS Broadcasting, said. "We are delighted to continue this relationship with BGSU. It is positive in all aspects for all parties involved, including the many loyal listeners and supporters of Eagle 99."

In addition to Bowling Green State University, Learfield Sports manages multimedia rights for more than 50 collegiate institutions and associations and titles the Learfield Sports Directors' Cup. The company also manages marketing partnerships for the Black Coaches & Administrators (BCA) and provides exclusive sports programming to more than 1,000 radio stations throughout the country. For additional corporate information and a complete collegiate portfolio, visit www.learfieldsports.com.

2009-10 BGSU RADIO NETWORK AFFILIATES

WFRO (99.1 FM) * - Fremont WCWA (1230 AM) - Toledo WIMA (1150 AM) - Lima WONW (1230 AM) - Defiance WCSM (96.7 FM) - Celina WCSM (1350 AM) - Celina WHKW (1120 AM) - Cleveland WHK (1420 AM) - Cleveland WTPG (1230 AM) - Columbus

* Flagship



The ESPN Gameday crew of Chris Fowler, Lee Corso and Kirk Herbstreit visited "the Doyt" on October 25, 2003 when No. 23 BGSU took on No. 12 N. Illinois.



Falcons On National TV

BGSU will make at least four national television appearances during the 2009 season and will have made 27 such appearances since the 2003 season.



2009 MEDIA GUIDE • MEDIA INFORMATION

OPPONENT MEDIA RELATIONS INFORMATION

TROY

Football Contact: Ricky Hazel Office Phone: 334-670-3832 Cell Phone: 334-670-5665 SID Fax: 334-670-5665 Press Box Phone: 334-670-3229 E-mail: jehazel@troy.edu Web Site: www.troytrojans.com

MISSOURI

Football Contact: Chad Moller Office Phone: 573-882-0712 Cell Phone: 573-268-3110 SID Fax: 573-882-4740 Press Box Phone: 573-882-7311 E-mail: mollerc@missouri.edu Web Site: www.mutigers.com

MARSHALL

Football Contact: Randy Burnside Office Phone: 304-696-4660 Cell Phone: TBA SID Fax: 304-696-2325 Press Box Phone: TBA E-mail: burnsid2@marshall.edu Web Site: www.theherdzone.com

BOISE STATE

Football Contact: Max Corbet Office Phone: 208-426-1515 Cell Phone: 208-859-6952 SID Fax: 208-426-1778 Press Box Phone: 208-426-1408 E-mail: mcorbet@boisestate.edu Web Site: www.broncosports.com

оню

Football Contact: Jason Corriher Office Phone: 740-593-1298 Home Phone: TBA SID Fax: 740-597-1838 Press Box Phone: 740-593-0500 E-mail: corriher@ohio.edu Web Site: www.ohiobobcats.com

KENT STATE

Football Contact: Alan Ashby Office Phone: 330-672-2110 Cell Phone: 330-212-0994 SID Fax: 330-672-2112 Press Box Phone: 330-672-2036 E-mail: aashby2@kent.edu Web Site: www.kentstatesports.com

BALL STATE

Football Contact: Joe Hernandez Office Phone: 765-285-8242 Cell Phone: 765-730-4614 SID Fax: 765-285-8929 Press Box Phone: TBA E-mail: jhernand@bsu.edu Web Site: www.ballstatesports.com

CENTRAL MICHIGAN

Football Contact: Scott Rex Office Phone: 989-774-7323 Cell Phone: 989-621-9450 SID Fax: 989-774-7324 Press Box Phone: TBA E-mail: scott.rex@cmich.edu Web Site: www.cmuchippewas.com

BUFFALO

Football Contact: Jon Fuller Office Phone: 716-645-6762 Cell Phone: 716-359-2728 SID Fax: 716-645-6840 Press Box Phone: 716-645-6837 E-mail: jfuller3@buffaloedu Web Site: www.buffalobulls.com

MIAMI

Football Contact: Mike Pearson Office Phone: 513-529-6729 Home Phone: TBA SID Fax: 513-529-6729 Press Box Phone: 513-529-7261 E-mail: pearsomg@muohio.edu Web Site: www.muredhawks.com

AKRON

Football Contact: Mike Cawood Office Phone: 330-972-6292 Cell Phone: 330-671-4145 SID Fax: 330-374-8844 Press Box Phone: 330-798-1278 E-mail: cawood@uakron.edu Web Site: gozips.com

TOLEDO

Football Contact: Paul Helgren Office Phone: 419-530-4918 Home Phone: 419-536-7620 SID Fax: 419-530-4930 Press Box Phone: 419-530-3732 E-mail: paul.helgren@utoledo.edu Web Site: www.utrockets.com

KEY BGSU MEDIA OUTLETS

NEWSPAPERS

Jack Carle, Sports Editor THE SENTINEL-TRIBUNE P.O. Box 88 Bowling Green, OH 43402 (419) 352-4611; 354-0314 (Fax) sports@sentinel-tribune.com

Zach Silka, Beat Writer TOLEDO BLADE 541 Superior Street Toledo, OH 43660 (419) 245-6114; 724-6116 (Fax) zsilka@theblade.com

Andrew Harner THE BG NEWS 210 West Hall, BGSU Bowling Green, OH 43403 (419) 372-2601; 372-6967 (Fax)

RADIO

BGSU RADIO NETWORK Todd Walker - Play-by-Play toddwalker@clearchannel.com Clear Channel Lima 667 Market Street Lima, OH 45801 (419) 223-2060

Jason Aldrich, Studio Host WTTF RADIO (1600 AM) 112 S. Washington Street Tiffin, OH 44883 (419) 447-9883 jasonaldrich@clearchannel.com

Dave Horger WBGU RADIO (88.1 FM) 28 Rosewood Court Bowling Green, OH 43402 (419) 354-0269; 353-7290 (Fax) cdhorger@wenet.org

Pat Dougherty, Sports Director WBGU RADIO (88.1 FM) 120 West Hall, BGSU Bowling Green, OH 43403 (419) 372-2354; 372-0202 (Fax) bgrso@hotmail.com

Norm Wamer, Sports Director WLQR RADIO (1470 AM) 3225 Arlington Avenue Toledo, OH 43614 (419) 725-5700; 385-2902 (Fax) norm.wamer@cumulus.com

TELEVISION

Eric Haubert, Sports Director WNWO-TV, CHANNEL 24 (NBC) 300 S. Byrne Road Toledo, OH 43615 (419) 535-0664; 535-8936 (Fax) ehaubert@raycommedia.com

Rob Powers, Sports Director WTVG-TV, CHANNEL 13 (ABC) 4247 Dorr Street Toledo, OH 43607 (419) 534-3865; 534-3898 (Fax) rob.powers@abc.com

Dan Cummins, Sports Director WTOL-TV, CHANNEL 11 (CBS) P.O. Box 715 Toledo, OH 43601 (419) 248-1197; 244-7104 (Fax) dcummins@wtol.com

Howard Chen FOX TOLEDO, CHANNEL 36 (FOX) Four SeaGate Toledo, OH 43604 (419) 244-3600; 725-1636 (Fax) hchen@foxtoledonews.com

Vince Koza, Sports Director WLIO-TV, CHANNEL 35 (NBC) 1424 Rice Avenue Lima, OH 45802 (419) 228-8835 koza@wlio.com

Sports Director BG-24 NEWS West Hall 003 Bowling Green, OH 43402 (419) 372-2997 bg24sports@hotmail.com

WIRE SERVICE

Rusty Miller, Sports Editor ASSOCIATED PRESS 1103 Schrock Rd., Suite 300 Columbus, OH 43229 (800) 762-4841; 885-3248 (Fax) rmiller@ap.org

IMPORTANT PHONE NUMBERS AREA CODE (419)

DAVE MEYER, ASSISTANT DIRECTOR


Office: 372-7077 • Cell: 265-0284 • FAX: 372-6015

VISITING RADIO LINES

Pots: 372-9889, 372-0364 • ISDN: 728-2479, 728-2480

PERRY STADIUM

Press Box: 372-2069 • Ticket Office: (877) BGSUTICKET



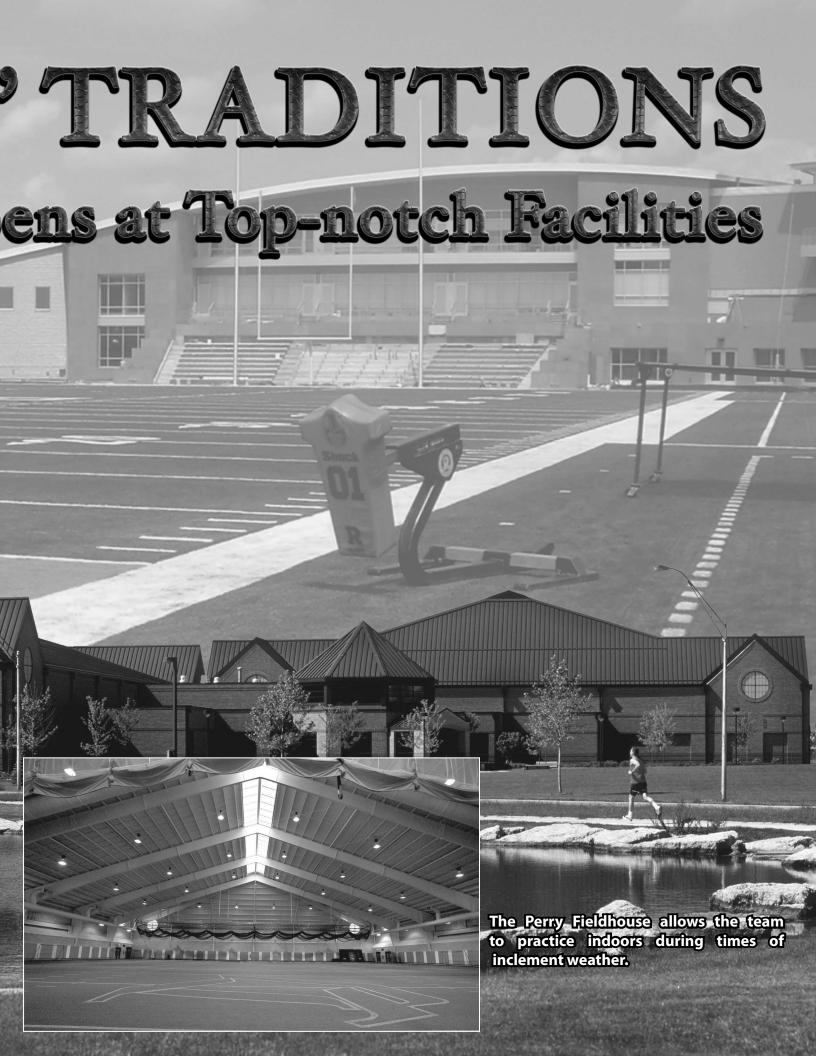
ONG: This is BGSU Football



BUILDING Falcon Training Happ









Day at Doyt Perry Stadium





ERA. FAILCONS. U Football in the Spotlight





ESPN The Magazine ran a four page spread on former Falcon Omar Jacobs prior to the 2005 season.








BOWILLING SUPPOSESEASON-Respectionee





Dec. 14, 1991 - California Raisin Bowl








Numerous Falcons have ma

SUPER BOWL FALCONS













Super Bowl Champion Falsons (Clockwise from top) Mike Obrovas (Cindinatil 1821), Tom Moriarty (Pittsburgh 180), Charlie Williams (Dallas 193), Doug & Smith (Los Angeles 180), and Phil Villapiano (Oakland 1777), Villapiano and Smith were also selected to multiple pro-bowls making the trip a respective four and six times.



KHARY CAMPBELL
Dallas, 02 (padiesqual)
New York Jess, 02
Washington, 04-pres.



CHARLES SHARON
Jacksonville, 06=08




SHAUN SUISHAM
Pittsburgh, 05
Dallas, 05-06
Washington, 06-pres.



STIEVE SANDERS Celeveland, 06-08 (practicesquad)

de the leap from playing on Saturdays to Sundays




OMAR JACOBS 5th Rd. - 06 Draft Pittsburgh, 06



KORY LICHTENSTEIGER
4th Rd = 08 Draft
Denver, 08 Press





PJ POPE Chicago, 06 Green Bay, 07 Chicago, 07 Denver, 08

FAICONS



BGSU

The Sebo Athletic Center houses the 9,300 square foot weight room where all 18 of the Falcons' varsity sports train to enhance their athletic ability. Through the hundreds of tools, machines, and other resources that the weight room provides, the BGSU Strength and Conditioning program is able to design and implement safe, progressive and comprehensive programs for each and every student-athlete.

Over 50 state-of-the-art machines allow an extensive variety of equipment to choose from; which includes machines designed by Pendulum ©, PowerLift ©, Hammer© and Nautlius © strength training equipment.


Six fully functional PowerLift © Power Racks, numerous free weight tools, multiple variations of grip training equipment, and several bodyweight training tools give student-athletes an opportunity to work with various modes of strength training.













2009 OUTLOOK • Q & A WITH DAVE CLAWSON

For the past eight years BGSU fans have been watching the spread offense, how will the Dave Clawson offense look?

"Because Bowling Green has been a spread offense for some many years, the talent that is here is best suited to run the spread. There will be a lot of spread concepts that we will run and over time we would like to introduce more of a full-back and a tight end, but not necessarily together. Right now the best personnel on hand is best suited to run the spread."

Has Tyler Sheehan cemented himself as the No. 1 quarterback and what does he do that impresses you most?


"Tyler is clearly the No. 1 quarterback. I think the biggest competition is who is No. 2. We are hoping that Tyler stays healthy and has a great senior year. One of the real priorities in camp is to get him to play at the highest level, but also to make sure we build depth at the position. Tyler has played a lot of football. He doesn't get rattled or thrown off easily. He is a pretty steady hand, has good arm strength and is accurate."

You seem to have a solid 1-2 punch at running back, but is depth a concern at all?

"Out of the spring Willie Geter and Chris Bullock are the top two backs. That is a position that Steven Dunlap, Zach Akenberger or any one of the freshmen can come in and get playing time. I think this is another position where our top guys are set, but after Willie [Geter] and Chris [Bullock], who is going to step up and become a factor at that position."

Since arriving at BGSU you have talked about installing more tight end looks. Have you been satisfied with the progress that position has made?

"Jimmy Scheidler is clearly the No. 1 tight end. That is a theme that is going to run through our football team. There was not a ton of competition in the spring. There were clearly guys at No. 1 on the depth chart,



Senior Tight End Jimmy Scheidler


but the real battle is who can press those guys to play at a higher level and how do we develop depth at each position including the tight end. Whether it is Nick Rieke, DeMark Jenkins or if a freshman comes in and impacts the position, that is what is going to be interesting to see."

Depth seems to be a concern at a lot of positions. Is it a major concern of yours heading into 2009?

"Yes, very concerned. We are a senior heavy team and there is not a lot of numbers or depth in the three classes that follow that. We are going to have some very interesting competition between some upperclassmen and freshmen to develop depth and hopefully fight for playing time."

Despite losing three impact players from 2008, do you feel the wide receiver position is one of your deepest?

"I feel that at that position we have more depth than anywhere else. To begin with, you have four seniors. Freddie



Freddie Barnes is one of four senior wide receivers Dave Clawson will have in his arsenal in 2009.

Barnes, Tyrone Calvin Pronty, Wiley and Chris Wright are all guys that have played. have some younger guys coming along as well in Adrian Hodges and Ray Hutson. There are a number of guys there that are capable of helping us to play winning football."

On the offensive line three of the five positions seem to be settled, but how do

you go about replacing the right side of your offensive line?

"We sure do feel great about Brady Minturn, Shane Steffy and Ben Bojicic and what they have done, but the true competition is on the right side. We have a number of guys battling there, but we need some guys to step up."



2009 OUTLOOK • Q & A WITH DAVE CLAWSON

On the defensive side of the ball how do you envision the defense breaking down? Are you going to play mostly a base defense or will you be more of a blitzing defense?

"Any good defense has the ability to do both. You have to be able to play your base defense effectively, you have to be able to match up with all formations and personnel groups and you have to make sure players know what they are doing and being technically sound. Other times you have to be able to mix it up and keep an offense off balance. Good defenses are good at both and we are going to work hard to make sure that is what we do."

After losing all four defensive starters from 2008, is the front four your biggest concern on the defensive side of the ball?

"We have a lot of younger guys there, not a lot of experience. Hopefully with the freshman class we can develop


some depth there. That certainly concern but we had some guys that had real solid springs and guys that have a tremendous amount of upside. That will be a fun group to dewatch velop as the year goes along."



Sophomore Defensive Lineman 'Andrew Johnson

Despite losing two starting linebackers it has to be a nice feeling to have two seniors returning in Cody Basler and Jerett Sanderson.

"It is a little bit of a broken record but I think the top guys there, Jerett Sanderson, Cody Basler, James Schneider and Champ Fells will be fine, but where does the depth come from. That is where a few guys that have been in the program for a year or two are going to have some opportunities as well



Senior Defensive Back Roger Williams

as the freshmen are going to have an opportunity to impact the position."

The defensive backfield lost two starting cornerbacks, but return two starters at the safety position. How are those positions breaking down?

"I feel really good about the safeties. Jahmal [Brown] and

P.J. [Mahone] have a chance to be two of the top safeties in the league. At the corner positions, Roger Williams did a really nice job of securing one of the corner positions with a nice spring and the other position is wide open. There are a number of guys that can compete for playing time there. Adrien Spencer, Marquese Quiles, Robert Lorenzi or a freshman can come in and help us."

How is the battle for the kicking position progressing?

"It is going to be a battle in camp. Nick Iovinelli will certainly come in as the punter and Jerry Phillips and Matt Oczypok will compete for the kicking job."



2009 OUTLOOK • POSITION BREAKDOWN

CLAWSON Era Begins; Falcons Open 2009 With New Direction

On Dec. 12, 2008 Dave Clawson was named the 17th head coach in Bowling Green State University history. In his brief time at BGSU he hired seven new coaches and signed 22 players to National Letters of Intent, leading up to his first spring practice (Mar. 27) and Spring Game (Apr. 25). The Clawson Era began back in December, but the first true test will begin when the Falcons host Troy on Sept. 3 to open the 2009 season.

Offensively the Falcons return seven starters from a team that finished sixth in the MAC, averaging 27.7 points per game. Senior Tyler Sheehan returns for his third year as the Falcons' starting quarterback. Sheehan, who was named to the third-team All-MAC as a sophomore in 2007, threw for 2,610 yards and 20 touchdowns in 2008. The Falcons also return three starting offensive linemen (Brady Minturn, Shane Steffy and Ben Bojicic), pass catchers Freddie Barnes and Jimmy Scheidler and senior tailback Chris Bullock.


On the defensive side of the ball the Falcons said goodbye to eight starters, including four defensive linemen and two linebackers and defensive backs. The lone front seven returning member is linebacker Jerett Sanderson. In the secondary P.J. Mahone and Jahmal Brown return for their fourth years with the Orange and Brown.

Scouting the Falcons

Quarterbacks

Lettermen Returning: 2, Lettermen Lost: 0 Starters Returning: 1, Starters Lost: 0

Under center the Falcons will return Tyler Sheehan, who has started 25 games the past two seasons. Last year the Cincinnati, Ohio, native threw for 2,610 yards and 20 scores, while chipping in with 237 yards on the ground and a team-high seven rushing scores. He completed 66.8 percent of his passes on the year, the second-highest completion percentage in school history, and was named MAC East Offensive Player of the Week twice in his junior campaign.



Quarterback Tyler Sheehan

TID	-
TD	Long
20	48
	20


Running Backs Lettermen Returning: 4, Lettermen Lost: 1 Starters Returning: 1, Starters Lost: 0

The running back position is loaded with talent, returning three of their top four rushers from a year ago, but gone is Anthony Turner, who led the Falcons with 400 yards on the ground in 2008. Returning will be Chris Bullock, Willie Geter and Jason Rice, all of which had breakout games throughout the year in 2008.

Bullock finished second on the team with 384 yards on the ground, but his biggest impact came in the season-opening win at Pittsburgh, when he had 94 combined yards, helping the Falcons to a 27-17 win over the No. 25 Panthers.

Geter made just one start all season, but had 160 yards on 12 carries in a win at Toledo, including a 70-yard score. He averaged 6.7 yards a carry,

his second consecutive year averaging over six yards per carry (avg. 6.1 as a freshman). He finished the year with 301 yards on the ground and one touchdown.



Running Back Chris Bullock



2009 OUTLOOK • POSITION BREAKDOWN

Rice, who began his Falcon career as a walk-on, was thrust into the action versus Kent State last year after several Falcon tailbacks were on the shelf. Rice ended the contest with 91 yards on eight carries and one touchdown. The running back added a 42-yard completion in that same contest, the first of his career.


2009 Returning RB Stats							
Name	GP	Att	Yds.	Avg.	TD	Long	
Bullock	12	92	384	4.2	2	36	
Geter	8	45	301	6.7	1	70	
Rice	10	16	107	6.7	1	33	

Wide Receivers/Tight Ends Lettermen Returning: 8, Lettermen Lost: 4 Starters Returning: 3, Starters Lost: 2

While the Falcons did say goodbye to Corey Partridge (182 career rec., 1,990 yds.) and Marques Parks (61 career rec., 752 yds.), they return a handful of pass catchers for Sheehan to throw to. Freddie Barnes, who suffered several injuries in 2008, still managed to finish second on the team with 40 receptions for 355 yards. Barnes led the team in receptions in 2007 with 82, the third-best mark in school history. Tyrone Pronty (29

rec., 197 yds) and Chris Wright (22 rec., 249 yds.) played a major role in the Falcon rotation last season and will be joined by Adrian Hodges and Ray Hutson in 2009.

Tight end Jimmy Scheidler came onto the scene out of nowhere last season, opening the season with three catches, including two touchdowns, in the Falcons' win at No. 25 Pittsburgh. He finished the year with 17 receptions for 150 yards and a team-high seven touchdown grabs.



Tight End Jimmy Scheidler

2009 Returning WR/TE Stats								
Name	GP	Rec.	Yards	Avg.	TD	Long		
Barnes	9	40	355	8.9	0	22		
Pronty	12	29	197	6.8	1	32		
Wright	12	22	249	11.3	1	42		
Scheidler	12	17	150	8.8	7	22		
Hodges	9	5	61	12.2	1	46		
Hutson	10	4	16	4.0	0	6		

Offensive Line

Lettermen Returning: 5, Lettermen Lost: 3 Starters Returning: 3, Starters Lost: 2

Bowling Green will return three starters from last year's squad on the offensive line. Returning will be Brady Minturn (13 career starts), Ben Bojicic (12 career starts) and Shane Steffy (24 career starts). The Falcons will have to find a way to replace the right side of their line after Brandon Curtis and Jeff Fink ended their careers in 2008. Scott Lewis, Scott Albert and Tyler Donahue all played in 2008, while the Falcons red-shirted five members of the offensive line in 2008.



Offensive Linemen Shane Steffy (#75) and Brady Minturn (#70)


Defensive Line

Lettermen Returning: 6, Lettermen Lost: 5 Starters Returning: 0, Starters Lost: 4

While the Falcons did lose all four starting defensive linemen heading into 2009, the Falcons will return several guys that saw significant ac-

tion in 2008. Angelo Magnone (27 tackles, 1.0 sacks), Kevin Alvarado (16 tackles), Andrew Johnson (15 tackles, 3.0 sacks) and Nick Torresso (9 tackles) all saw significant time in the trenches last year.

The Falcons also signed six defensive linemen to National Letters of Intent in February to help provide depth for the Orange and Brown.



Defensive End Angelo Magnone



2009 OUTLOOK • POSITION BREAKDOWN

2009 Returning DL Stats								
Name	GP	Solo	Ast.	Total	TFL-Yds	Sacks		
Magnone	12	12	15	27	2.0-12	1.0		
Alvarado	11	7	9	16	2.5-8	0.0		
Johnson	11	5	10	15	4.0-20	3.0		
Torresso	12	3	6	9	0.0	0.0		


Linebackers

Lettermen Returning: 5, Lettermen Lost: 3 Starters Returning: 1, Starters Lost: 2

Senior Jerett Sanderson will be the lone starter returning to the linebacker group for 2009. Sanderson finished sixth on the team with 68 tackles. He chipped in with two interceptions and eight pass breakups, as he finished his first year as a linebacker (served as a safety his first two seasons with the Falcons).

Sanderson will be joined by a handful of guys, most notably Cody Basler. Basler filled in at middle linebacker for two games last season, one coming versus Wyoming in which he had six tackles, an interception and a fumble recovery, earning MAC East Defensive Player of the Week honors. He finished the year with 42 tackles.

Other Falcons expected to compete for playing time include Eugene Fells, James Schneider and Aaron Davis.



Linebacker Jerett Sanderson


2009 Returning LB Stats								
Name	GP	Solo	Ast.	Total	TFL-Yds	Sacks		
Sanderson	12	41	27	68	1.5-2	0.0		
Basler	12	14	28	42	2.0-4	0.5		
Fells	10	3	5	8	1.0-2	0.0		
Schneider	4	2	4	6	0.5-1	0.0		

Defensive Backs

Lettermen Returning: 6, Lettermen Lost: 2 Starters Returning: 2, Starters Lost: 2

The Falcons will return half of a starting secondary that was one of the tops in the league in 2008. Gone are cornerbacks Kenny Lewis and Antonio Smith, but returning are both starting safeties in Jahmal Brown and P.J. Mahone. Mahone led the team with 95 tackles and was second on the team with three interceptions. He started all 12 games, finishing with double-figure tackles on four different occasions. Brown was third on the team with 83 tackles. He added 3.5 tackles for loss and seven pass break-ups.

Who will be joining Mahone and Brown will be the major question. Roger Williams is the lone cornerback that saw any action in 2008. Keith Morgan and Adrien Spencer, both highly recruited out of high school, saw limited action on specials teams, but no game action in the secondary.



Defensive Back Jahmal Brown

2009 Returning DB Stats								
Name	GP	Solo	Ast.	Total	TFL-Yds	PBU	J Int.	
Mahone	12	53	42	95	0.0	7	3	
Brown	12	47	36	83	3.5-5	3	0	
Morgan	8	7	5	12	0.0	0	0	
Williams	11	8	3	11	1.0-1	0	0	
Marshall	12	0	4	4	0.0	0	0	
Spencer	3	2	2	4	0.0	0	0	


Special Teams

Lettermen Returning: 3, Lettermen Lost: 1

Starters Returning: 1, Starters Lost: 1

Nick Iovinelli returns for his third year as the team's punter after being named to the third-team All-MAC last season. The senior averaged 40.4 yards a punt, including 12 punts inside the opponent's 20-yard line, and had another seven punts go for 50-plus yards. Iovinelli even recorded the third longest punt in school history at Pittsburgh when he boomed a 79-yarder to the Panther's 2-yard line.

Freshman kicker Jerry Phillips is expected to handle field goals and extra points in 2009, while Neal Dahlman and Craig Rutherford will continue to serve as the team's long snappers.



Punter Nick Iovinelli

2008 Returning Special Team Stats

Iovinelli 47 Punts, 1,900 Yds, 40.4 avg., 12 I-20, 7 50+



2009 OUTLOOK • ALPHABETICAL ROSTER

No.	Name	Pos.	Ht.	Wgt.	Yr.	Hometown/High School
34	Zach Akenberger	RB	5-8	195	R-SO	Bowling Green, Ohio/Bowling Green
64	Scott Albert	OL	6-7	297	5-SR	Kenton, Ohio/Hardin Northern
92	Kevin Alvarado	DL	6-2	274	R-SO	East Chicago, Ind./Portage
7	Freddie Barnes	WR	6-0	206	5-SR	Chicago Hts., Ill./Homewood
45	Cody Basler	LB	6-3	231	5-SR	Auburn, Mich./Bay City Western
87	Alex Bayer	TE	6-4	228	FR	Pickerington, Ohio/Pickkerington North
61	Ben Bojicic	OL	6-5	294	R-SO	Farmington Hills, Mich./Harrison
84	Derek Brighton	WR	6-0	184	R-JR	Allen Park, Mich./Allen Park
24	Jahmal Brown	DB	5-10	200	SR	Cleveland, Ohio/Benedictine
65	Kyle Bryant	OL	6-6	271	FR	Detroit, Mich./Southeastern
33	Chris Bullock	RB	5-11	218	5-SR	Destrehan, La./Destrehan
62	Preston Burrell	OL	6-5	302	R-SO	Holland, Mich./East Grand Rapids
58	Jairus Campbell	DE	6-5	278	FR	Pickerington, Ohio/Pickerington North
80	Austin Collier	WR	6-1	201	FR	Sterling, Mich./Standish-Sterling Central
35	Ryan Crow	LB	6-1	213	R-SO	Findlay, Ohio/Arcadia
57	Neal Dahlman	LS	6-1	237	JR	New Lenox, Ill./Providence Athletic
25	Jonathan Davis	DB	5-11	182	R-FR	Ravenna, Ohio/Ravenna
38	Aunre' Davis	DB	5-10	171	FR	Warren, Ohio/Warren G. Harding
56	Tyler Donahue	OL	6-6	300	R-JR	Naperville, Ill./Central
28	Steve Dunlap	RB	5-8	177	R-FR	Dolton, Ill./Hales Franciscan
50	Winston Etheridge	DL	6-2	260	R-FR	Cleveland, Ohio/Glenville
90	Dylan Farrington	DE	6-5	216	FR	Adrian, Mich./Adrian
42	Eugene Fells	LB	6-1	228	R-JR	Palatka, Fla./Palatka
27	Giovanni Fillari	DB	5-11	197	5-SR	San Francisco, Calif./Archbishop Riordan
67	James Garnett	OL	6-1	306	FR	Cleveland, Ohio/Glenville
37	Erique Geiger	RB	5-9	203	FR	Huber Heights, Ohio/Wayne
79	Tim German	OL	6-5	300	R-FR	Newark, Ohio/Licking Valley
40	Vince German	FB	6-2	243	FR	Newark, Ohio/Licking Valley
1	Willie Geter	RB	5-7	175	JR	Miami, Fla./Monsignor
96	Ronnie Goble	DE	6-3	226	FR	Plymouth, Mich./Plymouth
9	Adrian Hodges	WR	5-11	191	R-SO	Jacksonville, Fla./First Coast
82	Jordan Hopgood	WR	6-0	195	FR	Cincinnati, Ohio/Princeton
16	Tony Hunter	QB	6-1	210	5-SR	Coshocton, Ohio/River View
2	Ray Hutson	WR	6-2	198	R-SO	Detroit, Mich./Detroit Urban Lutheran
26	Nick Iovinelli	P	6-0	185	5-SR	Berwyn, Ill./Lisle/Harper
43	Brandon Jackson	DL	6-2	240	SR	Collierville, Tenn./Briarchrist Christian
81	DeMark Jenkins	TE	6-3	221	R-FR	Gary, Ind./West Side
98	Andrew Johnson	DL	6-3	267	R-SO	Detroit, Mich./Southeastern
91	Chris Jones	DT	6-2	274	FR	Brownsburg, Ind./Brownsburg
80	Justus Jones	WR	6-2	198	R-SO	Chino Hills, Calif./Ontario Christian
83	Sean Joplin	WR	6-2	175	FR	Sylvania, Ohio/Southview
54	Eric Jordan	LB	6-0	205	FR	Sandusky, Ohio/Sandusky
19	Kamar Jorden	WR	6-3	189	JR	Philadelphia, Pa./Peen Wood/Hudson Valley CC
51	Anthony Lawson	LB	6-0	241	FR	Columbus, Ohio/Licking Heights
68	Scott Lewis	OL	6-2	294	R-SO	Sylvania, Ohio/Sylvania Northview
23	Robert Lorenzi	DB	5-8	168	R-JR	Concord, Calif./Clayton Valley/Laney
5	P.J. Mahone	DB	5-11	200	SR	Elyria, Ohio/Elyria
55	Angelo Magnone	DE	6-3	252	R-JR	Steubenville, Ohio/Steubenville
10	Calvin Marshall	DB	5-11	205	R-JR	Miramar, Fla./Dillard



2009 OUTLOOK • ALPHABETICAL ROSTER

No.	Name	Pos.	Ht.	Wgt.	Yr.	Hometown/High School
30	Mark Mays	RB	5-10	170	FR	Clayton, Ohio/Northmont
60	Casey McHugh	OL	6-5	287	R-JR	San Francisco, Calif./Archbishop Riordan
70	Brady Minturn	OL	6-4	293	5-SR	Loveland, Ohio/Loveland
41	Tim Moore	DB	5-11	185	FR	Mentor, Ohio/Mentor
32	Keith Morgan	DB	6-0	206	SO	Bellefontaine, Ohio/Bellefontaine
39	Matt Norsic	K	6-0	202	5-SR	Parma, Ohio/Valley Forge
93	Ted Ouellet	DE	6-3	240	FR	Sherborn, Mass./Dover-Sherborn
87	Matt Oczypok	K	5-11	168	FR	Pittsburgh, Pa./Pittsburgh Central Catholic
14	Kellen Pagel	QB	6-3	201	FR	Strongsville, Ohio/Strongsville
85	Chris Paliska	TE	6-1	217	FR	Santa Ana, Calif./Mater Dei
14	Aaron Pankratz	QB	6-6	221	R-FR	Sagamore Hills, Ohio/Nordonia
32	Jerell Parks	CB	5-9	178	R-SO	Chicago, Ill./King College Prep
36	Lewis Parks	FB	6-1	234	R-JR	Fayetteville, Ga./Starr's Mill
20	John Pettigrew	RB	5-10	183	FR	Cuyahoga Falls, Ohio/Cuyahoga Valley Christian Academy
48	Jerry Phillips	K	6-1	206	R-FR	Green Springs, Ohio/Clyde
8	Tyrone Pronty	WR	6-0	189	SR	Maple Heights, Ohio/Maple Heights
17	Marquese Quiles	DB	6-0	170	R-FR	Sugar Hill, Ga./North Gwinnett
66	Ricky Retzinger	OL	6-3	290	FR	Lake Bluff, Ill./Lake Forest
22	Jason Rice	RB	5-11	195	R-SO	Dublin, Ohio/Dublin Scioto
44	Nick Rieke	TE	6-4	257	R-JR	Crystal Lake, Ill./Crystal Lake South
15	Lane Robilotto	CB	6-1	187	R-FR	Painesville, Ohio/Riverside
71	Chip Robinson	OL	6-6	327	R-FR	Middletown, Ohio/Middletown
59	Jordon Roussos	DE	6-4	255	FR	Pittsburgh, Pa./Carlynton Junior/Senior
46	Craig Rutherford	LS	6-0	215	SR	Pemberville, Ohio/Eastwood
4	Jerett Sanderson	LB	6-0	203	SR	Long Branch, N.J./ Fork Union
89	Jimmy Scheidler	TE	6-4	255	5-SR	Indianapolis, Ind./Bishop Chatard
3	Chris Scheidt	WR	5-11	188	R-SO	Harrison, Ohio/Harrison
11	Matt Schilz	QB	6-2	184	FR	Arcadia, Calif./Maranatha
52	James Schneider	LB	6-0	228	SR	Topeka, Kan./Hayden/Butler CC
13	Tyler Sheehan	QB	6-4	223	SR	Cincinnati, Ohio/LaSalle
97	Darius Smith	DL	6-3	230	R-JR	Euclid, Ohio/Euclid
21	Adrien Spencer	DB	6-0	185	SO	Fort Wayne, Ind./Bishop Luers
49	Stephen Stein	K	6-0	180	R-FR	Blue Ash, Ohio/Sycamore
75	Shane Steffy	OL	6-3	289	5-SR	Oakmont, Pa./Riverview
69	Marc Stevens	OL	6-5	295	R-FR	Mansfield, Ohio/Lexington
51	Paul Swan	LB	6-1	207	FR	Nashotah, Wisc./Oconomowoc
18	Bart Tanski	QB	6-1	201	R-FR	Concord, Ohio/Mentor
94	Carlos Tipton	DE	6-3	237	R-JR	Cincinnati, Ohio/Winton Woods
53	Alex Thomas	LB	6-2	225	FR	Stow, Ohio/Stow-Monroe Falls
76	Jake Thompson	DL	6-0	235	FR	Milford, Mich./Milford
72	Nick Torresso	DL	6-2	283	JR	Chicago, Ill./Schaumburg
28	Cameron Truss	DB	5-11	186	FR	Warren, Ohio/LaBruce
88	Nick Tuminello	DE	6-4	240	R-FR	Boardman, Ohio/Boardman
58	Mickey Wagner	DT	6-2	241	R-SO	Cleveland, Ohio/Valley Forge
77	Blaec Walker	OL	6-5	300	R-FR	Middletown, Ohio/Middletown
6	Calvin Wiley	WR	5-11	201	5-SR	Detroit, Mich./Notre Dame
31	Roger Williams	DB	5-10	196	SR	Lake City, Ga./Booker T. Washington
48	Aaron Wright	FB	5-9	204	FR	Elmore, Ohio/Woodmore
12	Chris Wright	WR	5-10	187	5-SR	Middletown, Ohio/Middletown
47	Dwayne Woods Jr.	LB	6-1	217	FR	Cincinnati, Ohio/Princeton
• /	=,		~ <u>*</u>			Section of the section

-27-



2009 OUTLOOK • NUMERICAL ROSTER

No.	Name	Pos.	Ht.	Wgt.	Yr.	Hometown/High School
1	Willie Geter	RB	5-7	175	JR	Miami, Fla./Monsignor
2	Ray Hutson	WR	6-2	198	R-SO	Detroit, Mich./Detroit Urban Lutheran
3	Chris Scheidt	WR	5-11	188	R-SO	Harrison, Ohio/Harrison
4	Jerett Sanderson	LB	6-0	203	SR	Long Branch, N.J./ Fork Union
5	P.J. Mahone	DB	5-11	200	SR	Elyria, Ohio/Elyria
6	Calvin Wiley	WR	5-11	201	5-SR	Detroit, Mich./Notre Dame
7	Freddie Barnes	WR	6-0	206	5-SR	Chicago Hts., Ill./Homewood
8	Tyrone Pronty	WR	6-0	189	SR	Maple Heights, Ohio/Maple Heights
9	Adrian Hodges	WR	5-11	191	R-SO	Jacksonville, Fla./First Coast
10	Calvin Marshall	DB	5-11	205	R-JR	Miramar, Fla./Dillard
11	Matt Schilz	QB	6-2	184	FR	Arcadia, Calif./Maranatha
12	Chris Wright	WR	5-10	187	5-SR	Middletown, Ohio/Middletown
13	Tyler Sheehan	QB	6-4	223	SR	Cincinnati, Ohio/LaSalle
14	Aaron Pankratz	QB	6-6	221	R-FR	Sagamore Hills, Ohio/Nordonia
14	Kellen Pagel	QB	6-3	201	FR	Strongsville, Ohio/Strongsville
15	Lane Robilotto	СВ	6-1	187	R-FR	Painesville, Ohio/Riverside
16	Tony Hunter	QB	6-1	210	5-SR	Coshocton, Ohio/River View
17	Marquese Quiles	DB	6-0	170	R-FR	Sugar Hill, Ga./North Gwinnett
18	Bart Tanski	QB	6-1	201	R-FR	Concord, Ohio/Mentor
19	Kamar Jorden	WR	6-3	192	JR	Philadelphia, Pa./Penn Wood/Hudson Valley CC
20	John Pettigrew	RB	5-10	183	FR	Cuyahoga Falls, Ohio/Cuyahoga Valley Christian Acad.
21	Adrien Spencer	DB	6-0	185	SO	Fort Wayne, Ind./Bishop Luers
22	Jason Rice	RB	5-11	195	R-SO	Dublin, Ohio/Dublin Scioto
23	Robert Lorenzi	DB	5-8	168	R-JR	Concord, California/Clayton Valley/Laney
24	Jahmal Brown	DB	5-10	200	SR	Cleveland, Ohio/Benedictine
25	Jonathan Davis	DB	5-11	182	R-FR	Ravenna, Ohio/Ravenna
26	Nick Iovinelli	P	6-0	185	5-SR	Berwyn, Ill./Lisle/Harper
27	Giovanni Fillari	DB	5-11	197	5-SR	San Francisco, Calif./Archbishop Riordan
28	Steve Dunlap	RB	5-8	177	R-FR	Dolton, Ill./Hales Franciscan
28	Cameron Truss	DB	5-11	186	FR	Warren, Ohio/LaBruce
30	Mark Mays	RB	5-10	170	FR	Clayton, Ohio/Northmont
31	Roger Williams	DB	5-10	196	SR	Lake City, Ga./Booker T. Washington
32	Keith Morgan	DB	6-0	206	SO	Bellefontaine, Ohio/Bellefontaine
32	Jerell Parks	СВ	5-9	178	R-SO	Chicago, Ill./King College Prep
33	Chris Bullock	RB	5-11	218	5-SR	Destrehan, La./Destrehan
34	Zach Akenberger	RB	5-8	195	R-SO	Bowling Green, Ohio/Bowling Green
35	Ryan Crow	LB	6-1	213	R-SO	Findlay, Ohio/Arcadia
36	Lewis Parks	FB	6-1	234	R-JR	Fayetteville, Ga./Starr's Mill
37	Erique Geiger	RB	5-9	203	FR	Huber Heights, Ohio/Wayne
38	Aunre' Davis	DB	5-10	171	FR	Warren, Ohio/Warren G. Harding
39	Matt Norsic	K	6-0	202	5-SR	Parma, Ohio/Valley Forge
40	Vince German	FB	6-2	243	FR	Newark, Ohio/Licking Valley
41	Tim Moore	DB	5-11	185	FR	Mentor, Ohio/Mentor
42	Eugene Fells	LB	6-1	228	R-JR	Palatka, Fla./Palatka
43	Brandon Jackson	DL	6-2	240	SR	Collierville, Tenn./Briarchrist Christian
44	Nick Rieke	TE	6-4	257	R-JR	Crystal Lake, Ill./Crystal Lake South
45	Cody Basler	LB	6-3	231	5-SR	Auburn, Mich./Bay City Western
46	Craig Rutherford	LS	6-0	215	SR	Pemberville, Ohio/Eastwood
47	Dwayne Woods Jr.	LS LB	6-1	217	FR	Cincinnati, Ohio/Princeton
48	Jerry Phillips	K	6-1	206	R-FR	Green Springs, Ohio/Clyde
70	Jerry 1 mmps	13	0-1	200	IX-1 IX	Orecii opinigo, Onio/ Orac



2009 OUTLOOK • NUMERICAL ROSTER

No	. Name	Pos.	Ht.	Wgt.	Yr.	Hometown/High School
48	Aaron Wright	FB	5-9	204	FR	Elmore, Ohio/Woodmore
49	Stephen Stein	K	6-0	180	R-FR	Blue Ash, Ohio/Sycamore
50	Winston Etheridge	DL	6-2	260	R-FR	Cleveland, Ohio/Glenville
51	Paul Swan	LB	6-1	207	FR	Nashotah, Wisc./Oconomowoc
51	Anthony Lawson	LB	6-0	241	FR	Columbus, Ohio/Licking Heights
52	James Schneider	LB	6-0	228	SR	Topeka, Kan./Hayden/Butler CC
53	Alex Thomas	LB	6-2	225	FR	Stow, Ohio/Stow-Monroe Falls
54	Eric Jordan	LB	6-0	205	FR	Sandusky, Ohio/Sandusky
55	Angelo Magnone	DE	6-3	252	R-JR	Steubenville, Ohio/Steubenville
56	Tyler Donahue	OL	6-6	300	R-JR	Naperville, Ill./Central
57	Neal Dahlman	LS	6-1	237	JR	New Lenox, Ill./Providence Athletic
58	Jairus Campbell	DE	6-5	278	FR	Pickerington, Ohio/Pickerington North
58	Mickey Wagner	DT	6-2	241	R-SO	Cleveland, Ohio/Valley Forge
59	Jordon Roussos	DE	6-4	255	FR	Pittsburgh, Pa./Carlynton Junior/Senior
60	Casey McHugh	OL	6-5	287	R-JR	San Francisco, Calif./Archbishop Riordan
61	Ben Bojicic	OL	6-5	294	R-SO	Farmington Hills, Mich./Harrison
62	Preston Burrell	OL	6-5	302	R-SO	Holland, Mich./East Grand Rapids
64	Scott Albert	OL	6-7	297	5-SR	Kenton, Ohio/Hardin Northern
65	Kyle Bryant	OL	6-6	271	FR	Detroit, Mich./Southeastern
66	Ricky Retzinger	OL	6-3	290	FR	Lake Bluff, Ill./Lake Forest
67	James Garnett	OL	6-1	306	FR	Cleveland, Ohio/Glenville
68	Scott Lewis	OL	6-2	294	R-SO	Sylvania, Ohio/Sylvania Northview
69	Marc Stevens	OL	6-5	295	R-FR	Mansfield, Ohio/Lexington
70	Brady Minturn	OL	6-4	293	5-SR	Loveland, Ohio/Loveland
71	Chip Robinson	OL	6-6	327	R-FR	Middletown, Ohio/Middletown
72	Nick Torresso	DL	6-2	283	JR	Chicago, Ill./Schaumburg
75	Shane Steffy	OL	6-3	289	5-SR	Oakmont, Pa./Riverview
76	Jake Thompson	DL	6-0	235	FR	Milford, Mich./Milford
77	Blaec Walker	OL	6-5	300	R-FR	Middletown, Ohio/Middletown
79	Tim German	OL	6-5	300	R-FR	Newark, Ohio/Licking Valley
80	Austin Collier	WR	6-1	201	FR	Sterling, Mich./Standish-Sterling Central
80	Justus Jones	WR	6-2	198	R-SO	Chino Hills, Calif./Ontario Christian
81	DeMark Jenkins	TE	6-3	221	R-FR	Gary, Ind./West Side
82	Jordan Hopgood	WR	6-0	195	FR	Cincinnati, Ohio/Princeton
83	Sean Joplin	WR	6-2	175	FR	Sylvania, Ohio/Southview
84	Derek Brighton	WR	6-0	184	R-JR	Allen Park, Mich./Allen Park
85	Chris Paliska	TE	6-1	217	FR	Santa Ana, Calif./Mater Dei
87	Matt Oczypok	K	5-11	168	FR	Pittsburgh, Pa./Pittsburgh Central Catholic
87	Alex Bayer	TE	6-4	228	FR	Pickerington, Ohio/Pickkerington North
88	Nick Tuminello	DE	6-4	240	R-FR	Boardman, Ohio/Boardman
89	Jimmy Scheidler	TE	6-4	255	5-SR	Indianapolis, Ind./Bishop Chatard
90	Dylan Farrington	DE	6-5	216	FR	Adrian, Mich./Adrian
91	Chris Jones	DT	6-2	274	FR	Brownsburg, Ind./Brownsburg
92	Kevin Alvarado	DL	6-2	274	R-SO	East Chicago, Ind./Portage
93	Ted Ouellet	DE	6-3	240	FR	Sherborn, Mass./Dover-Sherborn
94	Carlos Tipton	DE	6-3	237	R-JR	Cincinnati, Ohio/Winton Woods
96	Ronnie Goble	DE	6-3	226	FR	Plymouth, Mich./Plymouth
97	Darius Smith	DL	6-3	230	R-JR	Euclid, Ohio/Euclid
98	Andrew Johnson	DL	6-3	267	R-SO	Detroit, Mich./Southeastern
	-					

-29- www.bgsufalcons.com



2009 OUTLOOK • NOTES

2000	DECOTRALL SCILL	
_	9 FOOTBALL SCHI	EDULE
_	tember	-
3	vs. Troy	7 p.m.
	First Meeting	
12	@ Missouri	TBA
	BGSU Leads 3-1-0	.
19	@ Marshall	TBA
	BGSU Leads 20-7-0	
26	vs. Boise State	7 p.m.
	Boise State Leads 2-0-0	
Oct	ober	
3	vs. Ohio *	4 p.m.
	BGSU Leads 36-22-2	•
	(Homecoming)	
10	(a) Kent State *	3:30 p.m.
	BGSU Leads 54-16-6	1
17	@ Ball State *	Noon
	BGSU Leads 19-8-1	
	(Family Weekend)	
24	vs. Central Michigan *	Noon
	BGSU Leads 21-17-0	- •
	(Family Weekend/Hall of Far	me)
Nov	vember	
1 1 U v	(a) Buffalo *	7 p.m
3	BGSU Leads 4-2-0	7 p.m.
12	@ Miami *	6 n m
12	Wiami * Miami Leads 41-19-5	6 p.m.
20	vs. Akron *	5.20 n m
20		5:30 p.m.
27	BGSU Leads 10-7-0	TDA
27	vs. Toledo *	TBA
	BGSU Leads Series 38-31-4	
	C Game	
Home	Games in BOLD	
1		

	MAC BEST SINCE 2003				
ov	ERALL RECORD				
1.	Bowling Green	44-30			
2.	Northern Illinois				
3.	Toledo	39-33			
4.	Miami	38-34			
5.	Central Michigan	37-34			
6.	Western Michigan	33-34			
7.	Akron	33-38			
8.	Ball State	33-36			
9.	Ohio	29-42			
10.	Kent State	24-45			
11.	Eastern Michigan	19-50			
12.	Buffalo	17-51			
13.	Temple	14-56			
VE	RSUS NON-MAC OPPONENTS				
1.	Bowling Green	13-12			
2.	Toledo	11-12			
3.	Western Michigan	10-13			
4.	Ohio				
5.	Northern Illinois	10-15			
6.	Miami	9-15			
7.	Central Michigan	9-15			
8.	Akron	7-15			
9.	Kent State	7-14			
10.	Ball State	6-16			
11.	Eastern Michigan	4-17			
12.	Temple	1-6			
13.	Buffalo	3-18			
	C GAMES ONLY				
1.	Bowling Green				
2.	Northern Illinois				
3.	Miami				
4.	Central Michigan				
5.	Toledo				
6.	Ball State				
7.	Akron				
8.	Western Michigan				
9.	Temple				
10.	Ohio				
11.	Kent State				
12.	Buffalo				
13.	Eastern Michigan	15-33			



2009 OUTLOOK • NOTES

Bowling Green (1952)	(Years	W	L	T	Pct.	Titles	
Central Michigan (1975)	Miami (1948)	61	260	130	11	.662	15	
Ball State (1975)	Bowling Green (1952)	57	243	145	13	.622	11	
Toledo (1952)	Central Michigan (1975)	34	162	119	10	.573		
Temple (2007)	Ball State (1975)	34	147	116		.558		
Northern Illinois (1975)	Toledo (1952)	57	220	187		.540	10	
Western Michigan (1948)	Temple (2007)	2	8	8		.500		
Ohio (1947)	Northern Illinois (1975)	23	86	86	2	.500	2	
Akron (1992)	Western Michigan (1948)	61	204	210		.493	2	
Eastern Michigan (1976)	Ohio (1947)	62	194	237	11	.451		
Kent (1951)58 133 276 4 .327 1	Akron (1992)	17	61	76		.445		
Buffalo (1999)	Eastern Michigan (1976)	33	87	171		.341		
(Note: titles includes co-championships) WHERE BOWLING GREEN HAS FINISHED First -(1992,1991,1985,1982,1965,1964,1962,1961,1959,1956) Second - (2004,2003,1994,1987,1986,1984,1983,1972,1971,1969,1960,1957,1955) Third - (2007, 2005,1993,1975,1973,1968,1966,1963,1958) Fourth - (2006,1981,1977,1974,1952) Fifth - (1989,1978,1976,1970,1967) Sixth - (1996,1995,1990) Seventh - (1980,1953) Eighth - (1988,1979,1954) (East Division) First (tie) (2007, 2005), Second (2001, 2008); Third (2005, 1998); Fourth (2006, 1997); Fi	Kent (1951)	58	133	276	4	.327		
WHERE BOWLING GREEN HAS FINISHED First - (1992,1991,1985,1982,1965,1964,1962,1961,1959,1956) Second - (2004,2003,1994,1987,1986,1984,1983,1972,1971,1969,1960,1957,1955) Third - (2007, 2005,1993,1975,1973,1968,1966,1963,1958) Fourth - (2006,1981,1977,1974,1952) Fifth - (1989,1978,1976,1970,1967) Sixth - (1996,1995,1990) Seventh - (1980,1953) Eighth - (1988,1979,1954) (East Division) First (tie) (2007, 2005), Second (2001, 2008); Third (2005, 1998); Fourth (2006, 1997); Fi	Buffalo (1999)	10	18	62		.225		
First (tie) (2007, 2005), Second (2001, 2008); Third (2005, 1998); Fourth (2006, 1997); Fi	First -(1992,1991,1985,1982,1965,1964,1962,1961,1959,1956) Second - (2004,2003,1994,1987,1986,1984,1983,1972,1971,1969,1960,1957,1955) Third - (2007, 2005,1993,1975,1973,1968,1966,1963,1958) Fourth - (2006,1981,1977,1974,1952) Fifth - (1989,1978,1976,1970,1967) Sixth - (1996,1995,1990) Seventh - (1980,1953)							
	Third - (2007, 2005,1993,197 Fourth - (2006,1981,1977,19 Fifth - (1989,1978,1976,1970 Sixth - (1996,1995,1990) Seventh - (1980,1953)	75,1973,1968 74,1952)			,1700,17			

Clawson One of the Youngest Coaches in the Country

BGSU head football coach Dave Clawson is the 12th youngest coach in the country and third youngest in the Mid-American Conference behind Temple's Al Golden and Central Michigan's Butch Jones.

Name	School	Date of Birth
Lane Kiffin	Tennessee	5/9/1975
Pat Fitzgerald	Northwestern	12/2/1974
Steve Sarkisian	Washington	3/8/1974
David Elson	Western Kentucky	8/26/1971
Mario Cristobal	Florida Int'l	9/24/1970
Bret Bielema	Wisconsin	1/13/1970
Al Golden	Temple	7/4/1969
Mike Locksley	New Mexico	12/15/1968
Derek Dooley	LA Tech	6/10/1968
Butch Jones	Central Michigan	1/17/1968
Bo Pelini	Nebraska	12/13/1967
Dave Clawson	Bowling Green	8/16/1967
Mike Gundy	Oklahoma St.	8/12/1967

Sheehan Closing in on Several BGSU Records

BGSU senior quarterback Tyler Sheehan will begin his third year as a starter for 2009 after thowing for 3,264 yards and 23 touchdowns as a sophomore and 2,610 yards and 20 scores his junior campaign. Combined with his limited action as a freshman, the Cincinnati, Ohio, native is closing in on several school records. He is fourth all-time in passing attempts (919), third in completions (593), fifth in passing yards (6,066), fourth in touchdown passes (43), first in completion percentage (.645), fourth in total plays (1,133) and fifth in yards gained (6,493)

Passing Attempts	
1,427	Brian McClure 1982-85
1,073	
1,028	,
950	3
919	
717	Tylei Sheellan, 2000-i K
Pass Completions	
900	Brian McClure, 1982-85
627	Josh Harris, 2000-03
593	Tyler Sheehan, 2006-PR
591	Rich Dackin, 1986-89
523	Omar Jacobs, 2003-05
Yards Passing	
10,280	Brian McClure, 1982-85
7,503	
6,938	
6,862	
6,072	
6,066	,
Touchdown Passes 71	Omer Jacobe 2003 05
63	
55	,
46	
43	3 3-
70	1 yiei oneenan, 2000-i it
Passing Percentage	TI
.645	
.645	
.631	
.610	
.556	
.551	Rich Dackin, 1986-89
Total Plays	
1,630	Brian McClure, 1982-85
1,624	Josh Harris, 2000-03
1,246	
1,186	Mark Miller, 1974-77
1,133	Tyler Sheehan, 2005-PR
1,093	
Yards Gained	
9,976	Josh Harris 2000-03
9,774	3
7,389	,
6,527	3
6,493	,
6,329	
U,J47	

-31- www.bgsufalcons.com



2009 OUTLOOK • DEPTH CHART

		Offense	
Н	8	Tyrone Pronty (6-0, 181, Sr.)	
	9	Adrian Hodges (5-11, 183, r-So.)	
LT	70	Brady Minturn (6-4, 288, 5-Sr.)	
	77	Blaec Walker (6-5, 315, r-Fr.)	
LG	75	Shane Steffy (6-3, 302, 5-Sr.)	
	68	Scott Lewis (6-2, 301, r-So.)	
C	61	Ben Bojicic (6-4, 273, r-So.)	
	69	Marc Stevens (6-5, 300, r-Fr.)	
RG	67	Tim German (6-5, 300, r-Fr.)	
	64	Scott Albert (6-7, 300, 5-Sr.)	
RT	56	Tyler Donahue (6-6, 281, r-Jr.)	
	60	Casey McHugh (6-5, 279, r-Jr.)	
Z	12	Chris Wright (5-10, 190, 5-Sr.)	
	6	Calvin Wiley (5-11, 207, 5-Sr.)	
X	7	Freddie Barnes (6-0, 210, 5-Sr.)	
	85	Ray Hutson (6-2.190, r-So.)	
Е	84	Derek Brighton (5-10, 180, r-Jr.)	
QB	13	Tyler Sheehan (6-3, 225, Sr.)	
	14	Aaron Pankratz (6-6, 220, r-Fr.)	
TE	89	Jimmy Scheidler (6-4, 255, 5-Sr.)	
	44	Nick Rieke (6-4, 270, r-Jr.)	
		Willie Geter (5-8, 170, Jr.)	
ТВ	28	wille Geter (3-6, 170, jr.)	

Ε	97 43	Darius Smith (6-3, 223, r-Jr.) Brandon Jackson (6-2, 243, Sr.)
DT	77 59	Nick Torresso (6-3, 290, Jr.) Mickey Wagner (6-2, 245, r-So.)
NT	92 98	Kevin Alvarado (6-2, 263, r-So.) Andrew Johnson (6-3, 257, r-So.)
Е	55 88	Angelo Magnone (6-3, 235, r-Jr.) Nick Tuminello (6-4, 225, r-Fr.)
MLB	45 42	Cody Basler (6-3, 238, 5-Sr.) Eugene Fells (6-1, 215, r-Jr.)
WLB	52 35	James Schneider (6-0, 221, Sr.) Ryan Crow (6-1, 220, r-So.)
SLB	4 10	Jerett Sanderson (6-0, 189, Sr.) Calvin Marshall (5-11, 196, r-Sr.)
СВ	31 34	Roger Williams (5-9, 184, Sr.) Marquese Quiles (6-0, 170, r-Fr.)
SS	25 32 27	P.J. Mahone (5-11, 201, Sr.) Keith Morgan (6-0, 195, So.) Giovanni Fillari (6-3, 216, Sr.)
FS	24 10	<u>Jahmal Brown (5-10, 192, Sr.)</u> Calvin Marshall (5-11, 196, r-Jr.)
СВ	21 23	Adrien Spencer (6-0, 175, So.) Robert Lorenzi (5-8, 165, r-Jr.)

		Specialist
HOLD	84	Derek Brighton (5-10, 180, r-Jr.)
LS	57 46	Neal Dahlman (6-1, 235, Jr.) Craig Rutherford (5-11, 204, Sr.)
PR	7	Freddie Barnes (6-0, 210, 5-Sr.)
KR	31 7	Roger Williams (5-9, 184, Sr.) Freddie Barnes (6-0, 210, 5-Sr.)
P	26	Nick Iovinelli (6-0, 188, 5-Sr.)
K	48	Jerry Phillips (6-1, 195, r-Fr.)

Pronunciations				
Cody Basler	BAZ-ler			
Ben Bojicic	BOY-chich			
	JETER			
	Eye-a-vuh-NELLY			
	MAG-known			
	REEK-ee			



Dave Clawson



Head Coach, First Season Williams College-Massachusetts, 1989

Dave Clawson became the 17th head football coach at Bowling Green State University on Dec. 12, 2008.

Clawson brings 20 years of coaching experience, including nine years of head coaching experience, most recently at Richmond (2004-07) and Fordham (1999-2003), where he combined for a 58-49 record. In 2007 he led the Richmond Spi-

ders to the NCAA Football Championship Subdivision semifinals.

Clawson twice has been named national Division I-AA Coach of the Year, winning once at Fordham and once at Richmond, and was named his league's coach of the year four times in a seven-year span. In 2005 and 2007, the Richmond Touchdown Club selected him College Coach of the Year, and he was an Eddie Robinson Coach of the Year Award finalist in 2002 and 2005.

His two head coaching jobs resurrected first Fordham, boosting a Rams program coming off 12 straight losing seasons into NCAA playoff participants, and then Richmond, which twice advanced to the postseason. Before that, Clawson called the offensive plays for another pair of Division I-AA powerhouses in Lehigh and Villanova.

Quarterback development and pro production have been Clawson staples. Eight times in his 14 years as either an offensive coordinator or head coach, Clawson's quarterbacks earned all-conference honors. In addition, NFL regulars such as two-time 1,000-yard rusher Brian Westbrook (Eagles), receiver Brian Finneran (Falcons), tailbacks Rabih Abdullah (Buccaneers, Bears and Patriots) and Tim Hightower (Cardinals), quarterbacks Stacey Tutt (Jets) and Kevin Eakin (Bills), and defensive lineman Aki Jones (Redskins) played for Clawson.



Clawson Honors


- 2007 CAA Coach of the Year
 2005 & 2007 Virginia Sports Information Directors
 Association Division-I Commonwealth Coach of
 the Year
- 2005 I-AA.org National Coach of the Year
- 2005 Atlantic-10 Coach of the Year
- 2002 & 2005 Eddie Robinson Coach of the Year Finalist
- 2002 Schutt Sports/American Football Monthly I-AA National Coach of the Year
- 2002 Patriot League Coach of the Year

A native of Youngstown,

• 2001 Patriot League co-Coach of the Year

In 1998 he accepted the head coaching position at Fordham. where he became the youngest Division I head coach in the nation (31). His 19 combined victories during his final two years (2002-03) at Fordham were the most wins there in backto-back seasons since 1918-19.

Then he guided Richmond to the biggest two-year turnaround in Spider football's 124-year history, improving from 3-8 his first season of 2004 to 9-4 and an NCAA playoff berth the following year.





2009 OUTLOOK • COACHING STAFF


setts. He graduated in 1989, and then began a two-year assistant coaching stop at Albany. From there, he coached two years at Buffalo and three at Lehigh, including his first two years, 1994-95, as an offensive coordinator.

Clawson then was named offensive coordinator at Villanova, where he helped establish 70 school records and led the Wildcats to the I-AA playoffs in 1996 and 1997. Under Clawson's tutelage, re-

BGSU	Head Coa	aching	Re	cord	ls
Coach	Years	w	L	T	Pct
Gregg Brandon	(5) 2003-07	38	24	0	.613
<u>Urban Meyer</u>	(2) 2001-02	17	6	0	.739
Gary Blackney	(10) 1991-2000	60	50	2	.540
Moe Ankney	(5) 1986-90	20	31	3	.398
Denny Stolz	(9) 1977-85	56	45	1	.553
Don Nehlen	(9) 1968-76	53	35	4	.598
Bob Gibson	(3) 1965-67	19	9	0	.679
Doyt Perry	(10) 1955-64	77	11	5	.855
Robert Whittaker	(14) 1941-54	66	50	7	.565
Harry Ockerman	(6) 1935-40	20	19	9	.510
Warren Steller	(11) 1924-34	40	21	19	.619
R.B. McCandless	(1) 1923	3	5	0	.375
Allen Snyder	(1) 1922	4	2	1	.643
Earl Krieger	(1) 1921	3	1	1	.700
Walter Jean	(1) 1920	1	4	0	.200
John Stitt	(1) 1919	0	3	0	.000

ceiver Brian Finneran won the Walter Payton Award, given to I-AA's most outstanding player, and running back Brian Westbrook became the first student-athlete in NCAA history to gain more than 1,000 yards rushing and 1,000 yards receiving in a season.

Clawson and his wife, Catherine, are the parents of two children, Courtney and Eric.



The Clawson Family Clockwise: Dave, Catherine, Courtney and Eric

Clawson File HometownYoungstown, N.Y				
Birthdate Aug. 16, 1967				
WifeCatherine				
ChildrenCourtney, Eric				
Career Head Coaching Record58-49				
Record at BGSU0-0 (0-0 MAC)				
Clawson Coaching				
Chronology 1989Albany Quarterbacks/Runningbacks				
1990Albany Secondary				
1991Buffalo Secondary				
1992Buffalo Quarterbacks/Runningbacks				
1993 Lehigh Runningbacks 1994-95 Lehigh				
Offensive Coordinator 1996-98				
Offensive Coordinator 1999-2003Fordham				
Head Coach 2004-07Richmond				
Head Coach 2008Tennessee Offensive Coordinator				
2009 Bowling Green Head Coach				

2009 OUTLOOK • COACHING STAFF

Warren Ruggiero

Offensive Coordinator/QBs, First Season Delaware, 1988

Warren Ruggiero will begin his first year as the offensive coordinator/quarterbacks coach at Bowling Green State University.

Ruggiero has Northwest Ohio ties, having served as the running backs coach, quarterbacks coach, offensive coordinator and recruiting coordinator for Defiance for five seasons (1989-93).

Ruggiero spent the past season as the quarterbacks coach at Kansas State where he helped lead the Wildcat signal callers to a combined 59-percent completion percentage, 3,235 yards and 20 scores. The KSU quarterbacks also threw just 10 interceptions in 425 passes. As good as the KSU quarterbacks were at throwing the ball, they also added 464 yards and 15 scores on the ground, helping the Kansas State offense to an average of 34.9 points and 402.1 yards per game.

Ruggiero spent the past season coaching quarterback Josh Freeman, who declared early for the 2009 NFL draft. Freeman was selected with the 17th pick in the draft by the Tampa Bay Buccaneers.

It won't be the first time Ruggiero helped coach a player to the NFL. In 2005

he coached future New

Orleans Saints wide receiver Marques Colston, who was named to the NFL All-Rookie Team that next season.

Ruggiero brings 21 years of coaching experience to the Falcons, including two as a head coach and 16 years as an offensive coordinator at some of the best offenses in the country. Under his guidance as a coordinator his offenses have finished in the top 10 statistically on 10 different occasions.

Prior to his time at Kansas State, Ruggiero was already an accomplished offensive coach who spent two seasons as the offensive coordinator/quarterbacks coach at


Elon, where he tutored quarterback Scott Riddle, who was dubbed the 2007 College Sporting News National Freshman of the Year after a monstrous rookie campaign.

Prior to his arrival at Elon, Ruggiero spent the previous six years at Hofstra, serving the first two seasons (2000-01) as the recruiting coordinator/quarter-backs coach and the last four (2002-05) as the offensive coordinator.

Previously, he coached the halfbacks and tight ends at The College of William and Mary during the 1999 campaign.

Prior to going to William & Mary, Ruggiero was the head coach, offensive

coordinator and quarterbacks coach at Glenville State College for two seasons (1997-98); the quarterbacks coach, running backs coach and offensive coordinator at Clarion University of Pennsylvania for three seasons (1994-96) and a graduate assistant at the University of Delaware for the 1988 campaign.



The Ruggiero Family L-R: Jennifer, Emma, Warren

Ruggiero File				
1988	Delaware	Graduate Assistant		
1994-96	Clarion	Off. Coord./RBs/QBs		
1997-98	Glenville St. College	Head Coach/Off. Coord./QBs		
1999	William & Mary	Running Backs/TEs		
2000-01	Hofstra	QBs/Recruiting		
2002-05	Hofstra	Off. Coord.		
2006-07	Elon	Offensive Coord./QBs		
2008	Kansas State	Quarterbacks		
2009	Bowling Green	Offensive Coord./QBs		
	Ü	•		



2009 OUTLOOK • COACHING STAFF

Mike Elko

Co-Defensive Coordinator/LBs, First Season Pennsylvania, 1999



Mike Elko begins his first year as the defensive coordinator with the Falcons after holding the same position at Hofstra for the past three seasons.

Elko brings four years of defensive coordinating experience to the Orange and Brown, as well as experience working with BGSU head coach Dave Clawson at Fordham and Richmond.

Prior to joining the Falcons, Elko coached the No. 1 passing defense in the Colonial Athletic Association last season with Hofstra, holding teams to just 136.8 yards per game through the air.

Hofstra's defense ranked first in the CAA and 11th in the FCS in rushing defense, second in the conference and 15th in the country in total defense, and fourth in the CAA and 37th in the FCS in scoring defense in 2007.

In 2006 Elko directed the defensive backs in addition to his defensive coordinator duties. The Pride's defense ranked in the top half of the conference in total defense, scoring defense, rushing defense and passing defense.



Elko came to Hofstra after two seasons as linebackers coach and special teams coordinator at the University of Richmond. His first recruiting class at Richmond was a large part of the Spiders' 9-4 record, including a 7-1 slate in the Atlantic 10 in 2005. Richmond defeated Hampton, 38-10, in the first round of the I-AA playoffs before dropping a 24-20 decision at Furman.


The Spiders ranked 12th in the FCS in scoring defense, allowing just 17.7 points per game, and 22nd in rushing defense, allowing just 120.1 yards per contest. Before coaching at Richmond, Elko

worked with current head football coach Dave Clawson at Fordham University as his linebackers coach and co-defensive coordinator in 2002 and 2003. While at Fordham, Elko coached a defense that led the Patriot League in scoring defense (14th nationally in 2002) and sacks, as well as ranking third with 25 turnovers caused in 2002. In 2003 the Rams led the league in pass defense

Elko's coaching experience also includes time at the U.S. Merchant Marine Academy, where he served as defensive coordinator. He also coached at his alma mater, the University of Pennsylvania, directing the secondary. He began his coaching career at Stony Brook in 1999 where he guided the line-backers in the fall and the defensive backs in the spring.

A member of the Penn football team for four years, Elko helped the Quakers win the Ivy League title in 1998. He received a bachelor's degree in history in 1999.

Mike and his wife Michelle, have three children, Michael (5), Andrew (2) and Kaitlyn, who was born in March.



The Elko Family Clockwise: Mike, Kaitlyn, Michelle, Michael and Andrew

Elko File						
<u>1999</u>	99 Stony Brook Linebackers/Secondary					
2000	Pennsylvania	Secondary				
2001	US Merchant Marine	Defensive Coord.				
2002-03	Fordham	Co-Defensive Coord./LBs				
2004-05	Richmond	Special Teams/LBs				
2006-08	Hofstra	Defensive Coord./Secondary				
2009	Bowling Green	Co-Defensive Coord./LBs				

Shannon Morrison

Co-Defensive Coordinator/Secondary, First Season Marshall, 1995

Shannon Morrison begins his first season with Bowling Green and will serve as the team's co-defensive coordinator as well as the secondary coach.

Morrison has served as a defensive coordinator at two different schools, including a stint at Lehigh, where he helped coach the team to a 2004 Patriot League Championship. That season Lehigh led the league in

scoring defense as well as fewest yards allowed.

Morrison also spent three seasons at Southeast Missouri State (2001-03) as the team's defensive coordinator. In 2003 the Indians led the Ohio Valley Conference in pass defense and ranked third in total defense. That same season Southeast Missouri State ranked seventh nationally in turnovers forced.

Morrison spent the past four seasons at Marshall where he coached the line-backers (2005-06) and the safety (2007-08) position. The former MU stand-out tutored junior safety C.J. Spillman in 2007 as he recorded a team-high 131 tackles en route to earning second-team All-Conference USA honors.



Morrison oversaw a Thundering Herd linebacking corps in 2005 that featured two of Conference USA's top tacklers in juniors Dennis Thornton (104) and Matt Couch (97). The linebacker unit also helped the MU defense limit opponents to a C-USA best 340.27 yards per game. During the 2006 season, Morrison coached linebacker Matt Couch to secondall-conference honors and linebacker Josh Johnson to honorable mention accolades.

Morrison has also coached at Hampden-Sydney and Sam Houston State.

Morrison and his wife Michelle, herself a Marshall graduate, have one daughter, Miya.



The Morrison Family
L-R: Michelle, Miya and Shannon

Morrison File						
2001-03 SEMO Defensive Coord.						
2004	Lehigh	Defensive Coord.				
2005-08	Marshall	Linebackers/Safeties				
2009	Bowling Green	Co-Defensive Coord./Secondary				
2009	Bowling Green	Co-Defensive Coord./Secon				



2009 OUTLOOK • COACHING STAFF

Mark Carney

Wide Receivers, First Season Fordham, 2002



Mark Carney will begin his first year as the wide receivers coach at Bowling Green.

Carney, a native of Cleveland, Ohio, brings several years of Ohio recruiting experience to the Orange and Brown. The first year Falcon coach also helped mentor a former Richmond quarterback to NFL status and played under Dave Clawson at Fordham, earning all-league honors as a quarterback in 2001.

This past season Carney coached wide receivers at Richmond, where he helped the Spiders to the FCS National Championship. Under Carney's teaching, Kevin Grayson led the team with 61 receptions and 853 yards. It was Carney's first year coaching the wide receiver position. He spent the previous four years as the Spiders' quarterback coach.

As the coach for the Spider signal callers, Carney oversaw the development of former Spider Stacy Tutt and current quarterback Eric Ward into two of the most productive quarterbacks in school history.

Ward finished his sophomore season with a single-season school record 216 completions for 2,341 passing yards -- the fourth-best single-season mark by a quarterback, surpassing the 2,219 yards thrown by Tutt in 2005.

DIVINGEN !

Tutt was a free-

agent signee by the New York Jets in the spring of 2006 and graduated from Richmond as the school's alltime singleseason leader in total offense with 3,047 yards (828 rush-2,219 passing) and touchdowns.

A standout quarterback who earned All-Patriot League and All-American honors in 2001, Carney spent 2002 and 2003 working with current BGSU head coach Dave Clawson at Carney's alma mater, Fordham. While with the Rams, Carney helped guide Kevin Eakin, a program record-holder, to all-conference honors his final two seasons. Eakin went on to play professionally in the NFL for the N.Y. Jets and Buffalo Bills and for Hamilton in the CFL.

Mark and his wife, Sarah, have one daughter, Devyn (2).



The Carney Family L-R: Sarah, Devyn and Mark

Carney File				
2002-03	Fordham	Quarterbacks		
2004-07	Richmond	Quarterbacks		
2008	Richmond	Wide Receivers		
2009	Bowling Green	Wide Receivers		
2008	Richmond	Wide Receivers		

John Hunter

John Hunt the Falcon team's runr

Running Backs/Recruiting, Fourth Season Bowling Green, 1988

John Hunter will begin his fourth year on the Falcon coaching staff, serving as the team's running backs coach.

Despite constant injuries in the backfield, Hunter helped coach a quartet of tailbacks to average 4.93 yards per carry in 2008, finishing the season with 1,192 yards and nine touchdowns.

In 2007, Hunter's running backs recorded 1,607 yards on the ground, led by former quarterback Anthony Turner (519). True freshman Willie Geter chipped in with 432 yards and Chris Bullock had 281.

In 2006, he saw the Falcons lead the MAC, averaging 176.6 yards per game, and oversaw the development of freshman All-American Chris Bullock.

From 2000 to 2006, Hunter served as the head football and boys track and field coach at Pershing High School in Detroit. On the gridiron, his teams were 40-28 and made four state playoff appearances in his six years after the school had made just one state playoff appearances in its history prior to his arrival. He led Pershing to two district titles, two regional championship games and one Detroit P.S.L. playoff nod.



Hunter, who graduated from BGSU in 1988, was a four-year starter at linebacker and twice was named first-team All-MAC (1986 and 1987). For his career, he had 336 tackles, including 44 for loss, and was a member of a 1985 MAC Championship team. Following his senior year, he signed a free agent contract with the San Francisco 49ers. Prior to his stint at Pershing High School, Hunter was an assistant coach at St. Martin DePorres in 1989 and from 1994-99. He was the defensive backs coach for a

team which won the state championship in 1989 and was defensive coordinator from 1994-99, also winning state titles in 1995 and 1996. As a player, he also played on state title teams at DePorres in 1981 and 1982.

A native of Detroit, he and his wife, Amara, have a son, John (10) and a daughter, Justiss (6).



The Hunter Family Clockwise: John, Amara, Justice and John

Hunter File				
2000-05	Pershing High School	Head Coach		
2006-08	Bowling Green	Running Backs		
2009	Bowling Green	Running Backs/Recruiting		
		-		



2009 OUTLOOK • COACHING STAFF

John McDonell

Offensive Line, First Season Carroll, 1981




John McDonell begins his first year with the Bowling Green State University football team, coaching the offensive line.

McDonell brings a wealth of knowledge to the Falcons, which includes coaching stints at Purdue, Notre Dame, Washington State and Stanford. He also brings six years of coordinator experience to the Falcons after serving as the WSU offensive coordinator from 1994-2000, including a 1998 Rose

Bowl appearance. While at Notre Dame and Purdue, McDonell's recruiting responsibility was Ohio.

He has also coached Brady Quinn, Dustin Keller, Jeff Faine and Ryan Leaf, all first round draft picks in the NFL. He was also responsible for the recruitment of Drew Bledsoe to Washington State. All-in-all, McDonell was responsible for eight NFL draft picks between 2002-07.


Prior to his time at BGSU, McDonell spent three seasons as the tight ends coach at Purdue. He also coached the offensive tackles in 2006 and 2007.



McDonell came to the Boilermakers Stanford, where he coached the offensive tackles and tight ends during the 2005 season. He previously served on the Cardinal staff in 2001, coaching the centers and guards. That year, Stanford ranked 23rd nationally in rushing offense - averaging 201 yards per game - and one of McDonell's pupils, guard Eric Heitmann, was named first team All-American. Heitmann and center Zack Quaccia were selected in the NFL draft.

Between his stints at Stanford, McDonell coached the centers and guards at Notre Dame from 2002 to 2004. Five of his players were taken in the NFL draft. Center Jeff Faine was a first team All-American and runner-up for the Rimington Award in 2002 and subsequently a first-round pick (21st overall) of the Cleveland Browns. The Fighting Irish played in the 2003 Gator Bowl and 2004 Insight Bowl.

From 1989 to 2000, McDonell worked at Washington State for head coach Mike Price, where Joe Tiller was on the staff in 1989 and 1990 as offensive coordinator. McDonell coached the offensive line and tight ends from 1989 to 1993, and then was offensive coordinator and offensive line coach from 1994 to 2000. The Cougars ranked second nationally in total offense in 1997 - averaging 502.2 yards per game - while setting Pac-10 season records for points (467, 42.5 per game) and total offense (5,524), winning the conference championship and earning their first Rose Bowl berth in 67 years.



The McDonell Family L-R: Mindy, Megan, John, Michael

McDonell File				
1989-93	Washington State	Offensive Line/TEs		
1994-2000	Washington State	Offensive Coord./OL		
2001	Stanford	Guards/Centers		
2002-04	Notre Dame	Guards/Centers		
2005	Stanford	Offensive Tackles		
2006-08	Purdue	Offensive Tackles/TEs		
2009	Bowling Green	Offensive Line		

Adam Scheier

Special Teams/TEs, First Season Dartmouth, 1995

Adam Scheier begins his first year with Bowling Green State University. He will coach the special teams and tight ends for the Orange and Brown.

Scheier, who spent the last seven seasons overseeing the special teams units at Lehigh, was also responsible for the wide receivers position the last four years, in an offensive system much like Coach Clawson will implement for the Falcons. Scheier also

spent three seasons as Lehigh's running backs coach.

This past season Lehigh wide receivers finished with the top two spots on the team's reception list, led by Mike Fitzgerald, who had 51 catches, including 11 touchdowns.

In 2007, the Mountain Hawk receivers helped Lehigh average over 200 receiving yards per game, while seven players hauled in a touchdown reception, and seven different receivers caught at least ten passes. 2005's receiving corps – under the direction of Scheier for the first time – was one of Lehigh's best in recent memory. Four players amassed over 300 receiving yards, and 11 different players caught a touchdown pass.

The special teams units have been consistently productive under the direction of Scheier. In 2008, kicker Jason Leo connected on 8-of-13 field goal attempts, while averaging 43.0 yards per punt. Lehigh's punt unit finished both the 2008 and 2007 seasons ranked third in the nation in net punting. During

his career, Leo became one of 10 football players in league history to earn four consecutive all-league honors. Leo's recognition marked the ninth straight year as a special teams coordinator that Scheier has mentored a kicker or punter to all-league status, a group that includes three All-American nods. In addition, Lehigh's kickoff return unit has led the league and ranked in the top 15 nationally three times in the last four years and Scheier has coached punt return units to top 15 finishes three times in his years as a coordinator.

Scheier came to Lehigh after spending two years at Princeton as the special teams coordinator and wide receivers coach. Prior to his stint at Princeton, Scheier spent three years as an assistant at Columbia, coaching the strong safeties and outside linebackers. He began his coaching career at Dartmouth,

assisting with the secondary in 1996 after earning four varsity letters as a free safety for the Big Green and being awarded the special teams player of the year award as a senior.

Scheier earned a bachelor degree in psychology at Dartmouth and a masters in education at Columbia. Scheier and his wife Erica have three daughters, Callie (8), Riley (7), and Madeline (5), and one son, Brady (3).



The Scheier Family Clockwise: Adam, Erica, Riley, Madeline, Callie and Brady

Scheier File				
<u>1996</u>	Dartmouth	Secondary		
<u>1997-99</u>	Columbia	Strong Safeties/Outside LBs		
2000-01	Princeton	Special Teams/Wide Receivers		
2002-08	Lehigh	Special Teams		
2009	Bowling Green	Special Teams/TEs		
	-	-		



2009 OUTLOOK • COACHING STAFF

Sean Spencer

Defensive Line, First Season Clarion, 1995



Sean Spencer will begin his first season at Bowling Green where he will be the defensive tackles coach as well as the special teams coordinator.

Spencer brings eight years of defensive line coaching experience to the Falcons. He was also the special teams coordinator at UM-ass in 2007 and 2008.

Along with his special teams duties, Spencer also coached the defensive line for the past two seasons for the Minutemen.


Spencer spent the 2006 season at Hofstra University where he was the defensive line coach for the Pride. He also served as the team's NFL liaison in addition to his coaching duties. That summer, Spencer took part in an NFL summer internship with the New York Jets.

Prior to Hofstra, Spencer served as linebackers coach at Villanova University in 2005 where he coached first team all-conference selection Brian Hulea.



Spencer also spent one season at the College of Holy Cross where he served as defensive line coach in 2004. Before his stint at Holy Cross, Spencer served as the defensive line coach at UMass from 2001 through 2003. In his final season in Amherst, the Minutemen finished second in the Atlantic 10 in sacks with 34. Under Spencer's tutelage,


three linemen earned all conference honors including Minutemen defensive standout Vladamar Brower, who earned All-America honors and was a Buck Buchanan Award finalist. During his first season, Spencer helped UMass to rank sixth in the league with 26 sacks.



The Spencer Family L-R: Sean and Alysia

Spencer File				
1995	Wesleyan	Assignmnet		
1996-98	Shippensburg	Running Backs		
<u>1999</u>	Trinity	Running Backs		
2000	Trinity	Defensive Line		
2001-03	UMass	Defensive Line		
2004	Holy Cross	Defensive Line		
2005	Vilanova	Linebackers		
2006	Hofstra	Defensive Line		
2007-08	UMass	Special Teams/DTs		
2009	Bowling Green	Defensive Line		
	-			

Stan Watson



Cornerbacks, First Season Mt. Union, 2003

Stan Watson begins his first year as the cornerbacks coach for the Bowling Green State University football team. Watson spent the past season as a graduate assistant with BGSU before being promoted this July.

As a graduate assistant Watson's duties included, helping with the coaching of the Falcon secondary, where BGSU finished 24th in the country and second in the MAC in passing yards allowed.


Prior to arriving at Bowling Green, Watson spent three years at Emory and Henry College, where he was the defensive coordinator for all three years. He was also responsible for the secondary in 2007 and the linebackers in 2005-2006.

Watson also coached at Mt. Union, his Alma Mater. In 2003 he coached the linebackers and a year later he was responsible for the defensive line.

Prior to his coaching career, Watson attended Mt. Union College, where his team won the National Championship in four of his five years (1998, 2000, 2001, 2002) in which he was enrolled at the school. He was a three-time all-

Packard.





The Watson Family L-R: Addison, Stan and Stephanie

18

Watson File				
2003-04	Mt. Union	Defensive Line/LBs		
2005-07	Emory & Henry College	Defensive Coord./LBs		
2008	Bowling Green	Defensive Grad Assistant		
2009	Bowling Green	Cornerbacks		
2009	Bowling Green	Cornerbacks		

2009 OUTLOOK • COACHING STAFF

Aaron Hillmann



Strength & Conditioning
Ninth Season


Aaron Hillmann is in his eighth year with the Falcons. Hillmann directs strength and conditioning for the Falcons' 18-sport athletic program.

Prior to coming to Bowling Green, Hillmann had been the assistant coordinator of strength and conditioning at Notre Dame from 1998 to 2001.

Hillmann went to Notre Dame after serving as the football strength and

conditioning coach at Connecticut from 1996-1998. He also has served as an assistant strength and conditioning coach at Cincinnati (1995-96) and Ball State (1992-96). Hillmann also has spent time as a strength and conditioning specialist for the Pittsburgh Steelers (summer, 1994), assisting in the supervision of their preseason strength and conditioning program.

A native of St. Louis, Hillmann earned his bachelor of science degree in secondary education from Missouri in 1991. He and his wife, Dina, have two sons, Jacob and Jonah, and a daughter, Skylar.



The Hillmann Family Clockwise: Aaron, Dina, Jonah, Skylar and Jacob

Clint Dowdle



Director of Football Operations First Season

Clint Dowdle will begin his first season as the director of football operations at Bowling Green State University.

Dowdle spent the past three seasons as Assistant to former Tennessee head coach Phillip Fulmer and assistant director of football operations. During his

time at Tennessee Dowdle worked with the daily football operations en route to an SEC East Division title and a Capital One Bowl victory in 2007. He was also a part of the Vols 2006 Capital One Bowl appearance.

The Memphis native earned his business management degree in 2005 from Christian Brothers University, where he was a four-year basketball starter and

three year captain. He led the team in minutes, assists and steals all four years and twice was named Academic All-Gulf South Conference. Dowdle earned his master's in sport management from Tennessee in 2007.

Dowdle captured high school All-State honors in both basketball and football at Evangelical Christian School, quarterbacking ECS to a pair of football state titles while earning Tennessee's Mr. Football award. In addition, the Memphis Commercial Appeal twice selected Dowdle to its Best of Preps list in both basketball and football and named him 2000-01 Male Athlete of the Year.



The Dowdle Family
Clint Dowdle

Tim Martz



Offensive Graduate Assistant Second Season

Tim Martz begins his second year with the BGSU football program as a graduate assistant. Martz, the son of NFL coach Mike Martz, spent the 2007 season as the offensive quality control assistant for the Detroit Lions. Martz transfered from Colorado State in 2003 and graduated from Western Illinois in 2005 with a degree in arts and sciences.

T.J. DiMuzio



Defensibe Graduate Assistant First Season

T.J. DiMuzio begins his first year as a graduate assistant for the BGSU football program. DiMuzio spent the past two seasons as an assistant coach at the University of Delaware

Doug Boersma



Director of Athletic Training
Seventh Season

Doug Boersma is in his seventh season as the director of athletic training for the Falcons' 18-sport intercollegiate athletic program. Boersma came to BGSU in the summer of 2003 after serving as an assistant athletic trainer at Notre Dame since August 1999. Boersma oversees a staff of 20 which includes full-time certified athletic trainers, graduate assistants and

student athletic trainers.

At Notre Dame, Boersma worked closely with the Irish football program and oversaw the day-to-day training needs of the men's ice hockey program as well as men's soccer and lacrosse during his four years. He also gained experience as a graduate assistant athletic trainer at Kentucky and as a student athletic trainer at Purdue. At UK, Boersma worked directly with the football and women's gymnastics programs. At Purdue, the Highland, Ind., native worked with the men's basketball, football, baseball and women's tennis teams.

Boersma earned his degree in athletic training from Purdue in 1997 and also earned his master's degree in health promotion from Kentucky in 1999. The 31-year old native of Highland, Ind., and his wife, Cari, have two daughters, McKenna, born in December of 2002, and Ashlyn who was born in January of 2005.

Joe Sharp



Equipment Manager 29th Season

Joe Sharp continues a 50-year family relationship with the BGSU athletic department and has served as the Equipment Manager for the Falcon football team since 1981. In addition to working with football, Sharp is responsible for outfitting the men's basketball, women's basketball, track, and volleyball programs. He took over the job his father, Glenn,

had held since 1956. The elder Sharp, one of the most beloved figures associated with BGSU athletics, passed away in October, 2000. Joe, a lifelong Bowling Green resident, is a member of the Athletic Equipment Managers Association. After attending the University of Wisconsin-Stevens Point, he earned his bachelor's degree from BGSU in Earth Science in 1980. He and his wife, Shelly, have two children, Tyler and Evan.

Annette Davidson



Assistant Athletic Trainer Sixth Season With Football

Assistant athletic trainer Annette Davidson is responsible for the supervision, care, prevention, and rehabilitation of athletic injuries for the Falcon football, softball, and men and women's cross country teams. She also over sees the graduate assistant at men's soccer and women's track. While at BGSU Annette has worked with women's basketball, volleyball, soccer,

track and gymnastics teams, and the men's soccer team. She is the Coordinator of the Wellness Committee for Student Athletes, and a member of the Positive Image Committee that educates the campus community about size diversity, body esteem, and health. Annette is the liaison to the curriculum department for the athletic training students and manages the students in the curriculum program.

Davidson was invited to work as an athletic trainer at the Olympic Training Center in Colorado Springs, Colorado. She was also a member of the Olympic Sports Medicine Team, serving as an athletic trainer for the USA Track and Field Team at the Goodwill Games in New York City. As an undergraduate at BGSU she majored in health and physical education K-12. She still holds her certification in teaching. While receiving her masters degree she served as a graduate assistant athletic trainer for the men's baseball and soccer teams, and the Ballet Program at the University of Akron.

A native of North Canton, Ohio and a graduate of BGSU, Davidson is certified by the National Athletic Trainers' Association and licensed by the Ohio Occupational Therapy, Physical Therapy, and Athletic Trainers Board. Davidson earned a Masters of Science degree in Education from The University of Akron. She and her husband, Ray Novak, reside in Bowling Green.



2009 MEDIA GUIDE • SUPPORT STAFF

Mark Shook



Student-Athlete Services Fourth Season

Mark Shook, a native of Rittman, Ohio and a BGSU graduate, began his career at BGSU after four years in the Division of Athletics at Purdue University. He began his collegiate administrative career in August of 2002 as Academic Support Services Advisor and by the summer of 2005 was named an Associate Director of the office. Shook was the lead academic advisor for the Boilermakers' football student-athletes, and also served that role for men's basketball

as well as for numerous Olympic sports during his tenure. He also held various other administrative and committee assignments while at Purdue.

Shook is the Director of the Office of Student-Athlete Services and oversees a staff of six who serve the academic support needs of Bowling Green's 400+ student-athletes. He also serves as the Sport Administrator for Women's Tennis and is responsible for the supervision, evaluation and overall management of the program. His other main duties include the administration of the Falcon Intern Program as well as coordination of the Annual Athletics Honors Night held each spring.

Shook serves on the Leadership Advisory Board at BGSU and has served on the New Professionals Leadership Institute advisory committee and Student Money Management Team as well. In addition, he serves as an instructor for the Student-Athlete Leadership Course developed in the spring of 2007. This course, offered only for student-athletes, enhances their effectiveness as student leaders through a leadership practices inventory and the study of various leadership styles to assist them in developing their own leadership potential as well as defining their own philosophy on leadership.

In July of 2006, Shook received the Professional Promise Award for Region III from the National Association of Academic Advisors for Athletics (N4A). The award honors professionals serving student-athletes who have shown extraordinary service to the N4A at the regional and/or national level; and outstanding performance as an academic advisor, life skills coordinator and/or administrator. Prior to his tenure at Purdue, Shook spent a year as an academic mentor in the Student-Athlete Support Services Office at the Ohio State University.

Shook spent nearly a decade as a high-school teacher and coach in Ohio, in Lexington, Orrville and Creston. Shook was at Orrville from 1992-95 before spending the next seven years at Lexington. He was the head baseball coach at Lexington from 1997-2000, and also was an assistant football coach. At Orrville, he coached baseball, football and girls basketball. Shook earned a Bachelor of Science degree in secondary education from BGSU in 1992. He received a Master's of Education degree in Sport Education from Ashland University in 2001.

Shook and his wife, Emily, reside in Bowling Green with their daughters Madeline, Marissa and Morgan.

Ian Pace



Academic Graduate Assistant First Season

Ian Pace begins his first year as the academic graduate assistant for the BGSU football program. Pace, a 2009 graduate of Fordham University, played for the Rams from 2005-08.

Erin O'Riley



Asst. Director of Football Operations

Erin O'Riley begins her first year as the assistant director of football operations. O'Riley spent the 2008 season as an intern and football recruiting assistant for the BGSU football program. She also interned with the University of Virginia's football program working in operations and recruiting. She graduated from BGSU in 2009 with a degree in Sport Manage-

ment.

O'Riley has coaching and playing experience having served as the head lacrosse coach for the Sandy Springs Lacrosse Camp in Sandy Springs, GA, and Ottawa Hills High School in Toledo, OH. She was also the junior varsity head lacrosse coach for Walton High School in Marietta, GA. She played lacrosse at Florida State University, where she graduated in 2006 with a degree in Family, Child, and Consumer Sciences.

O'Riley is a native of Marietta, GA.



2009 MEDIA GUIDE • SUPPORT STAFF

Scott Seeliger



Director of High School and Alumni Football Relations

Scott Seeliger is the director of high school and alumni football relations and oversees that organization's acticities. Prior to this position, Scott was Director of Corporate Development for the University. He has been a long time part of Falcon Athletics, having served as an assistant football coach for two stints. Scott was associate head coach under Denny Stolz

when the Falcons won the 1983 MAC Championship and also associate head coach for Gary Blackney from 1991-1995 when the Falcon football team won 17 straight conference games, two MAC championships, the California Raisin Bowl and the Las Vegas Bowl. Seeliger played collegiate football at Iowa State University under Johnny Majors and also coached at the University of Wisconsin under former Bowling Green alum Dave McClain and Barry Alverez. Scott and his wife, Karen have two married children, Kori Atwood and Keri Buff. Keri is the Head Swimming and Diving Coach at BGSU.

Chris Zuccaro



Video Coordinator First Season

Chris Zuccaro enters his first season as BGSU's video coordinator.

He previously had spent two years as the video coordinator for Western Kentucky's football team. In that role, he and his student assistant staff were responsible for filming and editing practices and games, handling the program's XOS video editing system,

maintaining all video equipment, and exchanging video with the Toppers' future opponents.

Prior to coming to the Hill, Zuccaro worked with video at a pair of NCAA Division I-A (Football Bowl Subdivision) schools, gaining experience at both Mississippi and Southern Mississippi before earning his bachelor's degree from the latter school in 2006.

At USM, Zuccaro filmed and edited games and practices, prepared his coaches' video cutups, processed opponent film and was responsible for media equipment at road games and bowls. He also helped coordinate the Sports Video Department's coverage assignments for all programs.

Zuccaro assisted in filming game and practice and was responsible for media equipment at road contests and bowl games while at Ole Miss as well.



The Zuccaro Family L-R: Chris and Jamie

In This Section...





Zach Akenberger

34



Running Back

5-9 • 192 RS-Sophomore Bowling Green, Ohio (Bowling Green)

2008: Played in nine games recording eight tackles ... had two tackles versus Kent State and Buffalo. **2007:** Squad member. **High School:** A 2007 gradu-

ate of Bowling Green High School ... coached by Jeff Cullen ... had 1,083 rushing yards as a senior ... added 131 tackles that same season ... was named first-team NLL running back and linebacker ... honorable mention All-State linebacker. **Personal:** Full name -- Zach Dale Akenberger ... son of Rick and Julia Akenberger ... born Sept. 28, 1988 ... majoring in excercise science

Scott Albert

64



Offensive Line

6-7 • 292 5-Senior Kenton, Ohio (Hardin Northern)

2008: Played in all 12 games. 2007: Squad member. 2006: Squad member. 2005: Redshirt. High School: A 2005 graduate of Hardin Northern High School ... a three-year letterwinner for the Po-

lar Bears ... earned first team All-Blanchard Valley Conference and second team All-Northwest Ohio in 2004 ... helped lead the Polar Bears to a state championship in 2004 ... was also named MVP for the 2005 baseball season. **Personal:** Full name is Scott Michael Albert ... son of John and Janet Albert ... majoring in planned program ... born June 17, 1986.

Kevin Alvarado

92



Defensive Line

6-2 • 263 RS-Sophomore East Chicago, Ind. (Portage)

2008: Played in 11 games ... recorded 16 tackles, including a career-high five versus Minnesota ... had a quarterback hurry versus Miami ... had two tackles

versus Eastern Michigan and Northern Illinois. 2007: Redshirted. High School: A 2007 graduate of Portage High School in Indiana ... also attended East Chicago Central for three years ... a three-year letterwinner at ECC who earned an additional letter at PHS ... named the 2006 team Defensive MVP while also earning induction into the Portage Hall of Fame ... named to the Top-50 All-State team after earning two all-state mentions with an honorable mention in 2005 and special mention in 2004 ... earned first-team all-area recognition in 2006 and honorable mention in 2005 ... led the area in sacks (13) in 2005 ... named first-team All-Duneland Ath-

letic Conference as a senior ... a 2006 All-Star Team firstteam selection ... a member of the Tremendous 26 Class of 2006 ... accumulated 288 tackles in his high school career ... had five touchdowns ... a two-time football captain ... coached by Mark Hidalgo and Craig Buzea ... a four-year honor roll student ... named to Who's Who Among High School Students National Honor Roll ... graduated with honors diploma. Personal: Full name is Kevin E. Alvarado ... son of Celia Alvarado ... born Feb. 2, 1989 ... has two sisters, Lina and Stephanie Manriquez, and one brother, Juan Alvarado ... majoring in sport mgmt.



Alvarado's Career Statistics

Year	Solo	Asst.	Total	TFL	Sacks	PBU
2007	Redsh	irted				
2008	7	9	16	2.5	0.0	0
Career	7	9	16	2.5	0.0	0
0 B						

Career Bests

Tackles: 5 vs. Minnesota (9/6/08)

Sacks: N/A

TFL: 1.0 @ Wyoming (9/27/08)



Freddie Barnes

7



Wide Receiver

6-0 • 210 5-Senior Chicago Hts., Ill. (Homewood-Flossmoor)

2008: Played in nine games, making eight starts ... was second on the team with 40 receptions and 355 yards receiving ... had 10 catches for 107 yards ver-

sus Buffalo ... had five catches versus Boise State and Akron ... had two passing touchdowns on the year versus Pittsburgh and Boise State. 2007: Third team All-MAC ... started all 13 games ... led the team in receptions (82), yards (962) and touchdowns (9) in his first full year at the wide receiver position ... his 82 receptions are third all-time in school history for one season... had a career-best 10 catches and 113 yards in a win at Buffalo ... had eight receptions for 112 yards and two touchdowns at Boston College ... caught the winning two-point conversion in a 32-31 overtime win at Minnesota ... recorded at least six catches in eight games and at least 70 yards in seven contests. 2006: Played in all 12 games, including four starts ... flashed his versatility by logging time at quarterback, running back and wide receiver ... gained 405 yards rushing, 203 yards receiving on 20 receptions and also threw for 210 yards passing ... was responsible for 12 total touchdowns (nine rushing, two receiving, one passing) ... compiled 158 yards rushing and two scores while also throwing for 89 yards on 12 completions against Wisconsin, earning MAC Player of the Week honors ... scored two more touchdowns and had 99 yards rushing against Buffalo ... completed his first career touchdown pass at Florida International, adding 70 yards rushing and a touchdown as well ... garnered 105 yards from scrimmage with two touchdowns in a win at Ohio ... totaled a season-high five receptions for 43 yards and a touchdown in addition to a rushing touchdown at Central Michigan. 2005: Redshirt ... named offensive scout MVP for the Ohio and Toledo games. High School: A 2005 graduate of Homewood-Flossmoor High School ... earned three letters for the Vikings ... coached by Tom Bailey ... team captain ... 2004 team MVP. Personal: Full name is Freddie Lee Barnes...son of Clarissa Charles ... majoring in planned program ... born Dec. 6, 1986.



Barnes' Career Statistics

Year	Rec	Yards	Avg.	TD	Long
2005	Redshir	ted			
2006	20	203	10.1	2	31
2007	82	962	11.7	9	44
2008	40	355	8.9	0	22
Career	142	1,520	10.7	11	44

Career Bests

Receptions: 10 @ Buffalo (11/17/07), 10 vs. Buffalo (11/21/08)

Yards: 113 @ Buffalo (11/17/07)

TDs: 2, Twice

Long: 44 @ Buffalo (11/17/07)



Cody Basler





Linebacker

6-3 • 238 5-Senior Auburn, Mich. (Bay City Western)

2008: Had 42 tackles on the year ... played in all 12 games, making two starts ... had 11 tackles in a win at Toledo ... was named MAC East Division Defensive Player of the Week after recording six tackles,


an interception and a fumble recovery for a touchdown versus Wyoming. 2007: Played in all 13 games, making two starts ... had 32 tackles on the season ... had a season-best five tackles versus Boston College. 2006: Played in all 12 games, including a start against Akron ... totaled 10 tackles with six solo ... tallied a season-high three tackles against Eastern Michigan ... recorded two tackles against Wisconsin, including a 0.5 tackle for a loss ... picked up a pair of solo takedowns at Akron. 2005: Redshirt ... named defensive scout MVP for the Akron and Toledo games. High School: A 2005 graduate of Bay City Western High School ... earned three letters for the Warriors ... coached by Jim Eurich ... team captain ... All-State Dream Team member ... first-team All-Valley and All-City ... led his team to a 10-1 record his senior year and a 9-0 conference record ... also lettered in basketball and track. Personal: Full name is Cody Claude Basler ... son of John Basler and Joan Malecki ... majoring in exercise science ... born April 27, 1987.

Basler's Career Statistics							
Year	Solo	Asst.	Total	TFL	Sacks	<u>PBU</u>	
2005	Redsh	irt					
2006	6	4	10	0.5	0	0	
2007	14	16	30	3.0	1.5	2	
2008	14	28	42	2.0	0.5	<u>1</u>	
Career	34	48	82	5.5	2.0	3	

Career Bests

Tackles: 11 @ Toledo (11/28/08) **Sacks:** 1.0 @ Boston College (10/6/07)

TFL: 1.5 vs. Temple (9/22/07)





Ben Bojicic





Offensive Line

6-5 • 292 RS-Sophomore Farmington Hills, Mich. (Harrison)

2008: Played and started in all 12 games ... helped the Falcons' ground game average 134 yards a game

through 12 contests. 2007: Redshirted. High School: A 2007 graduate

of Harrison High School in Michigan ... a two-year letterwinner at HHS ... led the Hawks to a 2006 state runner-up finish ... named Outstanding Lineman in 2006 ... finished career with 140 tackles and 17 sacks on the defensive line ... a 2006 football team captain ... also lettered in basketball and tennis ... coached by Coach Herrington ... earned two academic awards. Personal: Full name is Benjamin Milutin Bojicic ... son of Branko and Trish Bojicic ... born Dec. 21, 1988 ... undecided on a major



Derek Brighton

84



Wide Receiver

6-0 • 196 RS-Junior Allen Park, Mich. (Allen Park)

2008: Played in seven games ... served as the team's holder on field goals and extra points. **2007:** Played in all 13 games, making two starts ... filling in for an injured Corey Partridge, he had a career-best seven

receptions for 67 yards versus Michigan State ... also serves as a holder on special teams ... completed one pass for six yards on a fourth-and-4 on a fake field goal attempt vs. Toledo. **2006**: Redshirted. **High School**: A 2006 graduate of Allen Park High School in Michigan ... a three-year letterwinner for the Jaguars ... member of the Detroit News Blue Chip Team (#21) ... named team MVP as a senior ... two-time all-conference team member ... recorded 34 receptions for 547 yards receiving, 647 yards rushing and a total of 18 touchdowns as a senior ... also recorded 81 tackles and two interceptions in 2005 ... also lettered in basketball and baseball ... coached by Tom Hoover. **Personal**: Full name is Derek John Brighton ... son of Gregg and Connie Brighton ... born on Nov. 15, 1987 ... majoring in physical education ... older brother, Bryan, currently plays football for Michigan State.

Brighton's Career Statistics

Year	Rec	Yards	Avg.	TD	Long
2006	Redshirte	ed	_		_
2007	10	97	9.7	0	18
2008	0	0	0.0	0	0
Career	10	97	9.7	0	18

Career Bests

Receptions: 7 @ Michigan State (9/8/07) **Yards:** 67 @ Michigan State (9/8/07)

 $\textbf{Touchdowns:}\ 0$

Long: 18 @ Michigan State (9/8/07)



Jahmal Brown





Defensive Back

5-10 • 193 Senior Cleveland, Ohio (Benedictine)

2008: Played and started in all 12 games ... was third on the team with 83 tackles ... had a career-high 14 tackles in a win at Pittsburgh ... also had double-digit tackles versus Northern Illinois, Ohio and

Buffalo ... had three pass breakups on the year. 2007: Started all 13 games ... was fifth on the team with 83 tackles ... had a season-best 12 tackles in a win at Kent State ... had at least five tackles in 11 of 13 contests ... had four pass breakups, including two versus Toledo. 2006: Played in all 12 games, starting the final 10 contests ... tallied 59 total tackles and two pass breakups on the year ... made an interception and returned it 12 yards at Ohio ... also racked up a season-high nine tackles against the Bobcats ... made eight tackles at Ohio State and at Akron ... recovered a fumble at Central Michigan. High School: A 2006 graduate of Benedictine High School ... a four-year letterwinner for the Bengals ... ranks third all-time in scoring at Benedictine with 252 points ... named Grange Insurance MVP of the Division III state championship game in 2004 ... member of the alldistrict team as a senior ... recorded 104 tackles, eight interceptions, 3,211 vards rushing and 41 touchdowns during junior and senior seasons ... also lettered in track ... coached by Arthur Bortnick. Personal: Full name is Jahmal Alonzo Brown ... son of Felicia Brown ... born on Feb. 8, 1988 ... majoring in exercise science.

	Brow	n's (Care	er Sta	atisti	ics
Year	Solo	Ast.	Total	TFL	Int	PBU
2006	33	26	59	1.0	1	2
2007	38	45	83	0.5	0	4
2008	47	36	83	3.5	0	3
Career	118	107	225	5.0	1	9

Career Bests

Tackles: 14 @ Pittsburgh (8/30/08) **Interceptions:** 1 @ Ohio (9/30/06) **TFL:** 2.0 @ Ohio (11/8/08)





Chris Bullock

33



Running Back

5-11 • 223 5-Senior Destrehan, La. (Destrehan)

2008: Was second on the team with 384 yards rushing ... also had 19 receptions on the year, including seven in a win at Pittsburgh ... had a season-best 61 yards on the ground in a win at Wyoming, where

he added two rushing scores. 2007: Played in 11 games ... had 281 yards on 64 carries, for a 4.4-yard average ... had 47 yards in a win at Minnesota ... had 56 yards on the ground in a win over Western Kentucky ... had 69 rushing yards versus Akron and 51 at Eastern Michigan, both Falcon wins. 2006: Played in 11 games, including five starts ... named Sporting News Freshman All-American after averaging 4.8 yards/carry with 769 yards on 160 carries ... also contributed 14 receptions for 119 yards ... rushed for four touchdowns on the year ... ran for 99 yards on 17 carries and caught three passes for 24 yards against Kent State ... rushed for 114 yards and a score at Ohio ... totaled 95 yards from scrimmage at Ohio State ... ran for another 99 yards with four catches for 39 yards against Eastern Michigan ... scarred Central Michigan for 91 yards rushing and a two-yard reception ... rumbled for a season-high 182 yards and two scores on the ground against Temple ... added four catches for 39 yards against the Owls. 2005: Redshirt ... named offensive scout team MVP against Akron. High School: A 2005 graduate of Destrehan High School ... 2004 second-team all-district ... earned three letters for the Wildcats ... coached by Steve Robicheaux ... team captain ... rushed for 1,440 total yards and 18 touchdowns his senior year ... also rushed for 1,350 total yards and 18 touchdowns his junior year ... honor roll member. Personal: Full name is Christopher Ryan Bullock ... son of Ronald and Cynthia Bullock ... majoring in planned program ... born Aug. 2, 1987.


\mathbf{B}_{1}	ulloc	k's C	aree	r Stati	istics
Year	Att	Yards	Avg.	TD	Long
2005	Redshi	rt			
2006	160	769	4.8	4	30
2007	64	281	4.4	0	24
2008	92	384	4.2	2	36
Career	316	1,434	4.5	6	36

Career Bests

Attempts: 29 @ Temple (10/28/06) **Yards:** 182 @ Temple (10/28/06)

TD: 2 @ Temple (10/28/06), Wyoming (9/27/08)

Long: 36 @ Pittsburgh (8/30/08)



Preston Burrell





Offensive Line

6-5 • 278 RS-Sophomore Holland, Mich. (East Grand Rapids)

2008: Squad member. **2007**: Redshirted. **High School**: A 2007 graduate of East Grand Rapids

High School in Michigan ... a three-year letterwinner ... led the 2006-07 Pioneers to a 13-1 record and the state title ... helped the Pioneers to the state final game ... also lettered in basketball ... coached by Peter Stursma. **Personal:** Full name is Harold Preston Burrell ... son of Harold and Martha Burrell ... born Nov. 7, 1988 ... has one sister, Jackie ... majoring in business ... mother played college basketball at Spring Arbor College.



Ryan Crow





Linebacker

6-1 • 215 Junior Findlay, Ohio (Arcadia)

2008: Squad member. **2007:** Squad member. **High School:** Is a 2006 graduate of Arcadia High School ... coached by Jim Kettner ... had 117 tackles and four sacks as a senior ... added 102 tackles and two

sacks his junior campaign ... was named to the 2006 All-Blue Team ... team captain. **Personal:** Full name -- Ryan Joseph Crow ... son of Jef and Peg Crow ... born Jan. 27, 1988 ... majoring in exercise science.

Jonathan Davis





Defensive Back

5-11 • 170 RS-Freshman Ravenna, Ohio (Ravenna)

2008: Redshirted. **High School:** Is a graduate of Ravenna High School ... coached by Jim Lunardi ... was the Ravens 2007 Offensive Player of the Year

... a first team All-Portage Trail Conference (PTC) his senior season ... was team captain ... earned four letters in track. **Personal:** Full name -- Jonathan Michael Davis ... born Sept. 10, 1989 ... son of Michael Coney and Stacy Davis ... father played football for the Miami RedHawks ... undecided in a major.

Neal Dahlman





Long Snapper

6-1 • 238
Junior
New Lenox, Ill.
(Providence Catholic)

2008: Played in all 12 games ... served as the team's long snapper on punt coverage ... had a tackle ver-

sus Miami. **2007**: Was the primary long snapper for the Falcon special teams on punts. **High School**: A 2007 graduate of Providence Catholic High School ... his team went 36-14 through four years of varsity football, including a state championship in 2004 ... had 157 tackles, three sacks and three interceptions his senior year ... earned All-State honorable mention as well as top honors in all-area and all-conference ... was a team captain ... also lettered in wrestling. **Personal**: Full name -- Neal Scott Dahlman ... born Jan. 10, 1989 ... son of Eric and Linda Dahlman ... majoring in business



Tyler Donahue

56



Offensive Line

6-6 • 292 RS-Junior Naperville, Ill. (Central)

2008: Played in all 12 games. **2007:** Played in 10 games ... helped the Falcon offense to rank fifth in scoring (30.2), second in pass offense (278.8) and fourth in total offense (402.5). **2006:** Redshirted.

High School: A 2006 graduate of Naperville Central High School in Illinois ... a two-year letterwinner for the Redhawks ... all-conference member as a senior ... led his team to the state quarterfinals as a junior ... coached by Joe Blunge. **Personal:** Full name is Tyler J. Donahue ... son of Michael and Kari Donahue ... born on April 26, 1988 ... majoring in visual communications and technology.

Winston Etheridge

|50



Defensive Line

6-2 • 254 RS-Freshman Cleveland, Ohio (Glenville)

2008: Redshirted. **High School:** Is a graduate of Glenville High School ... coached by Ted Ginn Sr. ... earned four letters. **Personal:** Full name --

Winston Tilman Etheridge III ... born April 6, 1989 ... son of Winston Etheridge and Deidra Mumford ... has two sisters ... majoring in sport management

Eugene Fells

42



Linebacker

6-1 • 233 RS-Junior Palatka, Fla. (Palatka)

2008: Played in 10 games ... had eight tackles and one tackle for loss ... had two tackles versus Minnesota. **2007:** Played in four games ... recorded his first career tackle at Michigan State. **2006:**

Redshirted. **High School:** A 2006 graduate of Palatka High School in Florida ... a three-year letterwinner for the Panthers ... named second team all-state in 2005 ... recorded 143 tackles as a senior and 110 tackles as a junior ... averaged 10 solo tackles a game as a senior ... selected to participate in the 2006 Shrine Game ... coached by Wilson Edwards ... an honor roll student. **Personal:** Full name is Eugene Fells III ... son of Eugene Jr. and Lisa Fells ... born May 5, 1988 ... majoring in liberal studies ... cousin, Willie Fells, plays for the Calgary Stampeders of the CFL ... attended the same high school as former Falcon Charles Sharon.



Giovanni Fillari





Defensive Back

5-11 • 205 Senior San Francisco, Calif. (Archbishop Biordan)

2008: Squad member. **2007:** Played in two games. **High School:** Is a 2005 graduate of Archbishop

Biordan High School ... recorded 85 tackles, seven forced fumbles, one interception and one touchdown his senior season ... had 90 tackles and four forced fumbles his junior season ... was named defensive Team MVP in 2004 ... also lettered in track & field. **Personal:** Full name -- Giovanni Salvatore Fillari ... son of Salvatore and Cynthia Fillari ... born May 21, 1987 ... is majoring in telecommunications.

Tim German





Offensive Line

6-5 • 300 RS-Freshman Newark, Ohio (Licking Valley)

High School: Is a graduate of Licking Valley High School ... was a two-time All-Ohio member (2006-07) ... led his team to a state runner-up finish his senior season ... team captain ... coached by Randy

Baughman. **Personal:** Full name -- Timothy Daniel German ... born Sept. 21, 1989 ... son of Robert and Mary German ... has two brothers ... majoring in criminal justice

Willie Geter





Running Back

5-7 • 167 Junior Miami, Fla. (Monsignor Pace)

2008: Played in eight games, making one start ... in that one start he ran for 160 yards on 12 carries, including a 70-yard touchdown run versus Toledo ... averaged 6.7 yards a carry throughout the year ...

finished the season with 301 rushing yards and 96 receiving yards on 10 catches ... had 111 combined yards in a win at Wyoming. 2007: Played in 12 games, starting four ... had 432 yards on 71 carries ... had a 6.1 yard average per rush, which ranks fifth all-time in the BGSU record books ... was named MAC East Offensive Player of the Week after rushing for 203 yards on 22 carries and one touchdown in a 31-20 win at Kent State ... had 90 yards on the ground versus Ohio ... also had 37 receptions for 296 yards. High School: A 2007 graduate of Monsignor Pace High School in Florida ... a four-year letterwinner ... an All-Dade County selection as both a junior and senior ... named to the all-state honorable mention list in 2005 while earning first-team honors in 2006 ... helped the Spartans to a

state championship in 2003, the regional finals in 2004, district runner-up in 2005 and a district championship in 2006 ... scored 18 TD's in 2006 ... captained team ... coached by Coach Zaccheo ... a state qualifier in 100 vard dash (10.6). Personal: Full name is Willie Lee Geter ... son of Terrill Stampley and Angela Geter-Stampley ... born October 26, 1988 ... has one brother, Lambientus Wright and two sisters, Tierra and Tamiah ... cousin Melvin Murphy is a former student-athlete at Arizona State.



Geter's Career Statistics

<u>Year</u>	Att	<u>Yards</u>	Avg.	<u>TD</u>	Long
2007	71	432	6.1	1	50
2008	45	301	6.7	1	70
Career	116	733	6.3	2	70

Career Bests

Attempts: 22 @ Kent State (10/20/07)

Yards: 203 @ Kent State (10/20/07)

Touchdowns: 1 @ Kent State (10/20/07), @ Toledo (11/28/08)

Long: 70 @ Toledo (11/28/08)



Adrian Hodges






Wide Receiver

5-11 • 183 RS-Sophomore Jacksonville, Fla. (First Coast)

2008: Played in nine games, starting one ... had five receptions for 61 yards on the season ... had a 46-yard touchdown versus Eastern Michigan, his first career catch. **2007:** Redshirted **High School:**

A 2007 graduate of First Coast High School in Florida ... a two-year letterwinner ... named 2006 Receiver of the Year ... helped the Buccaneers to a 9-2 record and district championship in 2006 ... recorded 45 catches

for 725 yards and six TD's as a senior ... led the Buccaneers to two playoff appearances in 2005 and 2006 ... a football team captain ... coached by Marty Lee ... also earned four varsity letters for basketball ... a basketball team captain. Personal: Full name is Adrian Jayvontae Hodges ... son of Donald Hodges and Annette King ... born Sept. 22, 1988 ... majoring in liberal studies ... has two brothers, Javon and Antonio Hodges and two sisters, Jessica Hodges and Alexis Edmonds.



Tony Hunter

16



Quarterback

6-1 • 227 5-Senior Coshocton, Ohio (River View)

2008: Played in one game. **2007:** Squad member. **2006:** Squad member. **2005:** Redshirt. **High School:** A 2005 graduate of River View High School ... a three-year letterwinner for the Black

Bears ... named 2004 Team MVP ... also earned a spot on the All-Eastern District and Honorable Mention All-Ohio teams in 2002 ... coached by Jeff Cook. **Personal**: Full name is Tony James Hunter ... son of Richard Hunter and Lainic Brillhart...born March 8, 1987... majoring in applied economics

Hodges' Career Statistics Year Rec Yards Avg. TD Long

ı	<u>rear</u>	<u> </u>	Yaras	Avg.	10	Lon
	2007	Redsh	irted	J		
	2008	5	61	12.2	1	46
	Career	5	61	12.2	1	46


Career Bests

Receptions: 2 @ Ohio (11/8/08) Yards: 46, Eastern Michigan (10/4/08) Touchdowns: 1, Eastern Michigan (10/4/08) Long: 46. Eastern Michigan (10/4/08)



Ray Hutson

2




Wide Receiver

6-2 • 290 RS-Sophomore Detroit, Mich. (Detroit Urban Lutheran)

2008: Played in 10 games ... made four receptions for 16 yards on the season ... had two catches in a

win at Pittsburgh. **2007:** Redshirted. **High School:** A 2007 graduate of Detroit Urban Lutheran High School in Michigan ... a four-year letterwinner ... twice named to the all-league, all-catholic, and all-state teams in 2005 and 2006 ... named a 2006 Blue Chip ... a football captain ... also earned

three letters in basketball and was a team captain ... coached by James Ferguson ... named all-league and allcatholic in basketball ... an all-state sprinter in the 400meter event ... Vice President of the National Honors Society. Personal: Full name is Raymond Deronne Hutson ... son of Ray Hutson Sr. and Angelica Bright ... born July 19, 1989 ... majoring in accounting ... has one brother, Devonne, and two sisters, Mileaka and Krystyl ... cousin Nick Sutton is a former Wisconsin football player.



Nick Iovinelli

26




Punter

6-0 • 184 5-Senior Berwyn, Ill. (Lisle) (Harper)

2008: Third-team All-MAC ... averaged 40.4 yards a punt ... had seven punts of over 50 yards and another 12 that landed inside the opponent's 20

yard line ... had a 79-yard punt versus Pittsburgh ... had a 61-yard punt versus Miami. 2007: Played in 12 games ... missed the Eastern Michigan game because the Falcons were never forced to punt ... averaged 38.4 yards a punt, placing 12 of his 53 kicks inside the 20 yard line ... had two punts of 50-plus yards and forced 12 fair catches. Prior to BGSU: Attended Harper College ... named first-team all-region punter ... averaged 36.6 yards per punt ... also made 29-of-32 PAT and three field goals. High School: A 2005 graduate of Lisle Senior High School ... a three-year letterman ... a two-time Interstate-8 All-Conference selec-

tion ... named to Edgy Tim preseason all-state list by rivals.com ... named 2005 Sun-Times All-Area special mention and Suburban Reporter first-team all-area ... lettered twice in basketball ... started all 32 games as a senior ... participated in the Interstate-8 All-Star game. Personal: Full name is Nicholas John Iovinelli ... son of Peter and Donna Iovinelli ... born Sept. 29, 1986 ... majoring in business ... has one sister, Angela ... father played football at Morton College.



Hutson's Career Statistics

Year	Rec	Yards	Avg.	TD	Long
2007	Redshir	rted	Ü		Ü
2008	4	16	4.0	0	6
Career	4	16	4.0	0	6

Career Bests

Receptions: 2 @ Pittsburgh (8/30/08) **Yards:** 6, Eastern Michigan (10/4/08)

Touchdowns: N/A

Long: 6, Eastern Michigan (10/4/08)

Iovinelli's Career Statistics

Year	No.	Yds.	Avg.	Long	I20
2007	53	2,035	38.4	55	12
2008	47	1,900	40.4	79	12
Career	100	3,935	39.4	79	24

Career Bests

Punts: 8 @ Pittsburgh (8/30/08) Yards: 361 @ Pittsburgh (8/30/08) Long: 79 @ Pittsburgh (8/30/08)



Brandon Jackson

43



Defensive Line

6-2 • 243 Senior Collierville, Tenn. (Briarchrist Christian)

2008: Played in two games. **2007:** Played in two games ... recorded a career high two tackles at Bos-

ton College. 2006: Played in five games ... made a solo tackle against Eastern Michigan. High School: A 2006 graduate of Briarchrist Christian High School in Tennessee ... a three-year letterwinner for the Saints ... led Briarcrest to a state championship in 2004 with 64 tackles in just six games ... member of the first-team all-state three straight seasons ... played in the Max Emfinger 2006 All-American Bowl Game Classic ... named MVP of the wrestling team and also lettered in track ... coached by Joe Hamstra. Personal: Full name is Brandon Quinton Jackson ... son of Thomas and Pinkie Jackson ... born on Aug. 23, 1989 ... majoring in aviation.

DeMark Jenkins

81



Tight End

6-3 • 202 RS-Freshman Gary, Ind. (West Side)

2008: Redshirted. **High School:** Is a graduate of West Side High School ... coached by Eugene Johnson ... team captain ... named all-state honorable mention in 2007 ... earned all-conference in 2007

... also lettered in baseball and basketball. **Personal:** Full name -- DeMark Lee Jenkins ... born on June 6, 1989 ... son of Donald Jenkins and Debbie Thurman ... has four sisters ... undecided in a major.

Andrew Johnson

98




Defensive Line

6-3 • 257 RS-Sophomore Detroit, Mich. (Southeastern)

2008: Played in 11 games, making one start ... had 15 tackles, three sacks and four tackles for loss on the year ... blocked a field goal versus Kent State

... had three tackles and a sack versus Buffalo ... had two tackles and a sack versus Boise State. **2007**: Redshirted. **High School:** A 2007 graduate of Southeastern High School in Michigan ... a three-year letterwinner for the Jungleers ... honored as a first team all-league and all-metro

squad member following his senior season ... also received honorable mention All-Michigan in 2006 ... also lettered in basketball as an All-Michigan performer on the hard wood ... captained the football team in 2006 ... coached by Donshell English. **Personal:** Full name is Andrew Johnson, IV ... son of Andrew and Mia Johnson ... born June 2, 1989 ... has two sisters, Amber and Autumn.



Johnson's Career Statistics

Year	Solo	Ast.	Total	TFL	Sacks	PBU
2007	Redshi	rted				
2008	5	10	15	4.0	3.0	0
Career	5	10	15	4.0	3.0	0

Career Bests

Tackles: 3, Buffalo (11/21/08) Sacks: 1.0, Three Times TFL: 1.0, Four Times



Justus Jones





Wide Receiver

6-2 • 195 RS-Sophomore Chino Hills, Cailf. (Ontario Christian)

2008: Squad member. **High School:** Is a 2007 graduate of Ontario Christian High School ... team went 28-3 in three seasons with the Knights ... also

lettered in basketball and baseball. Personal: Full name -- Justus Timothy Jones ... born July 25, 1989 ... son of Tim and Sandra Jones ... is majoring in education.

Robert Lorenzi





Defensive Back

5-9 • 170 RS-Junior Concord, Calif. (Clayton Valley) (Laney)

2008: Redshirted. **Junior College:** Spent two seasons at Laney College ... had 14 interceptions in two seasons ... earned first team all-conference in 2007. **High School:** Is a 2006 graduate of Clayton Valley High School ... earned first team all-conference (BVAL) in his senior season. **Personal:** Full name -- Robert Ray Lorenzi ... born July 10, 1988 ... son of Ricco Lorenzi and Sylvia Lindstrom ... majoring in human development.



P.J. Mahone






Defensive Back

5-11 • 195 Senior Elyria, Ohio (Elyria)

2008: Played and started in all 12 games ... led the team with 95 tackles ... was second on the team with three interceptions and third with seven pass breakups ... had a career-high 14 tackles versus Eastern

Michigan ... had 10 tackles versus Northern Illinois, Buffalo and Toledo ... had three pass breakups versus Kent State ... had interceptions versus NIU, Kent State and Toledo. 2007: Second-team All-MAC ... Played in 12 games, making six starts ... was third on the team with 90 tackles ... led the MAC with seven interceptions ... had 220 yards worth of return yards in those interceptions, a 31.2 yard average ... had two interceptions in three different games (Western Kentucky, Akron and Toledo), all BGSU wins ... was named MAC Defensive Player of the Week twice, following a 10tackle, two-interception performance versus Akron and Toledo... forced two fumbles ... had five games with double-digit tackle performances ... had a career-best 12 tackles versus Ohio ... his seven interceptions are tied for third in school history, while his 220 return yards are the most in the BGSU record books. 2006: Played in nine games including two starts ... made first collegiate start against Wisconsin ... had a career high 11 tackles with eight solo against Wisconsin ... had at least three tackles against Buffalo (6), Temple (3), Miami (3) and Toledo (3) ... recorded a tackle for a one-yard loss against Miami ... broke up passes against Buffalo and Miami. High School: A 2006 graduate of Elyria High School ... a three-year letterwinner for the Pioneers ... named all-district, Offensive Player of the Year, All-County Player of the Year and MVP of the Pioneer Conference as a senior ... racked up 1,374 yards rushing and 760 yards receiving with 30 touchdowns in 2005 ... also a three-year letterwinner for the baseball squad ... coached by Mark Solis. Personal: Full name is James Edward Mahone ... son of James and Lisa Mahone ... born July 23, 1988 ... majoring in liberal studies



Mahone's Career Statistics

Year	Solo	Ast.	Total	TFL	Int.	PBU	Ī
2006	20	11	31	1.5	0	2	
2007	51	39	90	2.0	7	4	
2008	53	42	95	0.0	3	7	
Career	124	92	216	3.5	10	13	

Career Bests

Tackles: 14, Eastern Michigan (10/4/08)

TFL: 1.0, Several Times **Interceptions:** 2, Three times



Angelo Magnone





Defensive Line

6-3 • 241 RS-Junior Steubenville, Ohio (Steubenville)

2008: Played in all 12 games ... had 27 tackles, one sack, five quarterback hurries and one fumble recovery ... recovered a fumble in the win at Pitts-

burgh ... had seven tackles versus Minnesota ... had three tackles and a sack versus Ohio. **2007**: Played in all 13 games, making five starts ... recorded 30 tackles, 3.5 for loss on the year ... had a career-best six tackles versus Western Kentucky and Akron, both Falcon wins ... was second on the team with 3.0 sacks ... forced and recovered a fumble in a win over Akron. **2006**: Redshirt. **High School**: A 2006 graduate of Steubenville High School ... a three-year letterwinner for the Big Red ... led Steubenville to

a perfect season and state championship as a senior ... also a member of the first team all-conference, all-eastern district and allstate in 2005 ... named Division III Defensive Player of the Year ... recorded 110 tackles and seven sacks during senior season ... coached by Reno Saccoccia. Personal: Full name is Angelo Matteo Magnone ... son of Albert and Caroline Magnone ... born on Aug. 24, 1987 ... brother, Vince plays football at Robert Morris University ... majoring in interpersonal communications



Magnone's Career Statistics

Year	Solo	Ast.	Total	TFL	Sacks	FF
2006	Redshi	rt				
2007	22	8	30	3.5	3.0	1
2008	12	15	27	2.0	1.0	0
Career	34	23	57	5.5	4.0	1

Career Bests

Tackles: 7, Minnesota (9/6/08) TFL: 1.0, Several Times Sacks: 1.0, Several Times

Calvin Marshall





Defensive Back

5-11 • 196 RS-Junior Miramar, Fla. (Dillard)

2008: Played in all 12 games, recording four tackles. **2007:** Played in 10 games ... totaled eight tackles ... recorded a career high seven tackles at Kent State, including three solo tackles. **2006:** Redshirt.

High School: A 2006 graduate of Dillard High School in Florida ... a two-year letterwinner for the Panthers ... member of the all-county and all-state teams ... recorded seven interceptions, 68 tackles and two touchdowns. **Personal**: Full name is Calvin John Marshall ... son of Daryl and Desiree Holliday ... born July 16, 1988 ... majoring in sport management

Marshall's Career Statistics

Year	Solo	Ast.	Total	TFL	FF	PBU
2006	Redshir	ted				
2007	3	5	8	0.0	0	0
2008	0	4	4	0.0	0	0
Career	3	9	12	0.0	0	0

Career Bests

Tackles: 7 @ Kent State (10/20/07)

Casey McHugh





Offensive Line

6-6 • 275 RS-Junior San Francisco, Calif. (Archbishop Riordan) (City College of San Francisco)

2008: Redshirted. Junior College: Spent two seasons at the City College of San Francisco ... earned honorable mention all-league in his sophomore season. High School: Is a 2006 graduate of Archbishop Riordan High School ... earned two letters for head coach Frank Oross ... was a team captain ... earned first team all-league (WCAL) his senior season ... was named the team's Most Outstanding Lineman his senior campaign ... also lettered in track. Personal: Full name -- Casey Michael McHugh ... born Aug. 26, 1987 ... son of Michael and Renee McHugh ... has one sister ... is majoring in liberal studies



Brady Minturn

70



Offensive Line

6-4 • 290 5-Senior Loveland, Ohio (Loveland)

2008: Played and started in all 12 games ... helped the Falcons' ground game average 134 yards a game through 12 contests. **2007:** Played in all 13 games, starting in the GMAC Bowl ... helped the Falcon

offense to rank fifth in scoring (30.2), second in pass offense (278.8) and fourth in total offense (402.5). **2006**: Played in all twelve games including three starts ... made first collegiate start against Eastern Michigan ... had a career high six tackles against the Eagles ... had two solo tackles at Ohio and Ohio State ... recorded a sack at Ohio for three yards ... registered a pass break up at Central Michigan. **2005**: Redshirted. **High School**: Is a 2005 graduate of Loveland High School ... earned three letters for the

Tigers ... coached by Chuck Warden ... led the team with 72 tackles his senior year... team captain ... participated in the East/ West All-Star game and The Grange Insurance North/South All-Star game ... second-team All-State. .. voted by the Ohio Coaches Association as one of the top 26 players in the state his junior year. Personal: Full name is Brady K. Minturn ... son of Bob Minturn and Margie Potts ... born Oct. 25, 1986 ... majoring in marketing



Keith Morgan

32



Defensive Back

6-0 • 195 Sophomore Bellefontaine, Ohio (Bellefontaine)

2008: Played in eight games ... recorded 12 tackles ... had four tackles versus Wyoming in his first career collegiate game ... had two tackles versus

Buffalo and Toledo. **High School:** Is a graduate of Bellefontaine High School ... was named the Central Buckeye Conference (CBC) MVP his senior season, scoring 23 touchdowns ... also earned first team All-Ohio honors his senior campaign ... as a junior he had 17 scores and chipped in with five interceptions, earning first team honors on the CBC and All-District squads ... also lettered in track ... team captain ... coached by Jason Brown. **Personal:** Full name -- Keith Antoine Morgan ... born Dec. 24, 1989 ... son of Brian and Cheriesse Morgan ... has three brothers and one sister ... majoring in sport management



Aaron Pankratz

14



Quarterback

6-6 • 220 RS-Freshman Sagamore Hills, Ohio (Nordonia)

2008: Redshirted. **High School:** Is a graduate of Nordonia High School ... coached by Jason Hall ... as a senior threw for 2,200 yards and 27 touchdowns ... was the North East Ohio Conference

(NEOC) River Division Offensive MVP ... First Team NEOC ... Akron Beacon Journal first team All-Conference ... Cable 9 Player of the Year ... also led his team to an 11-2 overall record and a first place finish in the NEOC as a senior ... was team captain ... also earned two letters in basketball. **Personal:** Full name -- Aaron Robert Pankratz ... born Feb. 1, 1990 ... son of Robert and Jodi Pankratz ... has one brother ... majoring in arts and sciences.

Lewis Parks

36



Tight End


6-1 • 232 RS-Junior Fayetteville, Ga. (Starr's Mill)

2008: Played in 11 games ... served on special teams for most of the season. **2007:** Played in one game, seeing action against Western Kentucky. **2006:**

Redshirt. **High School:** A 2006 graduate of Starr's Mill High School in Georgia ... a three-year letterwinner for the Panthers ... named to the first team all-region and all-county as a senior ... recorded four receptions for 95 yards and two touchdowns in 2005 ... also a three-year letterwinner in track ... coached by Mike Earwood. **Personal:** Full name is Lewis Anthony Parks ... son of Stephen and Sandra Parks ... born on March 12, 1988 ... majoring in exercise science

Jerrell Parks

32



Defensive Back

5-9 • 180 RS-Sophomore Chicago, Ill. (King)

2008: Squad member. **2007:** Squad member. **High School:** Is a 2007 graduate of King High School ... coached by Lonnie Williams ... had 58 tackles, 12 pass breakups and five interceptions as a senior

... added 42 tackles, 11 pass breakups and three interceptions as a junior ... ranked as one of the top-50 players in Illinois by rivals.com ... team captain ... also lettered in track. **Personal:** Full name -- Jerrell Marcus Parks ... son of Mercedes Parks ... born July 6, 1989 ... majoring in sport management.

Jerry Phillips

48



Kicker

6-1 • 195 RS-Freshman Green Springs, Ohio (Clyde)


2008: Redshirted. **High School:** Is a graduate of Clyde High School ... kicked for head coach Marc Gibson ... team went 38-10 in his four years as the

team's kicker ... senior season made 7-of-10 field goals and 49-of-55 extra points ...first team All-Ohio ... was first team All-Sandusky Bay Conference ... was also first team All-Toledo Blade and Northwest District ... team captain. **Personal:** Full name -- Gerald Jeffrey Phillips ... born Dec. 1, 1989 ... son of Jeff Phillips and Peggy Lieske ... has one brother ... majoring in computer science.



Tyrone Pronty

8



Wide Receiver

6-0 • 184 Senior Maple Heights, Ohio (Maple Heights)

2008: Played in all 12 games, making one start ... had 29 receptions for 197 yards on the season ... had a career-best day of six receptions for 74 yards

versus Boise State ... had two catches for 24 yards and a touchdown versus Toledo ... also made four tackles on special teams and had seven kick returns for 139 yards. 2007: Played in all 13 games, making six starts ... finished with 19 receptions for 165 yards and two touchdowns ... had touchdowns in back-to-back games versus Michigan State and Temple ... had a career-high four catches versus Western Kentucky. 2006: Played in five games starting one ... made first collegiate start against Temple ... caught one pass against Temple for a season-long 10 yards ... caught a season high two passes against Akron and returned five kicks for a combined

98 yards ... caught another pass against Miami ... had 97 yards of offense with 90 kick return yards against Toledo ... picked up 214 all-purpose yards with 177 kick return yards. High School: A 2006 graduate of Maple Heights High School ... a two-year letterwinner for the Mustangs ... led Maple Heights to back-toback-to-back conference championships ... honorable mention all-conference in 2005 ... team captain as a senior ... also lettered in track ... coached by Jeff Rotsky. Personal: Full name is Tyrone Ridge Pronty ... son of Philip an Paulette Bossie ... born on Nov. 5, 1987 ... majoring in visual communication technology.



Pronty's Career Statistics

Year	Rec	Yards	Avg.	TD	Long
2006	5	37	7.4	0	10
2007	19	165	8.7	2	23
2008	29	197	6.8	1	32
Career	24	202	8.4	2	23

Career Bests

Receptions: 6 @ Boise State (9/13/08) Yards: 74 @ Boise State (9/13/08) Touchdowns: 1, Three Times

Marquese Quiles





Defensive Back

6-0 • 170 RS-Freshman Sugar Hill, Ga. (North Gwinnett)

2008: Redshirted. **High School:** Is a graduate of North Gwinnett High School ... team went 24-4 his last two seasons ... had seven interceptions his senior season ... blocked 10 kicks in his junior and

senior season ... named to the 2007 Gwinnett Touchdown Club All-Star Team ... also lettered in track and wrestling. **Personal:** Full name -- Marquese James Quiles ... born Aug. 8, 1990 ... son of William and Barbara Quiles ... has two brothers ... currently undecided in a major.

Jason Rice





Running Back

5-11 • 188 RS-Sophomore Dublin, Ohio (Dublin Scioto)

2008: Played in 10 games, making two starts ... saw his first action on offense versus Kent State where he had eight carries for 91 yards and a touchdown, while throwing one pass for 42 yards ... finished

the year with 16 carries for 107 yards and one score ... also had 13 special team tackles, including five versus Kent State. **High School:** Is a 2006 graduate of Dublin Scioto High School ... team went 29-9 in his three years in varsity ... team made the state semifinals as a sophomore ... ran for 1,300 yards and 21 touchdowns as a senior. **Personal:** Full name -- Jason Michael Rice ... son of Tom and Joanie Rice ... born May 17, 1987 ...majoring in education.



Nick Rieke





Tight End

6-4 • 270 RS-Junior Crystal Lake, Ill. (Crystal Lake South)

2008: Played in two games. **2007:** Played in 12 games ... a key contributor to special teams. **2006:** Redshirt. **High School:** A 2006 graduate of Crystal

Lake South High School in Illinois ... a two-year letterwinner for the Gators ... all-conference quarterback as a junior and senior ... led the Gators to the state semifinals in 2005 and quarterfinals in 2004 ... also lettered in basketball ... coached by Jim Stuglis. **Personal**: Full name is Nicholas Russell Rieke ... son of Russell and Marykay Rieke ... born on Aug. 24, 1987 ... majoring in liberal studies

Chip Robinson

71



Offensive Line

6-6 • 340 RS-Freshman Middletown, Ohio (Middletown)

2008: Redshirted. **High School:** Is a graduate of Middletown High School ... earned all-state honors in both his junior and senior seasons ... offensive team MVP in 2007 ... also lettered in basketball and

track ... coached by Dick Martin and Ron Johnson ... team captain. **Personal:** Full name -- Charles Gregory Robinson ... born Aug. 11, 1989 ... son of Lenny Robinson and Beth Marchant ... has two brothers ... majoring in sport management.

Lane Robilotto





Defensive Back

6-1 • 176 RS-Freshman Painesville, Ohio (Riverside)

2008: Redshirted. **High School:** Graduated from Riverside High School in December of 2007 ... earned all-state honors his senior season, recording 50 tackles and five interceptions ... had seven inter-

ceptions as a junior, once again, earning all-state honors ... also lettered in basketball ... team captain ... coached by Matt Jordan and Ryan Wolfe. **Personal:** Full name -- Lane Rapheal Robilotto ... born Feb. 24, 1990 ... son of Rich and Tracey Robilotto ... father played hockey at Clarkson University ... has one sister ... plans to major in international business.

Craig Rutherford





Long Snapper

6-0 • 212 Senior Luckey, Ohio (Eastwood)

2008: Played in all 12 games ... served as the team's long snapper on field goals and extra points. **2007:** Played in 11 games ... served as the team's long snapper on field goal and extra-point attempts.

2006: Saw limited action at long snapper. **High School**: A 2006 graduate of Eastwood High School ... also lettered in basketball and track ... helped lead the Eagles to four straight league titles with a combined record of 36-9 ... was also a team captain. **Personal:** Full name is Craig Lee Rutherford ... son of Jerry and Cindy Rutherford ... born Aug. 6, 1987 ... majoring in education.



Jerett Sanderson

4




Linebacker

6-0 • 195 Senior Long Branch, N.J. (Fork Union Military)

2008: Played and started in all 12 games ... was his first year as a linebacker after spending the first two

seasons at the safety position ... had 68 tackles on the year ... chipped in with two interceptions and eight pass breakups ... had interceptions versus Wyoming and Kent State, both BGSU wins ... had 10 tackles versus Akron. 2007: Played and started in seven games ... had 34 tackles, 1.0 for loss ... had a season-best eight tackles at Miami ... had seven stops in a win at Minnesota ... had six tackles at Michigan State. 2006: Played in and started all 12 games ... made first collegiate start against Wisconsin ... assisted on a season-high 10 of his 13 tackles against the Badgers ... had 12 tackles against Buffalo ... recorded one solo tackle, one fumble recovery for nine yards and a touchdown and two interceptions against Florida International, earned MAC Player of the Week honors ... recorded three tackles and a pass break-up against Ohio ... had four solo and two assisted tackles at Ohio State ... had five tackles and an interception against Eastern Michigan ... forced a fumble, broke up a pass and had four tackles at Central Michigan ... recorded four tackles at Temple and six tackles at Akron ... recorded two tackles against Miami and 13 against Toledo. High School: A 2005 graduate of Long Branch High School in New Jersey ... a two-year letter winner for the Wave ... named First-Team All-Shore in 2005 ... recorded 75 tackles ... had two interceptions with one returned for a touchdown ... caught 10 passes ... recorded four TD's his senior year ... helped lead the Wave to the 2004 state finals and to the 2005 State semifinals ... also ran track earning first team all-shore honors in 2005 ... played WR and CB at Fork Union Military Academy ... coached by John Shuman. Personal: Full name is Jerett Martel Sanderson ... son of Elvis and Sherrie Ann Linton-Sanderson ... born Jan. 3. 1987 ... majoring in liberal studies.



Sanderson's Career Statistics

Year	Solo	Ast.	Total	TFL	Int.	PU
2006	34	39	73	0.0	3	2
2007	15	19	34	1.0	0	0
2008	41	27	68	1.5	2	8
Career	90	85	175	2.5	5	10

Career Bests

Tackles: 13 @ Toledo (11/2/06)

Interceptions: 2 at Florida International (9/16/06) **Tackles for loss:** 1.0 @ Minnesota (9/1/07)



Jimmy Scheidler





Tight End

6-4 • 243 5-Senior Indianapolis, Ind. (Bishop Chatard)

2008: Played in all 12 games ... led all MAC tight ends with seven touchdown receptions ... had 17 catches for 150 yards on the season ... was named


MAC Offensive Player of the Week, recording two touchdowns in the win at Pittsburgh ... caught a touchdown at Boise State ... had a careerhigh four receptions for 47 yards and a score versus Kent State ... had a three-game touchdown streak (Eastern Michigan, Akron and Miami) ... was named Academic All-MAC. 2007: Played in all 13 games, including the GMAC Bowl ... major part of the Falcon special teams ... returned one kick for 12 yards versus Miami ... made his first career reception versus Eastern Michigan. 2006: Played in all 12 games, starting two. .. made his first career start against Central Michigan. 2005: Redshirted ... named offensive scout team player of the week for both the Ball State and the Miami games ... named co-offensive scout team player of the week for both the Wisconsin and Toledo games. High School: A 2005 graduate of Bishop Chatard High School ... earned three letters for the Trojans ... coached by Vince Lorenzano ... helped lead his team to back-to-back-toback state championships in 2001, 2002 and 2003, and to the semi-state in 2004 ... recorded 16 receptions and 307 yards his senior year ... named his senior year to the Indianapolis Star Super Team, the Bloomington Herald First Team All-State, and the Indiana Football Coaches Association Senior 3A All-State and All-State Academic teams ... team captain ... National Honor Society member ... also played on state champion and semi-state basketball teams ... lettered in basketball and lacrosse. Personal: Full name is James Patrick Scheidler ... son of John and Jamie Scheidler ... majoring in pre-law ... born July 9, 1986 ... father played tight end at Ball State during 1972-1975 seasons.

Scheidler's Career Statistics							
Year	Rec	Yards	Avg.	TD	Long		
2005	Redshir	Redshirted					
2006	0	0	0.0	0	0		
2007	1	-4	-4.0	0	-4		
<u>2008</u>	17	150	8.8	7	<u>22</u>		
Career	18	146	8.1	7	22		

Career Bests

Receptions: 4, Kent State (1/1/08) **Yards:** 47, Kent State (1/1/08)

Touchdowns: 2 @ Pittsburgh (8/30/08)





Chris Scheidt





Wide Receiver

6-0 • 186 Junior Harrison, Ohio (William Henry Harrison)

2008: Squad member. **2007:** Squad member. **High School:** Is a 2007 graduate of William Henry Har-

rison High School ... had 32 receptions for 430 yards as a senior ... named team's top wide receiver and defensive back in 2006 ... had a school record eight intereceptions as a senior. **Personal:** Full name -- Chris Franz Scheidt ... born Nov. 8, 1988 ... son of Frank and Debbie Scheidt ... majoring in liberal studies.

James Schneider





Linebacker

6-0 • 221 Senior Topeka, Kan. (Haydin) (Butler Community College)

2008: Played in four games making six tackles ... had three tackles at Akron, a career-high. **High School:** Is a 2006 graduate of Haydin High School

... team won 46 games in four years ... was team defensive MVP in 2005 ... team captain. **Personal:** Full name -- James Reynolds Schneider ... born Dec. 1, 1987 ... son of Charles and Mary Schneider ... majoring in liberal studies.



Tyler Sheehan

13



Quarterback

6-4 • 227 Senior Cincinnati, Ohio (LaSalle)

2008: Played and started in all 12 games ... threw for 2,610 yards and 20 touchdowns, completing 66.8 percent of his passes, second-highest in

school history ... also ran for 237 yards and a team-high seven touchdowns ... he even caught a 22-yard touchdown versus Ohio ... was named MAC Offensive Player of the Week after throwing for 287 yards and two touchdowns versus Wyoming and two weeks later earned the award again after throwing 239 yards and three scores ... threw for at least 200 yards in nine games ... threw 400 passes on the year, sixth highest in school history ... completed 267 of those passes, fifth highest in the BGSU record books ... his 20 touchdown passes are seventh in the BGSU record books ... was involved in 505 total plays which is sixth highest at BGSU ... had 109 yards on the ground, a career-high, in a win versus Kent State ... two weeks later had two rushing touchdowns and 70 yards versus Buffalo. 2007: Thirdteam All-MAC ... Started all 13 games ... completed 303-of-476 passes for 3,264 yards and 23 touchdowns ... only the fourth Falcon quarterback all-time to throw for 3,000 yards in a season ... his 476 pass attempts are the second most in school history ... his 303 completions are third all-time ... his passing yards are tied for third and his 23 touchdowns are fifth alltime ... was named MAC Offensive Player of the Week three times, most of anyone in the conference ... in his first career start he had 388 yards passing with two touchdowns and caught a 24-yard touchdown in a 32-31 overtime win over Minnesota ... was 32-of-50 for 295 yards at Michigan State ...threw for 351 yards and four touchdowns versus Temple ... threw three touchdowns in a win over Toledo ... also had 127 yards on the ground and three scores ... was responsible for 28 touchdowns ... was the only quarterback in the nation to have two receiving touchdowns ... threw just two interceptions in his last seven games (224 passes) ... threw for 200-plus yards and was responsible for at least two touchdowns in 10 of 12 games ... participated in 543 plays, third all-time in school history. 2006: Played in four games ... finished the season with a 72.39 passing efficiency ... completed 23-of-43 passes for 192 yards ... completed 8-of-14 passes for 64 yards against Kent State ... recorded one tackle against KSU ... threw for a career high 95 yards against Temple ... threw for 33 yards against Toledo with a season long pass of 21 yards. High School: A 2006 graduate of LaSalle High School ... a three-year letterwinner for the Lancers ... named team MVP, all-conference and conference Quarterback of the Year following his senior season ... also given honorable mention all-city, all-district and All-Southwest Ohio in 2005 ... also a two-time letterwinner for the Lancers baseball squad ... coached by Tom Grippa. Personal: Full name is Tyler Allen Sheehan ... son of Dale and Rosalyn Sheehan ... born on Nov. 17, 1987 ... father played football at Wooster ... majoring in sociology.



Sheehan's Career Statistics Year Comp. Att. Pct. Yards TD Int. Long 2006 23 43 53.5 192 0 4 21

2006 23 43 192 53.5 21 2007 303 476 63.7 3,264 23 11 83 2008 267 400 66.8 2,610 48 Career 593 83 919 64.5 6,066

Career Bests

Completions: 34 @ Minnesota (9/1/07) Attempts: 51 @ Minnesota (9/1/07) Yards: 388 @ Minnesota (9/1/07) Touchdowns: 4 vs. Temple (9/22/07)

-71- www.bgsufalcons.com



Darius Smith

97



Defensive Line

6-3 • 223 RS-Junior Euclid, Ohio (Euclid)

2008: Played in six games ... had two tackles on the year. **2007:** Played in all 13 games ... totaled 10 tackles ... recorded two tackles at Michigan State, at Miami, at Eastern Michigan, and against Akron

... recovered his first fumble against Temple ... forced his first fumble at Miami. 2006: Redshirt. High School: A 2006 graduate of Euclid High School ... a four-year letterwinner for the Panthers ... member of the Lake Erie League champions in 2005 ... named top defensive lineman in the conference ... recorded 74 tackles, five sacks, 19 hurries and an interception his senior season ... also a four-year letterwinner for the track team ... coached by Mike Rezzolla. Personal: Full name is Darius Kellen Smith ... son of Wilbert and Elzaria Smith ... born on Nov. 24, 1987 ... majoring in interpersonal communications ... father played football at Tennessee

Shane Steffy

75



Offensive Line

6-3 • 290 5-Senior Oakmont, Pa. (Riverview)

2008: Played and started in all 12 games ... helped the Falcons' ground game average 134 yards a game through 12 contests. **2007:** Started and played in 12

games ... recovered a fumble for a touchdown versus Eastern Michigan ... helped the Falcon offense to rank third in scoring (32.1), first in pass offense (286.8), first in first downs (286), third in pass efficiency (135.1), third in third down conversions (42.2) and 10th in rushing (130.1). 2006: Played in 10 games ... led the Falcons to a MAC-best 176.7 rushing yards per game ... cleared the way for eight 150+ rushing yard games, including three contests with over 200 yards rushing ... unit allowed the third fewest sacks in the conference (20). 2005: Redshirted ... named offensive scout player of the week for the Wisconsin game. High School: A 2005 graduate from Riverview High School ... coached by Joe Rossi ... a 2004 AP First-Team All-State and all-conference member ... earned three letters for the Raiders ... recorded 35 tackles and four sacks his senior year. Personal: Full name is Shane Thomas Steffy ... son of David and Lila Steffy ... born June 25, 1987 ... has a brother Charlie who played for the University of Pittsburgh from 1998-2003 ... majoring in marketing.

Adrien Spencer

21



Defensive Back

6-0 • 175 Sophomore Fort Wayne, Ind. (Bishop Luers)

2008: Played in three games, making four tackles and one pass breakup ... had two tackles at Wyoming and added another two versus Toledo. **High School:** Is a graduate of Bishop Luers ... 2007 first

team all-state, all-area and all-conference (SAC) ... had 27 receptions for 430 yards and nine touchdowns ... also had 60 tackles and four interceptions as a senior and helped lead his team to a state championship ... also lettered in basketball. **Personal:** Full name -- Adrien Isiah Spencer ... born Feb. 2, 1990 ... son of Parnell and Tonia Spencer ... has two brothers and one sister ... brother Anthony plays for the Dallas Cowboys ... majoring in sport management.



Marc Stevens





Offensive Line

6-5 • 300 RS-Freshman Mansfield, Ohio (Lexington)

2008: Redshirted. **High School:** Is a graduate of Lexington High School ... as a senior was named NorthWest District co-Lineman of the Year ... earned first team honors in district and conference

... earned second team All-Ohio honors ...team captain ... coached by BJ Payne ... also lettered in track. **Personal:** Full name -- Marc Christopher Stevens ... born Sept. 20, 1989 ... son of Robert and Melanie Stevens ... has two sisters ...majoring in electronics and computer technology.

Carlos Tipton





Defensive Line

6-3 • 246 RS-Junior Cincinnati, Ohio (Winton Woods)

2008: Played in three games. **2007:** Played in four games ... finished the season with four tackles. **2006:** Redshirt. **High School:** A 2006 graduate of

Winton Woods High School ... a two-year letterwinner for the Warriors ... named a Top 15 Player to Watch by the Enquirer Sports ... recorded 30 tackles and six sacks ... helped lead the Warriors to a FAVC co-championship ... named All-Academic...coached by Troy Everhart ... four-year honor roll member ... named to the Who's Who Among American Athletes ... also lettered in baseball and bowling. **Personal:** Full name is Carlos Dwayne Tipton, Jr ... grandson of Charles and Alluster Tipton ... born Jan. 23, 1988 ... cousin, Carlos Tipton, played football at Indiana University ... majoring in sport management.



Nick Torresso

72




Defensive Line

6-2 • 294 Junior Chicago, Ill. (Schaumburg)

2008: Played in all 12 games, making one start ... had nine tackles on the year ... had a season-high four tackles versus Miami. 2007: Played in eight games, making two starts ... had 16 tackles, including 1.5

for loss ... had a career-high seven tackles versus Ohio ... had three tackles versus Miami and Kent State ... also forced a fumble versus Miami. **High School:** A 2007 graduate of Schaumburg High School ... a three-year letterwinner for the Saxons ... honored as an all-academic, all-conference and all-area squad member following his senior season ... recorded 60 tackles, nine sacks, 10 hurries and two forced fumbles as a senior in 2006 ... also lettered

in wrestling and track ... state qualifier in the shot put as a junior ... served as captain of the football and track teams during junior and senior seasons ... coached by Mark Stilling. Personal: Full name is Nick Torresso ... son of the late Tyrone Zollicoffer and Gina Torresso ... born March 5, 1989 ... has one sister, Giana ... majoring



in human development

Torresso's Career Statistics

Year	Solo	Ast.	Total	TFL	Sacks	FF
2007 2008	5	11	16	1.5	0.0	1
2008	3	6	9	0.0	0.0	0
Career	8	17	25	1,5	0.0	1

Career Bests

Tackles: 7 vs. Ohio (10/27/07)

Tackles for loss: 1.0 @ Kent State (10/20/07)

Nick Tuminello

88



Defensive Line

6-4 • 225 RS-Freshman Boardman, Ohio (Boardman)

2008: Redshirted. **High School:** Is a graduate of Boardman High School ... earned first team all-conference (Federal League) his senior season ... was a participant of the 2008 Ohio North/South

All-Star Team ... team captain ... coached by D.J. Ogilvie ... also lettered in basketball. **Personal:** Full name -- Nicholas J. Tuminello ... born Jan. 23, 1990 ... son of James and Debra Tuminello ... has three brothers ... brother Chris played at Toledo (1998-2003) ... brother Kevin played at Georgia Tech (2003-07) ... father played football at Southwestern State and Slippery Rock ... majoring in general business

Mickey Wagner

58



Defensive Line

6-2 • 245 Junior Brunswick, Ohio (Valley Forge)

2008: Squad member. **High School:** Is a 2007 graduate of Valley Forge High School ... first-team Pioneer Conference ... team captain. Personal: Full name -- Michael Joseph Wagner ... born May 25,

1989 ... son of Joe and Lisa Wagner ... majoring in physical education.



Blaec Walker





Offensive Line

6-5 • 315 RS-Freshman Middletown, Ohio (Middletown)

2008: Redshirted. **High School**: Is a graduate of Middletown High School ... earned three letters for head coach Ron Johnson ... earned first team all-state and second team All-American his senior

season ... earned all-conference honors for two seasons ... team captain ... also lettered in track and wrestling. **Personal:** Full name -- Blaec Edward Walker ... born Feb. 28, 1990 ... son of Darrell Walker and Davetta Wilkinson ... dad played baseball at Eastern Michigan and Wright State ... relative of Dan Wilkinson, the NFL's first overall draft pick in 1994 ... has one brother and one sister ... majoring in sport management

Calvin Wiley





Wide Receiver

5-11 • 2075-SeniorDetroit, Mich. (Notre Dame)

2008: Sat out the season with an injury. **2007:** Sat out season with knee injury. **2006:** Played in 12 games ... recorded one solo tackle against Wisconsin ... assisted on two tackles against Buffalo ... picked up

four solo tackles at Florida International and assisted on one against Kent State ... had a season high seven tackles at Ohio with four solo ... recorded three tackles at Ohio State ... had two tackles at Central Michigan and Temple. 2005: Redshirted ... named offensive scout player of the week for the Western Michigan game. High School: WIs a 2004 graduate of Notre Dame High School in ... earned four letters for the Irish ... coached by George Sahadi ... team captain ... was named to the 2004 Michigan Top-50 Blue Chp list ... was named second-team All-League, All-Catholic and All-East his senior year ... also lettered in track. Personal: Full name is Calvin Jerome Wiley Jr ... son of Calvin Sr. and Melanie Orr-Wiley ... born May 7, 1987... majoring in business



Roger Williams






Defensive Back

5-10 • 197 Senior Lake City Ga. (Booker T. Washington)

2008: Played in 11 games, making 11 tackles ... had a career-high three tackles versus Kent State ... had two tackles versus Pittsburgh and Minne-

sota ... served as the team's kick returner for the first two games ... had 129 yards on nine kick returns throughout the year. 2007: Played in all 13 games ... was the GMAC Bowl's Special Teams Player of the Game after returning four kicks for 135 yards, including a 78-yard touchdown, the first ever kick return for a score in GMAC Bowl history ... had 39 returns for 954 yards (both school records) for an average of 24.5 yards a return ... had a 56 yard return versus Miami ... had 20 returns of 20-plus yards. 2006: Played in three games ... returned one kick against Eastern Michigan for 16 yards ... returned four kicks at Central Michigan for 72 yards and

two at Temple for 43 yards ... averaged 18.7 yards per kick return. **Personal:** Full name -- Roger Williams III ... is the son of Brenda and Roger Williams ... born June 6, 1987 ... majoring in sport management.



Williams' Career Statistics

KICK RE	TURN				
Year	Ret.	Yards	Avg.	Long	TD
2006	7	131	18.7	23	0
2007	39	954	24.5	78	1
2008	9	129	14.3	21	0
Career	55	1,214	22.0	78	1

Career Bests

Returns: 7, Twice

Yards: 172 @ Miami (10/13/07) **Long:** 78 vs. Tulsa (1/06/08)

DEFENSE

Year	Solo	Ast.	Total	TFL	Int.	PU
2006	0	0	0	0.0	0	0
2007	5	5	10	0.0	0	1
2008	8	3	11	1.0	0	0
Career	13	8	21	1.0	0	1



Chris Wright





Wide Receiver

5-10 • 181 5-Senior Middletown, Ohio (Middletown)

2008: Played in all 12 games, making three starts ... had 22 receptions for 249 yards and one touch-

down on the year ... had a career-best seven receptions for 96 yards versus Kent State ... had four catches for 57 yards and a score versus Minnesota. **2007:** Played in 12 games, making eight starts ... recorded 26 catches for 370 yards and three touchdowns on the season ... had five catches for 83 yards and his first career touchdown in a win versus Akron ... had a career-long 83-yard touchdown reception at Buffalo, the fifth-longest

scoring reception in school history. 2006: Played in five games. 2005: Redshirt. High School: A 2005 graduate of Middletown High School ... earned three letters for the Middies ... coached by Dick Martin...team captain ... 2004 first-team offense ... recorded 1,183 yards passing and 568 yards rushing his senior year ... also registered 2,000 yards passing and 780 yards rushing in 2003 ... also lettered in track and basketball. Personal: Full name is Christopher L.C. Wright ... son of Henry and Jacqueline Wright ... born Dec. 25, 1986 ... majoring in interpersonal communications.



Wright's Career Statistics

Year	Rec	Yards	Avg.	TD	Long
2005	Redshi	rted			
2006	0	0	0.0	0	0
2007	26	370	14.2	3	83
2008	22	249	11.3	1	42
Career	48	619	12.9	4	83

Career Bests

Receptions: 5 vs. Akron (11/2/07) **Yards:** 83 vs. Akron (11/2/07)

TDs: 1, Four Times

Long: 83 @ Buffalo (11/17/07)

Aaron Wright

48



Fullback

5-10 • 210 RS-Freshman Elmore, Ohio (Woodmore)

High School: Is a 2008 graduate of Woodmore High School ... coached by Lou Bosh ... ran for

1,323 yards and 14 touchdowns as a senior ... added 800 yards and 12 scores as a junior ... named to the All-SLL Team in 2007 ... team captain ... also lettered in wrestling. Personal: Full name -- Aaron Lyle Wright ... born June 5, 1989 ... son of Jeff and Teresa Wright ...majoring in exercise science.



Ali Alaboody

Wide Receiver

High School: A 2009 graduate of Fordson High School ... coached by Fouad Zaban ... ran for 855 yards and 14 touchdowns his senior season where he helped his team to a 12-1 record ... had 727 yards and 14 touchdowns his junior season ... earned all-league and all-city honors as a senior ... team captain ... the Detroit Free Press has him as the 36th ranked recruit from the state of Michigan ... also lettered in track. Personal: Full name -- Ali Saber Alaboody ... born July 1, 1991 ... son of Saber Alaboody and Saudia Alzady ... has one brother and two sisters ... currently undecided on a major.

Alex Bayer

Tight End

High School: A 2009 graduate of Pickerington North High School ... coached by Tom Phillips ... had six school records, including 50 receptions for 625 yards and two touchdowns his senior season, where he earned honorable mention all-state ... also earned first-team All-OCC and first-team all-central district ... Ohio Magazine has him as the 60th ranked recruit and third-best tight end from the state of Ohio ... ranked in the top-75 tight ends in the nation by ESPN.com ... team captain ... also lettered in baseball. Personal: Full name -- Alex Ronald Bayer ... born Nov. 8, 1990 ... son of Ron and Sandy Bayer ... has one brother and one sister ... currently undecided on a major

Kyle Bryant

Offensive Line

High School: A 2009 graduate of Southeastern High School this ... coached by Danshell English ... earned first-team all-city honors ... led his team to a 10-2 record his senior season and a city league championship ... team captain ... the Detroit Free Press has him as the 49th ranked recruit from the state of Michigan ... also lettered in basketball where he earned all-city honors. **Personal:** Full name -- Kyle Lenell Bryant ... born Dec. 29, 1989 ... son of Charles Robertson and Michelle Bryant ... has four brothers ... currently undecided on a major.

Jairus Campbell

Defensive End

High School: A 2009 graduate of Pickerington North High School ... coached by Tom Phillips ... had 63 tackles, a school-record 10 sacks and 16.5 tackles for loss his senior season where he earned all-state honors ... had 51 tackles, four sacks and 7.5 tackles for loss his junior season ... Ohio Magazine has him ranked as the 46th ranked recruit from the state of Ohio ... team captain ... also lettered in track. **Personal:** Full name -- Jairus Isaiah Campbell ... born May 20, 1991 ... son of Paul and Maria Campbell ... father played football at Ohio State under Woody Hayes ... has two brothers ... currently undecided on a major.

Austin Collier

Wide Receiver

High School: A 2009 graduate of Standish-Sterling Central High School ... coached by Paul Walderzak ... was first-team all-state his senior season ... was Division 5 Player of the Year as a senior ... helped his team advance to the 2008 state semifinals ... team captain ... the Detroit Free Press has him as the 25th ranked recruit from the state of Michigan ... also lettered in basketball where he earned all-conference honors in 2006-2008 ... holds the school record in the high jump (6'5"). Personal: Full name -- Austin James Collier ... born May 10, 1990 ... son of Rod and Kathy Collier ... has one sister ... currently undecided on a major.

Aunre' Davis

Defensive Back

High School: A 2009 graduate of Warren G. Harding High School this June ... coached by DJ Dota ... earned first-team all-conference and first team Trumbull County his senior year ... also earned honorable mention all-district his senior campaign ... Ohio Magazine has him as the 68th ranked recruit from the state of Ohio ... ranked as a top-100 athlete in the country by ESPN.com ... also lettered in baseball and track. Personal: Full name -- Aunre' Lamar Davis ... born April 11, 1991 ... son of Erica and Anthony Davis ... father played football at the University of Toledo ... has two sisters ... currently undecided on a major.



Dylan Farrington

Defensive End

High School: A 2009 graduate of Adrian High School ... coached by Phil Jacobs ... three-star recruit who is ranked among the top 100 defensive ends in the country by scout.com ... earned first-team all-state, all-county and all-conference his senior year, helping lead his team to an 8-3 overall record ... had 100 tackles and five sacks as a senior ... the Detroit Free Press has him as the 19th ranked recruit and the number one defensive end recruit in the state of Michigan ... had 90 tackles and eight sacks as a junior ... also lettered in basketball and track. **Personal:** Full name -- Dylan Farrington ... born Feb. 18, 1991 ... son of Dannielle Thompson ... has one brother and one sister ... currently undecided on a major.

Erique Geiger

Running Back

High School: A 2009 graduate of Wayne High School ... coached by Jay Minton ... had 210 carries for 1,260 yards and 18 touchdowns as a senior, earning honorable mention all-state ... team had a combined 35-11 record in his four years ... earned first-team All-Greater Western Ohio honors as well as first-team all-district and all-state honorable mention ... was 2007 Special Teams Player of the Year in the GWOC after returning four kick-offs for touchdowns as a junior ... team captain ... also lettered in track. Personal: Full name -- Erique Anthony Geiger ... born Dec. 29, 1990 ... son of Tony and Stacey Geiger ... currently undecided on a major.

Vince German

Fullback

High School: A 2009 graduate of Licking Valley High School ... coached by Randy Baughman ... helped lead his team to the state semifinals his senior season, recording 30 catches for 750 yards and seven touchdowns ... was also the team's kicker, converting on 40 extra points and six field goals ... earned first-team All-Advocate, first-team all-central district and was a special mention All-Ohio his senior year ... started 40 games in three years ... earned the "John Krichbaum Award" for being the toughest player on his team ... team captain ... also lettered in basketball. Personal: Full name -- Vince Lee German ... born Oct. 29, 1990 ... son of Bob and Mary German ... has two brothers ... brother Tim is also a member of the BGSU football team ... currently undecided on a major.

Ronnie Goble

Defensive End

High School: A 2009 graduate of Plymouth High School ... coached by Mike Sawchuk ... had 71 tackles, seven sacks and 17 tackles for loss on the defensive side of the ball and added 19 receptions for 392 yards and 39 pancake blocks on the offensive side of the ball his senior season ... earned first-team all-conference and first-team all-area his senior season ... team captain ... also lettered in baseball ... National Honor Society member. Personal: Full name -- Ronald William Hayes Goble ... born Dec. 20, 1990 ... son of Ron and Lisa Goble ... father played baseball at Eastern Michigan ... mother played volleyball at Eastern Michigan ... has one brother ... currently undecided on a major.

Jordan Hopgood

Wide Receiver

High School: A 2009 graduate of Princeton High School ... coached by Bill Leach ... had 59 receptions for 805 yards his senior season, where he earned all-league honors and was named his team's MVP ... had 25 catches for 365 yards as a junior and hauled in 35 passes for 425 yards his sophomore campaign ... ranked among the top 100 wide receiver recruits in the country by espn.com ... team captain ... also lettered in track and volleyball. Personal: Full name -- Jordan Ray Allen Hopgood ... born on Oct. 9, 1990 ... son of Christy Hopgood ... has one brother ... is undecided on a major.

Chris Jones

Defensive Tackle

High School: A 2009 graduate of Brownsburg High School ... coached by Brett Comer ... earned all-state honors as a senior, recording seven sacks and 10 tackles for loss ... was a member of the Metro Super Team ... team captain ... also lettered in track, where he made state in the shot put. **Personal:** Full name -- Christopher Dwightstone Jones ... born July 12, 1990 ... son of Beth and Jeff Jones ... has one brother and one sister ... plans to major in business accounting.



Eric Jordan

Kamar Jorden

Linebacker

High School: A 2009 graduate of Sandusky High School ... coached by Mike Franklin ... was the Sandusky Register Player of the Year his senior campaign ... was the conference's running back of the year, and earned second-team All-Ohio honors ... team captain ... ran for 1,168 yards and eight touchdowns as a junior ... also lettered in baseball, track and basketball. Personal: Full name -- Eric Darnell Jordan Jr. ... born Sept. 22, 1990 ... son of Angie Warren and Eric Jordan Sr. ... has one sister ... undecided on a major.

Wide Receiver

Hudson Valley CC: Played two years at Hudson Valley Community College ... had 60 catches for 938 yards and three touchdowns as a sophomore, earning first-team Northeast All-Conference ... both numbers were school records ... team captain. High School: Is a 2007 graduate of Penn Wood High School ...had 36 catches for 626 yards and 10 touchdowns as a senior ... second-team all-state that same year ... team captain ... also lettered in basketball. Personal: Full name -- Kamar Isaias Jorden ... son of Deborah Ann Atkins ... has two brothers ... born May 17, 1989.

Mark Mays

Running Back

High School: A 2009 graduate of Northmont High School ... coached by Lance Schneider ... had 1,753 yards and 24 touchdowns in his junior and senior season combined, earning GWOC first-team honors both seasons ... had 750 yards and 12 scores his senior campaign, helping his team to a 10-2 record ... won his team's award for top offensive back his junior and senior season ... Ohio Magazine has him as the 78th ranked recruit from the state of Ohio ... Ohio Preps has him ranked as the ninth-best running back recruit in the state of Ohio ... also lettered in track and field. Personal: Full name -- Mark Anton Mays Jr. ... born March 28, 1991 ... son of Mark and Tonya Mays ... has one sister ... currently undecided on a major.

Tim Moore

Defensive Back

High School: A 2009 graduate of Mentor High School ... coached by Steve Trivosono ... earned first-team All-Ohio honors as well as first-team Northeastern Ohio and first-team Lake Erie League ... was selected to participate in the Big-33 game in Hershey, Pa. ... team captain ... also lettered in track. Personal: Full name -- Tim Curtis Moore ... born March 16, 1991 ... son of Tim and Michelle Moore ... has one brother and two sisters ... plans to major in education.

Ted Ouellet

Defensive End

High School: A 2009 graduate of Dover-Sherborn High School ... coached by Jim Girard ... was a two-time all-league member ... was a member of the Metro West Super Team his senior season ... was the All-Division III TVL Lineman of the Year his senior campaign ... ranked as the No. #26 recruit in the state of Massachusetts ... team captain ... also lettered in basketball, where he was the team captain. Personal: Full name -- Edward Ted Ouellet ... born April 9, 1991 ... son of Tom and Maryann Ouellet ... has one brother and two sisters ... is undecided on a major.

John Pettigrew

Running Back

High School: A 2009 graduate of Cuyahoga Valley Christian Academy ... coached by Ray Carroscia ... was named the Cleveland Plain Dealer Offensive Player of the Year ... was named first-team All-Ohio as a senior and second-team as a sophomore and junior ... ran for 2,158 yards and 23 touchdowns his senior year ... had 1,948 yards and 18 touchdowns as a junior ... had six 200-yard rushing performances as a senior and two 300-yard games ... ran for 6,389 yards in his career, eighth-best all-time in Ohio High School football history ... his jersey was retired by his high school ... was invited to play in the North/South All-Star game. Personal: Full name -- John Pettigrew ... born Nov. 6, 1989 ... son of Joann Pettigrew ... has one sister, Jeanette, who signed her letter of intent to run track and field at BGSU ... currently undecided on a major.



Jordon Roussos

Defensive End

High School: A 2009 graduate of Carlynton Junior/Senior High School ... coached by Ryan Gervaudan ... earned first-team all-conference honors as a senior ... was named to the Pittsburgh Post-Gazette Fabulous-22 list that same year ... earned all-conference honors in 2006 and 2007 as well ... also lettered in track, baseball and wrestling ... won the state title in wrestling for his weight class ... four-year scholar athlete ... team captain in football and wrestling ... ranked as a top-5 wrestler in the state of Pennsylvania ... qualified for the 100-meter dash in the WPIAL ... National Honor Society member ... played for Junior National USA team in football, where he helped the team win the championship. **Personal:** Full name -- Jordon Aristotle Roussos ... born Aug. 8, 1991 ... son of David and Eve Roussos ... has two sisters ... plans to major in education.

Cameron Truss

Defensive Back

High School: Is a 2009 graduate of LaBruce High School ... team went 10-2 his senior year ... was an all-league player in 2007, 2008 and 2009 ... was a second-team all-state member ... team captain ... also lettered in track and basketball. **Personal:** Full name -- Cameron D'shaun Truss ... son of William and Cassandra Truss ... born Sept. 19, 1990.

Matt Schilz

Quarterback

High School: A 2009 graduate of Maranatha High School ... coached by Joel Murphy ... threw for 3,200 yards and 31 touchdowns his senior season, helping his team to an 11-2 record and a semifinal playoff appearance ... was named 2008-09 ALL-CIF Southern Section Quarterback, first-team all-league and offensive team MVP ... ranked as the fifth-highest quarterback recruit going to a non-BCS school ... ranked as a top-100 player in the state of California ... team captain ... also lettered in soccer. Personal: Full name -- Matthew David Schilz ... born Sept. 20, 1991 ... son of Jerry and Staci Schilz ... has one brother and one sister ... plans to major in health science.

Alex Thomas

Linebacker

High School: A 2009 graduate of Stow-Monroe Falls High School ... coached by Marty Tinkler ... earned all-conference honors in 2008 ... team captain ... also lettered in track. **Personal:** Full name -- William Alexander Thomas ... born Oct. 1, 1990 ... son of Pamela Thomas and Gerard Henry ... has one brother and one sister ... plans to major in history.

Paul Swan

Linebacker

High School: A 2009 graduate of Oconomowoc High School ... coached by Jim Shea ... recorded 113 tackles his senior season, adding 12 sacks and 50 tackles for loss ... was named all-state, all-region, all-area, and all-conference as a linebacker ... team's defensive MVP as a senior ... had 148 tackles as a junior to go with five sacks and 22 tackles for loss ... first team all-conference linebacker and second team all-conference running back as a junior ... named to the all-area team and team's defensive MVP as a junior ... conference champion in the 400 relay and runner-up in the 800 relay. Personal: Full name -- Paul William Swan ... born Aug. 23, 1990 ... son of Scott and Maribeth Swan ... has one brother ... currently undecided on a major.

Dwayne Woods Jr.

Linebacker

High School: A 2009 graduate of Princeton High School ... coached by Bill Leach ... had 132 tackles (13.2/game), six forced fumbles, one interception and one sack his senior season, where he earned first-team all-conference honors ... Ohio Magazine has him as the 82nd ranked recruit from the state of Ohio ... had 110 tackles, two forced fumbles and three interceptions as a junior ... ESPN.com top-100 linebacker ... team captain ... also lettered in baseball. Personal: Full name -- Dwayne Antonio Woods Jr. ... born Aug. 17, 1991 ... son of Dwayne Woods and Connie Riley ... father played football at Eastern Kentucky ... has one brother and one sister ... plans to major in pre-med.





OPPONENT INFORMATION • ALL-TIME RECORDS



			All-T	im	e Se	ries Re	eco	rds			
Opponent	W-L-T	1st Mtg.	Opponent	W-L-T	1st Mtg.	Opponent	W-L-T	1st Mtg.	Opponent	W-L-T	1st Mtg.
Adrian	0-1-0	1922	Drake	1-0-0	1956	Morris Harvey	1-1-0	1948	Syracuse	2-0-0	1973
Akron	10-7-0	1941	East Carolina	2-2-0	1971	Mount Union	3-3-0	1931	(UT) Chattanooga	0-2-0	1976
Albion	1-0-0	1930	Eastern Kentucky	1-3-0	1940	Navy	2-1-0	1991	Tennessee Tech	2-0-0	1999
Alabama	0-1-0	1996	Eastern Michigan	23-11-1	1919	Nevada	1-0-0	1992	Texas-Arlington	1-1-0	1971
Alma	3-0-0	1943	Findlay	10-2-5	1920	North Carolina	0-1-0	1982	Texas Christian (TCU)	0-1-0	1988
Arizona	0-1-0	1987	Florida International	1-0-0	2006	North Carolina State	0-1-0	1994	Texas Western (UTEP	1-0-0	1960
Arkansas State	1-0-0	1974	Fresno State	2-3-0	1961	North Texas State	1-0-0	1964	Toledo	38-31-4	1919
Ashland	5-1-0	1921	Grand Valley	2-0-0	1977	Northern Illinois	10-6-0	1967	Troy First 1	Meeting	
Baldwin-Wallace	8-10-3	1923	Hawaii	0-1-0	1977	Northern Iowa	1-0-0	1947	Tulsa	0-1-0	1989
Ball State	19-8-1	1942	Heidelberg	2-3-1	1920	Northwestern	2-0-0	2001	Utah State	0-2-0	1969
Baylor	0-1-0	1981	Hiram	4-1-2	1932	Oberlin	1-1-0	1945	Villanova	0-1-0	1978
Bluffton	9-2-1	1923	Норе	1-0-0	1930	Ohio Northern	3-5-3	1922	Virginia Tech	0-2-0	1990
Boise State	0-2-0	2005	Huntington	1-0-0	1922	Ohio State	0-4-0	1992	Washington	0-1-0	1986
Boston College	0-1-1	2007	Iowa State	0-2-0	1977	Ohio	36-22-2	1945	Wayne State	8-1-1	1926
Bradley	4-0-0	1950	John Carroll	1-2-1	1938	Ohio Wesleyan	5-2-0	1942	Waynesburg	0-1-0	1954
Brigham Young	1-1-0	1975	Kansas	1-0-0	2002	Oklahoma	0-1-0	2004	Western Kentucky	1-0-0	2007
Buffalo	4-2-0	2001	Kansas State	0-1-0	1997	Oklahoma State	0-1-0	1984	Western Michigan	31-15-3	1954
Cal Poly (SLO)	1-0-0	1960	Kent State	54-16-6	1920	Otterbein	2-0-2	1925	Western Reserve	0-1-1	1931
Cal State Los Angeles	2-0-0	1965	Kentucky	1-2-0	1979	Penn State	0-2-0	1987	West Texas State	1-4-0	1961
Canisius	1-0-0	1946	Liberty	1-0-0	2003	Pittsburgh	1-2-0	1999	West Virginia	0-2-0	1988
Capital	2-4-5	1924	Long Beach State	0-3-0	1977	Purdue	2-0-0	1972	Wichita State	1-0-0	1958
Case Tech	2-0-0	1944	Louisiana Tech	0-2-0	1995	Richmond	1-1-0	1980	William & Mary	0-1-0	1947
Cedarville	2-0-0	1924	Marietta	0-1-0	1935	Rider	1-0-1	1949	Wisconsin	0-3-0	1992
Central Florida (UCF)	1-2-0	1996	Marshall	20-7-0	1954	San Diego State	0-2-1	1972	Wittenberg	5-2-0	1936
Central Michigan	21-17-0	1924	Memphis	1-0-0	2004	South Florida (USF)	0-1-0	2002	Wooster	1-0-1	1940
Cincinnati	4-0-0	1990	Miami (Ohio)	19-41-5	1941	Southeast Missouri	1-0-0	2004	Wyoming	1-0-0	2008
Dayton	16-3-1	1926	Michigan	0-1-0	2000	Southern Illinois	8-0-0	1959	Xavier	6-2-0	1943
Defiance	10-5-1	1919	Michigan State	0-2-0	1981	Southern Mississippi	3-1-0	1974	Youngstown State	4-2-0	1950
Delaware	2-0-0	1957	Minnesota	1-2-0	1986	St. Bonaventure	0-2-0	1946	Others (Non-college)	5-2-0	
Detroit	1-0-0	1963	Missouri	3-1-0	1995	Tampa	0-2-0	1966			
			Morningside	1-0-0	1948	Temple	7-3-0	1953	2009 opponents in bo	ld	



OPPONENT INFORMATION • 2009 OPPONENTS

Troy

Trojans

Sept. 3 • 7 p.m. Bowling Green, Ohio

General Information

Location: Troy, AL Founded: 1887 Enrollment: 28,255

Chancellor: Dr. Jack Hawkins Jr. Athletics Director: Steve Dennis

Conference: Sun Belt Nickname: Trojans

Colors: Cardinal Silver and Black Stadium: Movie Gallery Stadium Playing Surface: FieldTurf

Coaching Information

Head Coach: Larry Blakeney **Record at Troy:** 144-73-1 (18 years)

Career Record: Same

Best Time to Reach Coach: Arrange with SID





Larry Blakeney Head Coach

Team Information

2008 Record: 8-5

2008 Bowl: R+L Carriers New Orleans Bowl, L, 30-27

Basic Offense: Spread Basic Defense: 4-2-5 Starters Returning: 16 Starters Lost: 10

All-Time Series: First Meeting

Levi Brown Quarterback

Media Information

Football Contact: Ricky Hazel Office Phone: 334-670-3832 Cell Phone: 334-372-7032 Email: jehazel@trov.edu SID Fax: 334-670-5665

Press Box Number: 334-670-3229 Website: www.troytrojans.com

	website. www.troytrojans.com					
2	2009 Schedule					
Sept. 3	at Bowling Green					
Sept. 12	at Florida					
Sept. 19	vs. UAB					
Sept. 26	at Arkansas State					
Oct. 10	vs. FLORIDA ATLANTIC					
Oct. 17	at Florida International					
Oct. 24	vs. NORTH TEXAS					
Oct. 31	vs. UL-MONROE					
Nov. 7	at W. Kentucky					
Nov. 14	at Arkansas					
Nov. 21	vs. MID TENN. STATE					
Nov. 28	at UL-Lafayette					

2008 Results	(8-5)
at Mid. Tenn. State	W, 31-17
ALCORN STATE	W, 65-0
at Ohio State	L, 28-10
at Oklahoma State	L, 55-24
at Florida Atlantic	W, 33-23
NORTH TEXAS	W, 45-17
at UL-Monroe	L, 31-30
W. KENTUCKY	W, 17-7
at LSU	L, 40-31
UL-LAFAYETTE	W, 48-3
ARKANSAS STATE	W, 35-9
vs. Southern Miss	L, 30-27

Missouri

Tigers

Sept. 12 • TBA

Faurot Field/Memorial

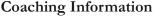
General Information

Location: Columbia, MO Founded: 1839

Enrollment: 30,200

Chancellor: Dr. Brady J. Deaton Athletics Director: Michael F. Alden

Conference: Big 12 Nickname: Tigers Colors: Old Gold & Black Stadium: Faurot Field/Memorial Playing Surface: FieldTurf



Head Coach: Gary Pinkel

Record at Missouri: 59-41 (eight years) **Career Record:** 132-78-3 (18 years)

Best Time to Reach Coach: Arrange with SID





Gary Pinkel Head Coach

Team Information

2008 Record: 10-4

2008 Bowl: Alamo Bowl, W, 30-23

Basic Offense: Spread Basic Defense: 4-3 **Starters Returning:** 8 Starters Lost: 14

All-Time Series: BGSU leads 3-1



Sean Weatherspoon Linebacker

Media Information

Football Contact: Chad Moller **Office Phone:** 573-882-0712 Cell Phone: 573-268-3110 Email: mollerc@missouri.edu **SID Fax:** 573-882-4720

Press Box Number: 573-882-7311

Website: www.mutigers.com

8					
2009 Schedule					
Sept.	at Illinois				
Sept. 12	BOWLING GREEN				
Sept. 19	FURMAN				
Sept. 25	at Nevada				
Oct. 8	NEBRASKA				
Oct. 17	at Oklahoma State				
Oct. 24	TEXAS				
Oct. 31	at Colorado				
Nov. 7	BAYLOR				
Nov. 14	at Kansas State				
Nov. 21	IOWA STATE				
Nov. 28	at Kansas				

2008 Results (10-4)					
vs. Illinois	W, 52-42				
SEMO	W, 52-3				
NEVADA	W, 69-17				
BUFFALO	W, 42-21				
at Nebraska	W, 52-17				
OKLAHOMA STAT	E L, 28-23				
nt Texas	L, 56-31				
COLORADO	W, 58-0				
at Baylor	W, 31-28				
KANSAS STATE	W, 41-24				
at Iowa State	W, 52-20				
vs. Kansas	L, 40-37				
vs. Oklahoma	L, 62-21				
vs. Northwestern	W, 30-23 (OT)				



OPPONENT INFORMATION • 2009 OPPONENTS

Marshall

Thundering Herd Sept. 19 • TBA

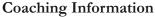
General Information

Location: Huntington, WV

Founded: 1837 Enrollment: 13,814 Chancellor: **Athletics Director:**

Conference: Conference USA Nickname: Thundering Herd Colors: Green and White

Stadium: Joan C. Edwards Stadium Playing Surface: FieldTurf



Head Coach: Mark Snyder Record at Marshall: 16-31 Career Record: Same

Best Time to Reach Coach: Arrange with SID





Mark Snyder Head Coach

Team Information

2008 Record: 4-8 2008 Bowl: None Basic Offense: Multiple Basic Defense: Multiple **Starters Returning: 16**

Starters Lost: 6

All-Time Series: BGSU leads 20-7

Cody Slate Tight End

Media Information

Football Contact: Randy Burnside Office Phone: 304-696-4660 Cell Phone: 304-208-0498 Email: burnsid2@marshall.edu SID Fax: 304-696-2325 Press Box Number: TBA

website: www.nerdzone.com						
20	2009 Schedule					
Sept. 5	SOUTHERN ILLINOIS					
Sept. 12	at Virginia Tech					
Sept. 19	BOWLING GREEN					
Sept. 26	at Memphis					
Oct. 3	EAST CAROLINA					
Oct. 10	at Tulane					
Oct. 17	at West Virginia					
Oct. 24	UAB					
Nov. 1	at UCF					
Nov. 14	SOUTHERN MISS					
Nov. 21	SMU					
Nov. 28	at UTEP					

2008 Results	(4-8)
ILLINOIS STATE	W, 35-10
at Wisconsin	L, 51-14
MEMPHIS	W, 17-16
at Southern Miss	W, 34-27
at West Virginia	L, 27-3
CINCINNATI	L, 33-10
at UAB	L, 23-21
HOUSTON	W, 37-23
at East Carolina	L, 19-16
UCF	L, 30-14
at Rice	L, 35-10
TULSA	L, 38-35

Boise State

Broncos

Sept. 26 • 7 p.m. Bowling Green, Ohio

General Information

Location: Boise, Idaho Founded: 1932 Enrollment: 19,667 President: Dr. Robert Kustra

Athletics Director: Gene Bleymaier Conference: Western Athletic Conference

Nickname: Broncos Colors: Blue and Orange Stadium: Bronco Stadium Playing Surface: Blue FieldTurf



Head Coach: Chris Petersen

Record at Boise State: 35-4 (three years)

Career Record: Same

Best Time to Reach Coach: Arrange with SID





Chris Petersen Head Coach

Team Information

2008 Record: 12-1

2008 Bowl: San Diego County Credit Union Poinsettia Bowl, L, 17-16

Basic Offense: Multiple Basic Defense: Multiple Starters Returning: 14 Starters Lost: 12

All-Time Series: Boise State leads 2-0

Media Information

Football Contact: Max Corbet Office Phone: 208-426-1515 Cell Phone: 208-859-6952 Email: mcorbet@boisestate.edu

SID Fax: 208-426-1778

Press Box Number: 208-426-1408 Website: www.broncosports.com



Kyle Wilson Defensive Back

2009 Schedule OREGON Sept. 3 Sept. 12 MIAMI (OH) Sept. 18 at Fresno State Sept. 26 at Bowling Green Oct. 3 UC DAVIS Oct. 14 at Tulsa Oct. 24 at Hamai'i Oct. 31 SAN JOSE STATE Nov. 6 at Louisiana Tech Nov. 14 IDAHO Nov. 20 at Utah State Nov. 27 **NEVADA** Dec. 5 NEW MEXICO STATE

2008 Results	(12-1)
IDAHO STATE	W, 49-7
BOWLING GREEN	W, 20-7
at Oregon	W, 37-32
LOUISIANA TECH	W, 38-3
at Southern Miss.	W, 24-7
HAWAI'I	W, 27-7
at San Jose State	W, 33-16
at New Mexico State	W, 49-0
UTAH STATE	W, 49-14
at Idaho	W, 45-10
at Nevada	W, 41-34
FRESNO STATE	W, 61-10
VS. TCU	L, 17-16



OPPONENT INFORMATION • 2009 OPPONETS

Ohio

Bobcats

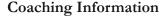
Oct. 3 • 4 p.m. Doyt L. Perry Stadium Bowling Green, Ohio

General Information

Location: Athens, Ohio Founded: 1804 Enrollment: 28,442

President: Dr. Roderick J. McDavis Athletics Director: Jim Schaus Conference: Mid-American Conference

Nickname: Bobcats Colors: Green & White Stadium: Peden Stadium Playing Surface: FieldTurf



Head Coach: Frank Solich Record at Ohio: 23-26 (Four Years) Career Record: 81-45 (10 Years)

Best Time to Reach Coach: Arrange with SID



Frank Solich Head Coach

Team Information

2008 Record: 4-8 2008 Bowl: None Basic Offense: Multiple Basic Defense: 4-3 Starters Returning: 14 Starters Lost: 8

Starters Lost: 0

All-Time Series: BGSU leads 36-22-2

Media Information

Football Contact: Jason Corriher Office Phone: 740-593-1298 Cell Phone: 740-331-1497 Email: corriher@ohio.edu

Press Box Number: 740-593-1183 Website: www.ohiobobcats.com



Noah Keller Linebacker

2009 Schedule		
Sept. 5	UCONN	
Sept. 12	at North Texas	
Sept. 19	CAL POLY	
Sept. 26	at Tennessee	
Oct. 3	at Bowling Green	
Oct. 10	at Akron	
Oct. 17	MIAMI	
Oct. 24	KENT STATE	
Oct. 31	at Ball State	
Nov. 10	at Buffalo	
Nov. 21	NORTHERN ILLINOIS	
Nov. 27	TEMPLE	

2008 Results ((4-8)
at Wyoming	L, 21-20
at Ohio State	L, 26-14
CENTRAL MICHIGAN	L, 31-28
at Northeastern	L, 16-8
VMI	W, 51-31
Western Michigan	L, 41-20
at Kent State	W, 26-18
at Temple	L, 14-10
BUFFALO	L, 32-19
BOWLING GREEN	L, 28-3
AKRON	W, 49-42
at Miami	W, 41-26

Kent State

Golden Flashes

Oct. 10 • 3:30 p.m.

Dix Stadium

Kent, Ohio

General Information

Location: Kent, OH Founded: 1910 Enrollment: 34,000

President: Dr. Lester A. Lefton Athletics Director: Laing Kennedy Conference: Mid-American Conference

Nickname: Golden Flashes Colors: Navy Blue and Gold Stadium: Dix Stadium Playing Surface: Field Turf

Coaching Information

Head Coach: Doug Martin

Record at Kent State: 19, 39 (five

Record at Kent State: 19-39 (five years)

Career Record: Same

Best Time to Reach Coach: Arrange with SID

Team Information

2008 Record: 4-8 2008 Bowl: None Basic Offense: Spread Basic Defense: 3-4 Starters Returning: 19

Starters Lost: 7

All-Time Series: BGSU leads 54-16-6

Media Information

Football Contact: Alan Ashby Office Phone: 330-672-2110 Cell Phone: 330-212-0994 Email: aashby2@kent.edu SID Fax: 330-672-2112

Press Box Number: 330-672-2036 **Website:** www.kentstatesports.com





Doug Martin Head Coach



Eugene Jarvis Running Back

2009 Schedule		
Sept. 3	COASTAL CAROLINA	
Sept. 12	at Boston College	
Sept. 19	IOWA STATE	
Sept. 26	MIAMI	
Oct. 3	at Baylor	
Oct. 10	BOWLING GREEN	
Oct. 17	at Eastern Michigan	
Oct. 24	at Ohio	
Oct. 31	WESTERN MICHIGAN	
Nov. 7	at Akron	
Nov. 21	at Temple	
Nov. 27	BUFFALO	

2008 Results ((4-8)
BOSTON COLLEGE	L, 21-0
t Iowa State	L, 48-28
DELAWARE STATE	W, 24-3
t Louisiana	L, 44-27
t Ball State	L, 41-20
AKRON	L, 30-27
OHIO	L, 26-19
t Miami	W, 54-21
t Bowling Gren	L, 45-30
TEMPLE	W, 41-38
NORTHERN ILLINOIS	L, 42-14
t Buffalo	W, 24-21



OPPONENT INFORMATION • 2009 OPPONENTS

Ball State

Cardinals

Oct.. 17 • Noon

General Information

Location: Muncie, Ind. Founded: 1918 Enrollment: 17,285 President: Dr. Jo Ann Gora Athletics Director: Tom Collins Conference: Mid-American Conference

Nickname: Cardinals Colors: Cardinal and White Stadium: Scheumann Stadium Playing Surface: FieldTurf

Coaching Information

Head Coach: Stan Parrish

Record at Ball State: 0-0 (first season)

Career Record: 57-42-3

Best Time to Reach Coach: Arrange with SID

Team Information

2008 Record: 12-2 2008 Bowl: GMAC Bowl Basic Offense: Multiple Basic Defense: 4-3 Starters Returning: 11 Starters Lost: 11

All-Time Series: BGSU leads 19-8-1

Media Information

Football Contact: Joe Hernandez Office Phone: 765-285-8242 Cell Phone: 765-730-4614 Email: jhernand@bsu.edu SID Fax: 765-285-8929 Press Box Number: TBA Website: www.ballstatesports.com

W COOLC.	www.banbtatesports.com
20	09 Schedule
Sept. 3	NORTH TEXAS
Sept. 12	NEW HAMPSHIRE
Sept. 19	at Army
Sept. 26	at Auburn
Oct. 3	TOLEDO
Oct. 10	at Temple
Oct. 17	BOWLING GREEN
Oct. 24	at Eastern Michigan
Oct. 31	OHIO
Nov. 12	at Northern Illinois
Nov. 18	CENTRAL MICHIGAN
Nov. 24	at Western Michigan





Stan Parrish Head Coach



MiQuale Lewis Running Back

W, 48-14

W. 35-23 W, 41-24

W, 42-20

W, 41-20

W, 31-0

W, 24-7

W, 31-16

W, 31-24

L, 42-24

L, 45-13

45-22

2008 Results (12-2)

EASTERN MICHIGAN W. 38-16 NORTHERN ILLINOIS W, 45-14

NORTHEASTERN

at Western Kentucky

at Central Michigan

WESTERN MICHIGAN

NAVY

at Akron

at Indiana KENT STATE

at Toledo

at Miami

Buffalo

vs. Tulsa

Central Michigan

Chippewas

Oct. 24 • Noon (ESPN Plus & Game Plan)

General Information

Location: Mount Pleasant, Mich.

Founded: 1892 Enrollment: 26,787 President Michael Rao

Athletics Director: Dave Heeke

Conference: MAC Nickname: Chippewas Colors: Maroon and Gold Stadium: Kelly/Shorts Playing Surface: FieldTurf

Coaching Information

Head Coach: Butch Jones

Record at CMU: 16-11 (Two Years)

Career Record: Same

Best Time to Reach Coach: Arrange with SID






Butch Jones Head Coach

Team Information

2008 Record: 8-5

2008 Bowl: Motor City Bowl Basic Offense: Spread Basic Defense: 4-3 Starters Returning: 18 Starters Lost: 6

All-Time Series: 21-17-0



Dan LeFevour Quarterback

Media Information

Football Contact: Scott Rex Office Phone: 989-774-7323 Cell Phone: 989-621-9450 Email: scott.rex@cmich.edu SID Fax: 989-774-7324 Press Box Number: TBA

2009 Schedule		
Sept. 5	at Arizona	
Sept. 12	at Michigan State	
Sept. 19	ALCORN STATE	
Sept. 26	AKRON	
Oct. 3	at Buffalo	
Oct. 10	EASTERN MICHIGAN	
Oct. 17	at Western Michigan	
Oct. 24	at Bowling Green	
Oct. 31	at Boston College	

NORTHERN ILLINOIS

TOLEDO

at Ball State

Website: www.cmuchippewas.com

2008 Results (8-5)
EASTERN ILLINOIS	W, 31-12
at Georgia	L, 56-17
at Ohio	W, 31-28
at Purdue	L, 32-25
BUFFALO	W, 27-25
TEMPLE	W, 24-14
WESTERN MICHIGAN	W, 38-28
at Toledo	W, 24-23
at Indiana	W, 37-34
at Northern Illinois	W, 33-30
BALL STATE	L, 31-24
at Eastern Michigan	L, 56-52
vs. Fla. Atlantic	L, 24-21

Nov. 11

Nov. 18

Nov. 27



OPPONENT INFORMATION • 2009 OPPONETS

Buffalo

Bulls

Nov. 3 • 7:00 p.m. (ESPN2) UB Stadium Buffalo, NY

General Information

Location: Buffalo, NY Founded: 1846 Enrollment: 28,054 President: John B. Simpson Athletics Director: Warde Manuel



Conference: Mid American Conference (East Division)

Nickname: Bulls

Colors: Royal Blue and White Stadium: UB Stadium

Playing Surface: Sportexe Momentum

Coaching Information

Head Coach: Turner Gill

Record at Buffalo: 15-23 (three years)

Career Record: Same

Best Time to Reach Coach: Arrange with SID



Turner Gill Head Coach

Team Information

2008 Record: 8-6

2008 Bowl: International Bowl Basic Offense: Multiple Basic Defense: 4-3 Starters Returning: 13 Starters Lost: 9

All-Time Series: BGSU leads 4-2-0

Media Information

Football Contact: Jon Fuller Office Phone: 716-645-6762 Cell Phone: 716-359-2728 Email: jfuller3@buffalo.edu **SID Fax:** 716-645-6840

Press Box Number: 716-645-6837 Website: www.buffalobulls.com

2009 Schedule

Sept. 5

Sept. 12

Sept. 19

Sept. 26

Oct. 3

Oct. 10

Oct. 17

Oct. 24

Nov. 3

Nov. 10

Nov. 18

Nov. 27

at UTEP

at UCF

at Temple

AKRON

OHIO

at MIAMI

at Kent State

PITTSBURGH

CENTRAL MICHIGAN

GARDNER-WEBB

at Western Michigan

BOWLING GREEN



James Starks Running Back

2008 Results (8-6) W, 42-17

at Pittsburgh	L, 27-16
TEMPLE	W, 30-28
at Missouri	L, 42-21
at Central Michigan	L, 27-25
WESTERN MICHIGAN	L, 34-28
ARMY	W, 27-24
at Ohio	W, 32-19
MIAMI	W, 37-17
at Akron	W, 43-40
at Bowling Green	W, 40-34
KENT STATE	L, 24-21
vs. Ball State	W, 42-24
vs. UCONN	L, 38-20

Miami

RedHawks

Nov. 12 • 6:00 p.m.

General Information

Location: Oxford, Ohio Founded: 1809 Enrollment: 14,265

President: Dr. David C. Hodge Athletics Director: Brad Bates

Conference: Mid-American Conference (East Division)

Nickname: RedHawks Colors: Red and White Stadium: Yager Stadium Playing Surface: Field Turf

Coaching Information

Head Coach: Michael Haywood Record at Miami: 0-0 (first year)

Career Record: Same

Best Time to Reach Coach: Arrange with SID

Team Information

2008 Record: 2-10 2008 Bowl: None Basic Offense: Multiple Basic Defense: 4-3 Starters Returning: 12 Starters Lost: 12

All-Time Series: Miami leads 41-19-5

Media Information

Football Contact: Mike Pearson Office Phone: 513-529-4329 Cell Phone: 513-330-2068 Email: pearsomg@muohio.edu SID Fax: 513-529-6729

Press Box Number: 513-529-7261 Website: www.MURedHawks.com







Michael Haywood Head Coach



Brandon Brooks Offensive Line

2009 Schedule

2009 Schedule		
Sept. 5	KENTUCKY	
Sept. 12	at Boise State	
Sept. 19	at Western Michigan	
Sept. 26	at Kent State	
Oct. 3	CINCINNATI	
Oct. 10	at Northwestern	
Oct. 17	at Ohio	
Oct. 24	NORTHERN ILLINOIS	
Oct. 31	TOLEDO	
Nov. 5	at Temple	
Nov. 12	BOWLING GREEN	
Nov. 18	BUFFALO	

2008 Results (2-10)

/ANDERBILT	L, 34-13
t Michigan	L, 16-6
CHARLESTON SOUTH.	W, 38-27
t Cincinnati	L, 45-20
TEMPLE	L, 28-10
t Northern Illinois	L, 17-13
t Bowling Green	W, 27-20
KENT STATE	L, 54-21
t Buffalo	L, 37-17
BALL STATE	L, 31-16
t Toledo	L, 42-14
OHIO	L, 41-26



OPPONENT INFORMATION • 2009 OPPONENTS

Akron

Zips

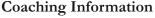
Nov. 20 • 5:30 p.m. (ESPNU)

General Information

Location: Akron, OH **Founded:** 1870 Enrollment: 25,103 President: Dr. Luis M. Proenza

Athletics Director: Mack Rhoades Conference: Mid-American Conference (East Division)

Nickname: Zips Colors: Blue and Gold Stadium: InfoCision Stadium Playing Surface: ProGrass



Head Coach: J.D. Brookhart Record at Akron: 27-33 (five years)

Career Record: Same

Best Time to Reach Coach: Arrange with SID



J.D. Brookhart Head Coach

Team Information

2008 Record: 5-7 2008 Bowl: None

Starters Lost: 9

Basic Offense: Spread/Multiple Basic Defense: Multiple/3-3-5 **Starters Returning: 18**

All-Time Series: BGSU leads 10-7-0

Media Information

Football Contact: Mike Cawood Office Phone: 330-972-6292 Cell Phone: 330-571-4145 Email: cawood@uakron.edu SID Fax: 330-374-8844

Press Box Number: 330-798-1278 Website: www.GoZips.com



Chris Jacquemain Quarterback

2009 Schedule Sept. 5 at Penn State Sept. 12 MORGAN STATE Sept. 19 **INDIANA** at Central Michigan Sept. 26 Oct. 10 OHIO Oct. 17 at Buffalo Oct. 24 at Syracuse Oct. 31 at Northern Illinois Nov. 7 KENT STATE Nov. 13 TEMPLE Nov. 20 at Bowling Green Nov. 27 EASTERN MICHIGAN

2008 Results	(5-7)
at Wisconsin	L, 38-17
at Syracuse	W, 42-28
BALL STATE	L, 41-24
at Army	W, 22-3
CINCINNATI	L, 17-15
at Kent State	W, 30-27
BOWLING GREEN	L, 37-33
at Eastern Michigan	W, 42-35
TOLEDO	W, 47-30
BUFFALO	L, 43-40
at Ohio	L, 49-42
at Temple	L, 27-6

Toledo

Rockets

Nov. 27 • TBA (ESPNU)

Doyt Perry Stadium Bowling Green, Ohio

General Information

Location: Toledo, OH Founded: 1872 Enrollment: 22,336 President: Dr. Lloyd Jacobs Athletics Director: Michael O'Brien

Conference: Mid-American Conference (West Division)

Nickname: Rockets

Colors: Midnight Blue and Gold

Stadium: Glass Bowl Playing Surface: NeXturf

Coaching Information

Head Coach: Tim Beckman Record at Toledo: 0-0 (first year)

Career Record: Same

Best Time to Reach Coach: Arrange with SID

Team Information

2008 Record: 3-9 2008 Bowl: None Basic Offense: Spread Basic Defense: Multiple Starters Returning: 20 Starters Lost: 4

All-Time Series: BGSU leads 38-31-4

Media Information

Football Contact: Paul Helgren Office Phone: 419-530-4918 Cell Phone: 419-262-3816 Email: paul.helgren@utoledo.edu SID Fax: 419-530-4930

Press Box Number: 419-530-3732 Website: www.utrockets.com





Tim Beckman-Head Coach



Barry Church Safety

2009 Schedule		
Sept. 5	at Purdue	
Sept. 11	COLORADO	
Sept. 19	OHIO STATE	
Sept. 26	at Fla. International	
Oct. 3	at Ball State	
Oct. 10	WESTERN MICHIGAN	
Oct. 17	NORTHERN ILLINOIS	
Oct. 24	TEMPLE	
Oct. 31	at Miami	
Nov. 11	at Central Michigan	
Nov. 20	EASTERN MICHIGAN	
Nov. 27	at Bowling Green	

2008 Results ((3-9)
at Arizona	L, 41-16
at Eastern Michigan	W, 41-17
FRESNO STATE	L, 55-54
FLA. INTERNATIONAL	L L, 35-16
BALL STATE	L, 31-0
at Michigan	W, 13-10
at Northern Illinois	L, 38-7
CENTRAL MICH.	L, 24-23
at Akron	L, 47-30
at Western Michigan	L, 27-17
MIAMI	W, 42-14
BOWLING GREEN	L, 38-10



OPPONENT INFORMATION • SERIES RECORDS

AKR	ON
(BG LEAI	DS, 10-7
1941	UA
1095#	BC.

(BG LEADS, 10-7	7-0)		
1941UA	8	BG	0
1985#BG	27	UA	22
1989#UA	38	BG	24
1992BG	24	UA	3
1993#BG	49	UA	7
1994BG	45	UA	0
1995#BG	50	UA	12
1996 UA	21	BG	14
1997BG	31	UA	28
1998#BG	58	UA	21
1999UA	55	BG	25
2000#UA	27	BG	21
2001BG	16	UA	11
2005#UA	24	BG	14
2006BG	28	UA	35
2007#UA	20	BG	44
2008BG	37	UA	33

BALL STATE

DALLSIAIL					
(BGSU LEADS,	19-8-	1)			
1942BG	26	BS	14		
1946#BG	13	BS	0		
1968#BG	62	BS	8		
1975#BS	27	BG	20		
1978#BS	39	BG	14		
1979BS	38	BG	23		
1980#BG	24	BS	21		
1981BG	14	BS	10		
1982#BG	28	BS	7		
1983#BG	45	BS	30		
1984BG	38	BS	13		
1985BG	31	BS	6		
1986#BG	20	BS	17		
1987BG	24	BS	0		
1988#BS	34	BG	10		
1989#BS	28	BG	3		
1990BS	16	BG	6		
1991BG	14	BS	13		
1992#BG	38	BS	6		
1993BG	26	BS	26		
1994#BG	59	BS	36		
1995BS	30	BG	10		
1996#BS	16	BG	11		
1999#BG	35	BS	14		
2002#BG	38	BS	20		
2003BG	41	BS	14		
2004#BG	51	BS	13		
2005BG	40	BS	31		

BOISE STATE

(BOISE S	TATE I		6 20	\
`				/
2005	BG	20	BS	48
2008	BG	7	BS	20

BUFFALO

(BG LEAI	DS, 4-2-	$\cdot 0)$		
2000	UB	20	BG	17
2001#	BG	35	UB	0
2005	BG	27	UB	7
2006#	UB	40	BG	48

2007 2008#		_	
CEN	TR	Al	

(BG LEADS, 21-17-0)

(DG LEAI	JS, 41	17-0)		
1924	СМ	21	BG	0
1926#	BG	13	CM	0
1931#	BG	6	CM	0
1943#	BG	36	CM	0
1944	BG	20	CM	19
1945#	BG	19	CM	6
1946	СМ	7	BG	0
1947#	BG	20	CM	19
1948	BG	13	CM	12
1949#	BG	20	CM	0
1950	СМ	12	BG	0
1952#	BG	20	CM	7
1976#	СМ	38	BG	28
1977	СМ	35	BG	28
1978#	СМ	38	BG	7
1979#	СМ	24	BG	0
1980		32	BG	10
1981#	СМ	6	BG	3
1982	BG	34	CM	30
1983#	BG	15	CM	14
1984	СМ	42	BG	21
1985#	BG	23	CM	18
1986	СМ	20	BG	10
1987#	BG	18	CM	17
1988		21	BG	3
1989#	BG	24	CM	20
1990		17	BG	0
1991#	BG	17	CM	10
1992		17	CM	14
1993		17	BG	15
1994#		36	BG	33
1995	СМ	22	BG	16
1996#		31	CM	27
1999#	BG	31	CM	7
2002	BG	45	CM	35
2003#	BG	23	CM	3
2004		38	CM	14
2006	СМ	31	BG	14

KENT STATE

	II	11	11.	
(BG LEAI	OS, 54-1	16-6)		
1920	BG	7	KS	0
1921#	BG	0	KS	0
1922	BG	6	KS	0
1927	BG	13	KS	0
1928#	BG	6	KS	6
1934#	BG	0	KS	0
1935	KS	45	BG	0
1936#	KS	6	BG	0
1937	BG	13	KS	13
1938#	KS	7	BG	3
1939	BG	34	KS	0
1940#	KS	13	BG	0

1941BG	12	KS	6
1942#KS	7	BG	0
1946BG	13	KS	0
1947#BG	21	KS	18
1948BG	23	KS	14
1949#BG	27	KS	6
1950KS	19	BG	6
1951#BG	27	KS	27
	44	KS	21
1952BG			
1953#KS	41	BG	7
1954KS	28	BG	25
1955BG	6	KS	6
1956#BG	17	KS	0
1957BG	13	KS	7
1958#KS	8	BG	7
1959BG	25	KS	8
1960#BG	28	KS	0
1961BG	21	KS	6
1962#BG	45	KS	6
1963BG	18	KS	3
1964#BG	41	KS	0
1965BG	7	KS	6
1966#KS	35	BG	12
1967BG	7	KS	6
1968#BG	30	KS	7
1969BG	7	KS	0
1970#BG	44	KS	0
1971BG	46	KS	33
1972#KS	14	BG	10
1973KS	21	BG	7
1974#BG	26	KS	10
1975+BG	35	KS	9
1976#BG	17	KS	13
1977BG	14	KS	10
1978#BG	28	KS	20
1979BG	28	KS	17
1980#BG	24	KS	3
1981#BG	13	KS	7
1982BG	41	KS	7
1983#BG	38	KS	3
1984BG	27	KS	10
1985#BG	26	KS	14
1986BG	31	KS	15
1987#BG	30	KS	20
1988KS	31	BG	19
1989#BG	51	KS	28
1990BG	20	KS	16
1991#BG	35	KS	7
1992BG	28	KS	22
1993#BG	40	KS	7
1993#BG 1994BG	22	KS	16
1994BG	26	KS	15
1996#BG	31	KS	24
1990#KS	29	BG	20
1997BG	42	KS	21
1999KS	41	BG KS	27
2000BG	18	17.0	11

2001#.....BG 24 KS 2002.....BG 45 KS 14 2003#.....BG 42 KS 33 2005.....BG 24 KS 14

2006#.....KS 38 BG

2007.....BG 31 KS 20 2008#.....KS 30 BG 45

3

+ :	at C	leve	land	Μι	ınic	ipal	Stad	lium	
-----	------	------	------	----	------	------	------	------	--

MARSHALL

MIMICULIA					
(BG LEADS, 20-7	7-0)				
1954#MU	26	BG	19		
1955BG	27	MU	26		
1956#MU	12	BG	34		
1957BG	14	MU	7		
1958#MU	7	BG	21		
1959BG	51	MU	7		
1960#MU	7	BG	14		
1961BG	40	MU	10		
1962#MU	6	BG	48		
1963BG	21	MU	14		
1964#MU	0	BG	28		
1965BG	20	MU	6		
1966#MU	6	BG	14		
1967BG	9	MU	7		
1968#MU	28	BG	54		
1969BG	16	MU	21		
1970#MU	24	BG	26		
1971BG	10	MU	12		
1972#MU	7	BG	46		
1973BG	24	MU	21		
1974#MU	5	BG	28		
1997BG	0	MU	28		
1998#MU	13	BG	34		
1999 MU	35	BG	16		
2000#MU	20	BG	13		
2001BG	31	MU	37		
2004#MU	35	BG	56		

MIA	MI			
MU LEA	NDS, 41-	19-5)		
 1941	MU	9	BG	0
1942#	BG	7	MU	6
1943	MU	45	BG	6
1944+	MU	28	BG	7
1945	MU	26	BG	0
1946#	MU	6	BG	0
1947	MU	33	BG	19
1950#	MU	54	BG	6
1951	MU	46	BG	7
1952#	MU	42	BG	7
1953	MU	47	BG	0
1954#	MU	46	BG	7
1955	MU	7	BG	0
1956#	BG	7	MU	7
1957#	MU	13	BG	7
1958	MU	28	BG	14
1959#	BG	33	MU	16
1960	BG	21	MU	12
1961#	MU	7	BG	6
1962	BG	24	MU	24
1963#	MU	21	BG	12
1964	BG	21	MU	18
1965#	MU	23	BG	7
1966	BG	17	MU	14
1967#	MU	9	BG	7
1968	MU	31	BG	7

1969#.....BG 3 MU 0

1970...... MU 7 BG



OPPONENT INFORMATION • SERIES RECORDS

1971#BG	33	MU	7	1964#OU	21	BG	0	1952BG	29	UT	19
1972BG	16	MU	7	1965BG	17	OU	7	1953#UT	20	BG	19
1973#MU	31	BG	8	1966#BG	28	ΟU	0	1954UT	38	BG	7
1974MU 1975#MU	34	BG	10	1967OU	31	BG	7	1955#BG	39	UT	0
1975#MU	20 9	BG BG	17 7	1968#OU	28	BG	27	1956BG	34	UT	12
1977# MU	33	BG	13	1969BG 1970#OU	23 34	OU BG	16 7	1957#BG 1958BG	29 31	UT UT	0 16
1978MU	18	BG	7	1970#BG	20	OU	19	1959#BG	51	UT	21
1979#MU	21	BG	3	1972#BG	17	OU	0	1960BG	14	UT	3
1980MU	7	BG	3	1973OU	24	BG	23	1961#BG	17	UT	6
1981#BG	7	MU	7	1974#OU	33	BG	22	1962BG	28	UT	13
1982 MU	17	BG	12	1975BG	19	OU	17	1963#BG	22	UT	20
1983#BG	17	MU	14	1976#OU	31	BG	26	1964BG	31	UT	14
1984BG	41	MU	10	1977BG	39	OU	27	1965#BG	21	UT	14
1985#BG	28	MU	24	1978#OU	19	BG	15	1966BG	14	UT	13
1986MU	24	BG	7	1979OU	48	BG	21	1967#UT	33	BG	0
1987MU 1988#BG	17 21	BG	7 21	1980#OU	21	BG	20	1968BG	0	UT	0
1989MU	17	MU BG	13	1981OU	23	BG	21	1969#UT	27	BG	26
1990#BG	10	MU	10	1982#BG 1983BG	40	OU	21	1970UT	20	BG BC	7
1991BG	17	MU	7	1984#BG	24 28	OU OU	20 7	1971#UT 1972BG	24 19	BG UT	8
1992#BG	44	MU	24	1985BG	38	OU	17	1972BG	49	UT	35
1993BG	30	MU	25	1986#BG	21	OU	16	1974UT	24	BG	19
1994#BG	27	MU	16	1987BG	28	OU	7	1975#BG	34	UT	17
1995#MU	21	BG	0	1988#BG	42	OU	0	1976BG	29	UT	28
1996BG	14	MU	10	1989BG	31	OU	28	1977#BG	21	UT	13
1997#BG	28	MU	21	1990#BG	10	OU	10	1978BG	45	UT	27
1998MU	24	BG	12	1991BG	45	OU	14	1979#UT	23	BG	17
1999#MU	45	BG	31	1992#BG	31	ΟU	14	1980BG	17	UT	6
2000MU	24	BG	10	1993BG	20	OU	0	1981#BG	38	UT	0
2001#MU 2003MU	24 33	BG BG	21 10	1994#BG	32	OU	0	1982UT	24	BG	10
2003#MU	49	BG	27	1995#BG	33	OU	7	1983#UT	6	BG	3
2005BG	42	MU	14	1996OU 1997OU	38 24	BG BG	0	1984UT 1985#BG	17 21	BG UT	6
2006#MU	9	BG	7	1998#BG	35	OU	7	1986UT	22	BG	3
2007BG	14	MU	47	1999OU	17	BG	14	1987#BG	20	UT	6
2008#MU	27	BG	20	2000#OU	23	BG	21	1988UT	34	BG	5
MICCOL	TD	т		2001BG	17	OU	0	1989#BG	27	UT	23
MISSOU	JK	1		2002#BG	72	OU	21	1990UT	19	BG	13
(BG LEADS, 3-1-	,			2004BG	41	OU	16	1991#BG	24	UT	21
1995BG	17	MU	10	2005#BG	38	ΟU	14	1992BG	10	UT	9
1998BG	0	MU	37	2006BG	21	OU	9	1993#BG	17	UT	10
2001BG 2002#MU	20 28	MU BG	13 51	2007#OU	38	BG	27	1994BG	31	UT	16
	20	DG	31	2008BG	28	OU	3	1995#UT	35	BG	16
OHIO				TOLED	\mathbf{O}			1996UT 1997#UT	24 35	BG BG	16 20
(BG LEADS, 37-2	21 2)			(BG LEADS, 38-3				1998UT	24	BG	16
1945BG	6 6	OU	0	1919#UT	6	BG	0	1999#BG	34	UT	23
1947#BG	2	OU	0	1921BG	20	UT	7	2000UT	51	BG	17
1948BG	13	OU	7	1922BG	6	UΤ	6	2001#BG	56	UT	21
1951OU	28	BG	7	1923UT	27	BG	0	2002UT	42	BG	24
1952#OU	33	BG	14	1924UT	12	BG	7	2003#BG	31	UT	23
1953OU	22	BG	14	1928#BG	14	UT	0	2004BG	41	UT	49
1954#OU	26	BG	14	1929BG	0	UT	0	2005#(2OT) UT	44	BG	41
1955BG	13	OU	0	1930#BG	0	UT	0	2006BG	21	UT	31
1956#BG	41	OU	27	1932#BG	12	UT	6	2007#UT	10	BG	37
1957BG	7	OU	7	1933UT	26	BG	7	2008BG	38	UT	10
1958#BG	33	OU	6	1934#UT	22	BG BC	0	TROY			
1959BG	13	OU	9	1935UT 1948BG	63 21	BG UT	0 6	FIRST MEETING	-		
1960#OU 1961BG	14 7	BG OU	7 6	1949UT	20	BG	19	THOT MEETIN	J		
1962#BG	7	OU	6	1950BG	39	UT	14				
1963OU	16	BG	0	1951UT	12	BG	6	# denotes BGSU	home	e game	S
-,00	-0	20	9	1		_	-			5 •	

[#] denotes BGSU home games



OPPONENT INFORMATION • MAC

Since its inception in 1946, the Mid-American Conference has progressively grown and developed into one of the most aggressive Division I conferences in the country. One of only 11 football Bowl Subdivision (FBS) conferences, the MAC named Dr. Jon Steinbrecher as its eighth commissioner in the 63-year history of the league this past March. Steinbrecher came to the MAC after serving for six years as the commissioner of the Ohio Valley Conference.

The league has grown its commitment to championships by expanding to six its number of neutral site post season events – football (Detroit's Ford Field), volleyball (Toledo's SeaGate Centre), men's and women's basketball (Cleveland's Quicken Loans Arena), softball (Akron's Firestone Stadium) and most recently baseball (Chillicothe's VA Memorial Stadium).

The MAC tied a league record in 2008 with five schools participating in bowl games - Buffalo (International); Ball State (GMAC); Central Michigan (Motor City); Western Michigan (Texas); and Northern Illinois (Independence Bowl). The 2008 season also saw the first MAC football team ranked in the Top 25 since 2003. Ball State was ranked as high as 12th in the BCS Standings, 12th in the AP and 13th in the USA Today Poll. The Cardinals were ranked in all three polls for 10 straight weeks. MAC football teams won a league record four games versus opponents from the Big Ten. Toledo became the first MAC team to ever beat Michigan in Ann Arbor; Ball State won its first-ever game against a Big Ten foe when the Cardinals beat Indiana; Central Michigan also defeated Indiana; and Western Michigan beat Illinois in a game played at Ford Field.

In its partnership with ESPN, the MAC signed an eight-year rights agreement through the 2016-2017 academic year for football, as well as men's and women's basketball. The deal will be the most extensive in the 63-year history of the conference. The new deal calls for a minimum of 25 events annually to be produced and aired on an ESPN platform including the men's and women's basketball championships, a regular-season MAC presence on ESPN, the Marathon MAC Football Championship and a minimum of 11 regular-season football games.

Women's athletics shined for the MAC this past year. For the first time in the history of the conference the MAC sent three teams to the NCAA women's volleyball tournament (Miami,

Ohio and West-Michigan). Western Michigan became only the third team to make it to the Sweet Sixteen (Ohio 2005 and Western Michigan 1983). In women's basketball MAC Tournament Champion Ball

State upset perennial national power Tennessee in the first round of the NCAA tournament handing the Lady Vols their first ever loss in the opening round of the NCAA tournament. The victory was named "Pontiac Game Changing Performance" of the 2009 NCAA Women's Basketball Tournament, while first year head coach Kelly Packard was named Maggie Dixon Division I Rookie Coach of the Year by the WBCA.

Akron continued its dominance of MAC men's soccer with its 11 regular-season championship to go along with its sixth MAC Tournament title – both league records. The Zips were ranked as high as No. 2 during the season and reached the Sweet Sixteen of the NCAA Tournament before falling to Northwestern, 1-0. Steve Zakuani, who helped guide the University of Akron men's soccer program to a record-setting campaign in 2008, was the first overall pick of the 2009 Major League Soccer Super Draft. Zakuani earned 2008 MAC Men's Soccer Player of the Year honors

The Mid-American

Conference

24 Public Square, 15th Floor Cleveland, Ohio 44113 (216) 566-4622 www.mac-sports.com



Jon Steinbrecher Commissioner



Bob Gennarell Associate Commissioner



Ford Field - Home of the Motor City Bowl and the MAC Championship



OPPONENT INFORMATION • MAC BIO

and was a finalist for the Hermann Trophy, which goes to the best men's soccer player in the country.

The conference now has national leadership positions on the following NCAA committees: Warde Manual, Buffalo (Academic Cabinet); Susan Lipnickey, Miami (Leadership Council and Infractions Appeals); Derrick Gragg, Eastern Michigan (Legislative Council); Dr. John Peters, Northern Illinois (Board of Directors); Tom Collins, Ball State (Amateurism Cabinet); Kelly Andrews, Toledo (Awards, benefits, Expenses & Financial Aid Cabinet); Stephannnie Harvey-Vandenburg, Eastern Michigan (Recruiting & Athletic Personal Issues Cabinet); Brad Bates, Miami (Academic Performance); Eileen Jennings, Central Michigan (Infractions); Ted McKown, Kent State (International Students Records); Jim Klein, Toledo (Legislative Review & Interpretations); Karin Lee, Ball State (Minority Opportunities and Interest); Melody Reifel Werner, Eastern Michigan (Research); Catharine Marsszeky, Kent State (Student-Athlete Advisory); Lee Merserve, Bowling Green (Walter Byers Scholarship).

The MAC also has representation on Division I Sport Committees and related governing groups: Cathy O'Donnell, Kent State (Field Hockey); Dave Heeke, Central Michigan (Football Issues); Marling "Newt" Engle, Akron (Rifle); Karin Lee, Ball State (Tennis); Rich Ceronie (Track & Field); Laing Kennedy, Kent State (Men's

Basketball); Charlie Coles, Miami (Men's Basketball Issues); Jim Schaus, Ohio and Reggie Witherspoon, Buffalo (Men's Basketball Rules); Steven Cady, Miami (Men's Ice Hockey); Mary Lu Gribschaw, Akron (Men's Soccer); Greg Christopher, Bowling Green (Women's Basketball); Anucha Brown-Sanders, Buffalo and Donyale Canada, MAC (Women's Basketball Issues); Curt Miller, Bowling Green (Women's Bas-

ketball Rules); Jerry Reighard, Central Michigan (Gymnastics); Matt Wolfert, Ball State (Women's Soccer); Dee Abrahamson, Northern Illinois (Women's Softball Rules); Derek van der Merwe, Central Michigan (Wrestling).

From two-time Super Bowl quarterback winning Ben Roethlisberger (Miami University), NFL Defensive MVP James Harrison (Kent State University), British Open winner Ben Curtis (Kent State University), World Series winning manager Bob Brenly (Ohio University) and Olympic bobsled team member Brock Kreitzburgh (University of Toledo), the Mid-American Conference continues to excel in producing leaders in the world of athletics.

History of the MAC

Based in Cleveland since July 1999 following a 15-year stay in Toledo, Ohio, the MAC has established historic measurements in both football and men's and women's basketball since moving to Northeast Ohio.

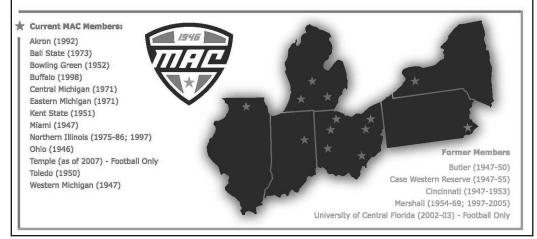
The Mid-American Conference was founded as a five-school league on February 24, 1946 in Columbus, Ohio with Ohio, Butler, Cincinnati, Wayne State and Western Reserve admitted as charter members. The Mid-American Conference has 12 full-time schools and a

13th, Temple, for football only. Comprising the East Division is the University of Akron (joined in 1992), Bowling Green State University (1952), University at Buffalo (1998), Kent State University (1951), Miami University (1947), Ohio University (1946) and Temple University (2007). The West Division members are Ball State University (1973), Central Michigan University (1971), Eastern Michigan University (1971), Northern Illinois University (1975-86, 1997), University of Toledo (1950) and Western Michigan University (1947).

In 1946 men's basketball was the first competitive sport in the MAC, which now sponsors a total 23 sports. Women's sports were brought into the conference's structure in 1980.

For men, championships (11) are sponsored in football, basketball, baseball, cross country, soccer, swimming and diving, indoor track and field, outdoor track and field, wrestling, golf and tennis.

For women, championships (12) are sponsored in basketball, softball, volleyball, cross country, field hockey, golf, soccer, swimming and diving, gymnastics, indoor track and field, outdoor track and field and tennis.





OPPONENT INFORMATION • BOWLS



MOTOR CITY BOWL

Contact Information Motor City Bowl Ford Field Executive Offices 2000 Brush Street Detroit MI 48226 313-262-2010 phone 313-262-2009 fax www.motorcitybowl.com

BOWL STAFF

George Perles, CEO Ken Hoffman, Executive Director Tim Moore, Media Relations Don Loding, Operations

2009 FACTS

Date: December 26, 2009 Time: 1:00 p.m. Site: Ford Field Capacity: 80,311 Teams: MAC vs. Big Ten Coverage: Live on ESPN

MOTOR CITY BOWL

The Motor City Bowl will feature teams from the Mid-American Conference and the Big Ten.

In 2003, BGSU defeated Northwestern 28-24, in the first ever post-season meeting between the two conferences.

Under the direction of former Michigan State University head football coach George Perles, the Motor City Bowl has teamed with the MAC since the Bowl's inception in 1997 to feature some of the nation's top players in a highly competitive postseason environment.

Perles, the bowl's Chief Executive Officer, and Ken Hoffman, Executive Director, have secured sponsorship from the Big Three Automakers – Ford, Daimler Chrysler and General Motors.

The MAC and the Motor City Bowl have a perpetual contract

assuring the conference and the Bowl of an affiliation for as long as the bowl and the conference both exist.

Played at Ford Field, also home of the National Football League's Detroit Lions, the Motor City Bowl is easily accessible to MAC fans and alumni.

MOTOR CITY BOWL RESULTS

2008-Florida Atl. 24, Central Michigan 21
2007-Purdue 51, Central Michigan 48
2006-Central Michigan 31, Middle
Tennessee 14
2005-Memphis 38, Akron 31
2004-Connecticut 39, Toledo 10
2003-Bowling Green 28, Northwestern 24
2002-Boston College 51, Toledo 25
2001-Toledo 23, Cincinnati 16
2000-Marshall 25, Cincinnati 14
1999-Marshall 21, BYU 3
1998-Marshall 48, Louisville 29
1997-Ole Miss 34, Marshall 31



GMAC BOWL

1000 Hillcrest Rd. Suite 115 Mobile, Alabama 36609 Phone: (334) 635-0011 Fax: (334) 635-0014 www.mobilealbowl.com

BOWL STAFF

Jerry Silverstein, President Bud Ratliff, General Manager Kelley Wright, Media Specialist

2008 FACTS

Date: January 6, 2010 Time: 7 p.m. Site: Ladd-Peoples Stadium Capacity: 40,000 Teams: MAC vs. ACC Coverage: Live on ESPN

GMAC BOWL

With 2009 marking its 12th season, the GMAC Bowl has an agreement with the Mid-American Conference to provide a team from the league to face the No. 2 choice from Conference USA in the annual post-season holiday bowl game.

In 2004, BGSU defeated Memphis, 52-35 in the Falcons' first visit to Mobile.

The inaugural Mobile Alabama Bowl in 1999 featured TCU stopping East Carolina 28-14. In the 2000 contest had the Horned Frogs dropping a 28-21 decision to Southern Miss before a capacity crowd of 40,600. In 2001, Marshall rallied from a 30-point deficit to edge East Carolina, 64-61 in double overtime in the highest scoring game in bowl history.

GMAC BOWL RESULTS

2009-Tulsa 45, Ball State 13
2008-Tulsa 63, Bowling Green 7
2006-Southern Miss 28, Ohio 7
2005-Toledo 45, UTEP 13
2004-Bowling Green 52, Memphis 35
2003-Miami 49, Louisville 28
2002-Marshall 38, Louisville 15
2001-Marshall 64, ECU 61 (2 OT)
2000-So. Mississippi 28, TCU 21
1999-TCU 28, East Carolina 14



INTERNATIONAL BOWL

1223 Turner Ste. 300 Lansing, MI Phone: (517) 416-0550 Fax: (517) 416-0468 www.internationalbowl.org

2008 FACTS

Date: January 2, 2010 Time: Noon Site: Rogers Centre Capacity: 53,506 Teams: MAC vs. Big East Coverage: Live on ESPN2

INTERNATIONAL BOWL


The International Bowl is in its fourth year of existence. The contest will include a Mid-American Conference team as well as a Big East squad inside the Rogers Centre in Toronto, Ontario.

Ken Hoffman, who is also the associated with the Motor City Bowl, is the director of this new bowl game.

2006 marked the first year of the International Bowl.

INTERNATIONAL BOWL RESULTS

2008- UConn 38, Buffalo 20 2007-Rutgers 52, Ball State 30 2006-Cincinnati 27, Western Michigan 24



Ladd-Peoples Stadium - Home of the GMAC Bowl



MAC COMPOSITE SCHEDULE

Sep. 3 – Thursday

North Texas at Ball State Troy at Bowling Green Coastal Carolina at Kent State Villanova at Temple

Sep. 5 – Saturday

Central Michigan at Arizona Army at Eastern Michigan Northern Illinois at Wisconsin Toledo at Purdue Western Michigan at Michigan Akron at Penn State Buffalo at UTEP Miami vs. Kentucky (at Cincinnati) Connecticut at Ohio

Sep. 11 - Friday

Colorado at Toledo, 9 pm (ESPN)

Sep. 12 - Saturday

New Hampshire at Ball State Central Michigan at Michigan State Eastern Michigan at Northwestern Western Illinois at Northern Illinois Western Michigan at Indiana Morgan State at Akron Bowling Green at Missouri Pitt at Buffalo Kent State at Boston College Miami at Boise State Ohio at North Texas

Sep.19 - Saturday

Ball State at Army
Alcorn State at Central Michigan
Eastern Michigan at Michigan
Northern Illinois at Purdue
Toledo vs. Ohio State (at Cleveland)
Miami at Western Michigan
Indiana at Akron
Bowling Green at Marshall
Buffalo at UCF
Iowa State at Kent State
Cal Poly at Ohio
Temple at Penn State

Sep. 26 – Saturday

Ball State at Auburn
Akron at Central Michigan
Idaho at Northern Illinois
Toledo at FIU
Hofstra at Western Michigan
Boise State at Bowling Green
Buffalo at Temple
Miami at Kent State
Ohio at Tennessee

Oct. 3 - Saturday

Toledo at Ball State Central Michigan at Buffalo Temple at Eastern Michigan Western Michigan at Northern Illinois Ohio at Bowling Green Kent State at Baylor Cincinnati at Miami

Oct. 10 - Saturday

Ball State at Temple
Eastern Michigan at Central Michigan
Western Michigan at Toledo
Ohio at Akron
Bowling Green at Kent State
Gardner Webb at Buffalo
Miami at Northwestern

Oct. 17 - Saturday

Bowling Green at Ball State Central Michigan at Western Michigan Kent State at Eastern Michigan Northern Illinois at Toledo Akron at Buffalo Miami at Ohio Army at Temple

Oct. 24 - Saturday

Ball State at Eastern Michigan Central Michigan at Bowling Green Northern Illinois at Miami Temple at Toledo Buffalo at Western Michigan Akron at Syracuse Kent State at Ohio

Oct. 31 – Saturday

Ohio at Ball State Central Michigan at Boston College Eastern Michigan at Arkansas Akron at Northern Illinois Toledo at Miami Western Michigan at Kent State Temple at Navy

Nov. 3 – Tuesday

Bowling Green at Buffalo, 7 pm (ESPN2)

Nov. 5 – Thursday

Eastern Michigan at Northern Illinois, 7:30 pm (ESPNU*) Miami at Temple, 7:30 pm (ESPNU*)

Nov. 7 – Saturday

Western Michigan at Michigan State Kent State at Akron

Nov. 10 – Tuesday

Ohio at Buffalo, 7 pm (ESPN2)

Nov. 11 - Wednesday

Toledo at Central Michigan, 8 pm (ESPN2)

Nov. 12 – Thursday

Ball State at Northern Illinois, 6 pm (ES-PNU*) Bowling Green at Miami, 6 pm (ESPNU*)

Nov. 13 - Friday

Temple at Akron, 8 pm (ESPNU)

Nov. 14 – Saturday

Western Michigan at Eastern Michigan

Nov. 18 - Wednesday

Central Michigan at Ball State, 6/8 pm (ESPN2/ESPNU*) Buffalo at Miami, 6/8 pm (ESPN2/ESPNU*)

Nov. 20 – Friday

Eastern Michigan at Toledo Akron at Bowling Green, 5:30 (ESPNU)

Nov. 21 - Saturday

Northern Illinois at Ohio Kent State at Temple

Nov. 24 – Tuesday

Ball State at Western Michigan, 7 pm (ESPN2)

Nov. 27 – Friday

Northern Illinois at Central Michigan, tbd (ESPNU/ESPN360*)
Eastern Michigan at Akron, tbd (ESPNU/ESPN360*)
Toledo at Bowling Green, tbd (ESPNU/ESPN360*)
Buffalo at Kent State, tbd (ESPNU/ESPN360*)
Temple at Ohio, tbd (ESPNU/ESPN360*)

Dec. 4 – Friday

Marathon MAC Championship Game, 8 pm (ESPN2) At Ford Field in Detroit

In This Section... Offense/Defense Stats......99-101 Time of Poss./Redzone......103 Third Downs 104 Long Plays......105

2008 STATISTICS



2008 STATS • COMBINED

* Oct 11, 2008 at Akro * Oct 18, 2008 MIAMI * Oct 25, 2008 at Nort * Nov 01, 2008 KENT	W SOTA	Score Att. 27-17 45063 17-42 23184 7-20 32335 45-16 17411 21-24 16217 37-33 17119 20-27 15411 13-16 17163 45-30 10411 28-3 15018 34-40 13284 38-10 11264	Record: All games Conference Non-Conference Team Statistics FIRST DOWNS Rushing Passing Penalty RUSHING YARDAGE Rushing Attempts Average Per Rush Average Per Game	Overall 6-6 4-4 2-2	1-4 1-3	0 239 6 105 0 113 4 21 8 1951 7 462 0 4.2
BULLOCK, Chris GETER, Willie SHEEHAN, Tyler BEAM, Andrew RICE, Jason BARNES, Freddie PRONTY, Tyrone PARTRIDGE, C. BRIGHTON, Derek TEAM Total Opponents	8 9 0 18 -18 12 407 1968 360 1608 12 462 2224 273 1951	avg td lg avg/g 4.5 5 31 36.4 4.2 2 36 32.0 6.7 1 70 37.6 2.3 7 28 19.8 4.9 3 13 18.0 6.7 1 33 10.7 3.9 0 21 9.6 2.2 0 8 0.9 1.0 0 1 0.1 -9.0 0 0 -1.3 -2.0 0 0 -2.2 4.0 19 70 134.0 4.2 22 53 162.6	TDs Rushing PASSING YARDAGE Att-Comp-Int Average Per Pass Average Per Catch Average Per Game TDs Passing TOTAL OFFENSE Average Per Play Average Per Game KICK RETURNS: #-Y PUNT RETURNS: #-Y INT RETURNS: #-Y FUMBLES-LOST PENALTIES-Yards	ards ∕ards	1: 270 411-274-6. 9. 225. 225-359 44-91 19-17: 15-23 21-1. 75-64	9 22 9 2170 9 354-206-15 6 6.1 9 10.5 8 180.8 4 13 7 4121 3 5.1 8 343.4 1 54-1038 2 19-104 9 9-81 2 12-6 1 52-470
SHEEHAN, Tyler BARNES, Freddie TURNER, Anthony RICE, Jason BEAM, Andrew PARTRIDGE, C. TEAM Total	gp effic comp-att-int pp 12 133.56 267-400-9 60- 19 305.10 3.4-0 75. 11 187.87 2-3-0 66. 10 452.80 1-1-0 100. 6 614.80 1-1-0 100. 12 0.00 0-1-0 0. 8 0.00 0-1-0 0. 12 136.92 274-411-9 66. 12 113.33 206-354-15 58.	8 2610 20 48 217 0 31 2 22 3 7 4 1 5 0 42 0 42 4 0 22 1 22 3 0 0 0 0 0 0 7 2709 24 48 225	3.4 3RD-DOWN Convers 0.4 4TH-DOWN Convers 4.2 3.7 Interceptions 0.0 LEWIS, Kenny 0.0 MAHONE, P.J. 5.8 SANDERSON, J.	ions ons	49-39. 29:3 81/17. 12/1! yds avg td 22 5.5 0 22 7.3 0 77 38.5 0 23 11.5 0 20 20.0 0	6 30:24 4 70/164
PARTRIDGE, C. BARNES, Freddie PRONTY, Tyrone TURNER, Anthony WRIGHT, Chris KELLEY, Jermiah PARKS, Marques	gp no. yds avg td 12 58 562 9.7 7 9 40 355 8.9 0 12 29 197 6.8 1 11 26 237 9.1 0 12 22 249 11.3 1 11 19 295 15.5 2 12 19 248 13.1 4 12 19 199 10.5 0	38 46.8 22 39.4 32 16.4 34 21.5 42 20.8 48 26.8 34 20.7 30 16.6	BASLER, Cody HANELINE, John DOZIER, Erique Punting IOVINELLI, Nick TEAM Punt Returns	1 1 1 no. yds 47 1900 2 38	12 12.0 0 25 25.0 0 38 38.0 0	12 25 38 fc i20 50+ blk 7 12 7 2 0 0 0 0
GETER, Willie HODGES, Adrian RICE, Jason HUTSON, Ray SHEEHAN, Tyler CURTIS, Brandon Total	12 17 150 8.8 7 8 10 96 9.6 0 9 5 61 12.2 1 10 4 23 5.8 0 10 4 16 4.0 0 12 1 22 22.0 1 12 1 -1 -1.0 0 12 270 9 9.9 24 12 206 2170 10.5 13	22 12.5 39 12.0 46 6.8 12 2.3 6 1.6 22 1.8 0 -0.1 48 225.8 53 180.8	PARTRIDGE, C. Total Opponents Kick Returns LEWIS, Kenny WILLIAMS, Roger PRONTY, Tyrone WRIGHT, Chris	19 19 no. 23 9 7	172 9.1 0 172 9.1 0 104 5.5 0 yds avg td 561 24.4 0 129 14.3 0 139 19.9 0 25 25.0 0	73 73 19 Ig 62 21 36 25
Field Goals VRVILO, Sinisa Scoring	9-16 56.2 0-0 3-3 3 td fg kick rush	rcv pass dxp saf pt	PARTRIDGE, C. Total Opponents		31 31.0 0 16 16.0 0 0 0.0 0 10 10.0 0 911 20.7 0 038 19.2 0	31 16 0 10 62 50
VRVILO, Sinisa SHEEHAN, Tyler PARTRIDGE, C. SCHEIDLER, Ji. TURNER, Anthony PARKS, Marques BEAM, Andrew KELLEY, Jermiah BULLOCK, Chris BASLER, Cody	- 9-16 41-43	- 0-1 4i 4i 3i 2i 1i 1i	38 All Purpose 9 48 All Purpose 9 42 PARTRIDGE, C. 12 42 TURNER, Antho 11 30 BULLOCK, Chris 12 4 LEWIS, Kenny 12 8 BARNES, Freddi 12 12 Total 12 12 Opponents 12 6 12 12	1 56 400 23 384 19 0 86 35 1608 270	99 0 0 0 0 561 55 0 16 99 172 911	ir total avg/g 0 745 62.1 0 637 57.9 0 583 48.6 22 583 48.6 0 457 50.8 239 5639 469.9 81 5344 445.3
RICE, Jason PRONTY, Tyrone WRIGHT, Chris GETER, Willie HODGES, Adrian	1		6 Total Offense 6 SHEEHAN, Tyler 6 TURNER, Anthony 6 BULLOCK, Chris 6 GETER, Willie	12 9	05 237 2610 02 400 4 02 384	



2008 STATS • INDIVIDUAL

Rushing	gp	att	gain	loss	net	avg	td	lg	avg	ı/a
TURNER, Anthony	11	89	444	44	400	4.5	5	31	36	
BULLOCK, Chris	12	92	404	20	384	4.2	2	36	32	2.0
GETER, Willie	8	45	315	14	301	6.7	1	70	37	'.6
SHEEHAN, Tyler	12	105	457	220	237	2.3	7	28	19	8.0
BEAM, Andrew	6	22	113	5	108	4.9	3	13	18	3.0
RICE, Jason	10	16	127	20	107	6.7	1	33	10).7
BARNES, Freddie	9	22	95	9	86	3.9	0	21	ç	0.6
PRONTY, Tyrone	12	5	12	1	11	2.2	0	8	0	.9
PARTRIDGE, C.	12	1	1	0	1	1.0	0	1	0).1
BRIGHTON, Derek	7	1	0	9	-9	-9.0	0	0	-1	.3
TEAM	8	9	0	18	-18	-2.0	0	0	-2	2.2
Total	12	407	1968	360	1608	4.0	19	70	134	.0
Opponents	12	462	2224	273	1951	4.2	22	53	162	2.6
Deseine		· tt:		44 !		-4		لمة	la.	
Passing SHEEHAN, Tyler	<u>gp</u> 12	133.50		1p-att-i r 7-400-9			<u>yds</u> 610	20	<u>اg</u>	avg/g 217.5
BARNES, Freddie	9	305.10		7- 4 00-8 3-4-0	75		31	20	22	3.4
TURNER, Anthony	11	187.8		2-3-0	66		4	1	5	0.4
RICE, Jason	10	452.80		2-3-0 1-1-0	100		42	0	42	4.2
BEAM, Andrew	6	614.80		1-1-0	100		22	1	22	3.7
PARTRIDGE, C.	12	0.00)-1-0)-1-0		.0	0	0	0	0.0
TEAM	8	0.00		0-1-0 0-1-0		.0	0	0	0	0.0
Total	12	136.9		4-411-9			709	24		225.8
Opponents	12			-354-1			170	13	53	180.8
Receiving	gp	no.	yds	avg	td	lg	avg			
PARTRIDGE, C.	12	58	562	9.7	7	38	46			
BARNES, Freddie	9	40	355	8.9	0	22	39			
PRONTY, Tyrone	12	29	197	6.8	1	32	16			
TURNER, Anthony	11	26	237	9.1	0	34	21			
WRIGHT, Chris	12	22	249	11.3	1	42	20			
KELLEY, Jermiah	11	19	295	15.5	2	48	26			
PARKS, Marques	12	19	248	13.1	4	34	20			
BULLOCK, Chris	12	19	199	10.5	0	30	16			
SCHEIDLER, Ji.	12	17	150	8.8	7	22	12			
GETER, Willie	8	10	96	9.6	0	39	12			
HODGES, Adrian	9	5	61	12.2	1	46		8.8		
RICE, Jason	10	4	23	5.8	0	12		2.3		
HUTSON, Ray	10	4	16	4.0	0	6		.6		
SHEEHAN, Tyler	12	1	22	22.0	1	22		.8		
CURTIS, Brandon	12	1	-1	-1.0	0	0		<u>.1</u>		
Total	12		2709	9.9	24	48	225			
Opponents	12	206	2170	10.5	13	53	180	Ŏ.		

Punt Returns	no	vde	ava.	td	lg
PARTRIDGE, C.	no. 19	<u>yds</u> 172	avg 9.1	0	73
Total	19	172	9.1	0	73
Opponents	19	104	5.5	0	19
Орропень	13	104	5.5	U	13
Interceptions	no.	yds	avg	td	lg
LEWIS, Kenny	4	22	5.5	0	22
MAHONE, P.J.	3	22	7.3	0	17
SMITH, Antonio	2	23	11.5	0	23
SANDERSON, J.	2	77	38.5	0	41
HANELINE, John	1	25	25.0	0	25
BASLER, Cody	1	12	12.0	0	12
REAM, Michael	1	20	20.0	0	19
DOZIER, Erique	1	38	38.0	0	38
Total	15	239	15.9	0	41
Opponents	9	81	9.0	0	28
Kick Returns	no.	yds	avg	td	lg
LEWIS, Kenny	23	561	24.4	0	62
WILLIAMS, Roger	9	129	14.3	0	21
PRONTY, Tyrone	7	139	19.9	0	36
TEAM	1	0	0.0	0	0
HODGES, Adrian	1	31	31.0	0	31
WRIGHT, Chris	1	25	25.0	0	25
BARNES, Freddie	1	16	16.0	0	16
PARTRIDGE, C.	1	10	10.0	0	10
Total	44	911	20.7	0	62
Opponents	54	1038	19.2	0	50
Fumble Returns	no.	yds	avg	td	lg
MAGNONE, A.	1	6	6.0	0	6
LEWIS, Kenny	1	0	0.0	0	0
BRIGGS, Diyral	1	33	33.0	0	33
BASLER, Cody	0	0	0.0	1	0
Total	3	39	13.0	1	33
Opponents	1	3	3.0	0	3



2008 STATS • DEFENSE

			Та	ckles		Sacks	Pass defe	ense	Fumbl	es	blkd		
##	Defensive Leaders	gp	ua	а	tot	tfl/yds	no-yds	int-yds	brup	qbh	rcv-yds	ff	kick
5	MAHONE, P.J.	12	53	42	95			3-22	7				
44	HANELINE, John	12	41	46	87	3.0-16	1.0-14	1-25	4	3			
24	BROWN, Jahmal	12	47	36	83	3.5-5			3				
30	DOZIER, Erique	12	33	45	78	6.0-28	3.5-20	1-38	4	1	2-0	2	
2	SMITH, Antonio	12	41	32	73	6.0-22	1.0-8	2-23	11			2	
4	SANDERSON, J.	12	41	27	68	1.5-2		2-77	8	1			
99	BRIGGS, Diyral	12	36	24	60	13.5-71	9.5-62		1	10	1-33	1	
21	LEWIS, Kenny	12	41	12	53	4.0-6		4-22	6		2-0	1	
45	BASLER, Cody	12	14	28	42	2.0-4	0.5-3	1-12	1	1			
90	REAM, Michael	12	13	14	27	3.0-6		1-20	2	5			
51	MAGNONE, A.	12	12	15	27	2.0-12	1.0-11		1	5	1-6		
40	SCHAEFER, Joe	12	11	14	25	3.5-25	3.0-25		2	1		1	
47	BAKER, Adrian	12	12	7	19	5.0-24	1.5-17			1			
95	DAVIS, Nick	12	6	10	16	1.0-1			1				
92	ALVARADO, Kevin	11	7	9	16	2.5-8				2			
98	JOHNSON, Andrew	11	5	10	15	4.0-20	3.0-19						1
27	RICE, Jason	10	6	7	13					.			
32	MORGAN, Keith	8	7	5	12								
31	WILLIAMS, Roger	11	8	3	11	1.0-1							
72	TORRESSO, Nick	12	3	6	9								
42	FELLS, Eugene	10	3	5	8	1.0-2							
49	AKENBERGER, Z.	9	3	5	8								
52	SCHNEIDER, J.	4	2	4	6	0.5-1							
8	PRONTY, Tyrone	12	3	1	4								
10	MARSHALL, C.	12		4	4								
38	SPENCER, Adrien	3	2	2	4				1				
3	PARKS, Marques	12	1	1	2								
97	SMITH, Darius	6	1	1	2								
37	DAVIS, Aaron	3	1		1								
26	IOVINELLI, Nick	12		1	1								
33	BULLOCK, Chris	12	1		1								
1	PARTRIDGE, C.	12	1		1								
93	HARTUNG, Garth	1	1		1								
36	PARKS, Lewis	11	1		1								
35	WALDRON, Nate	12	1		1								
57	DAHLMAN, Neal	12	1		1								
12	WRIGHT, Chris	12	1		1								
89	SCHEIDLER, Ji.	12	1		1								
75	STEFFY, Shane	12	1		1						<u> </u>		
	Total	12	462	416	878	63-254	24-179	15-239	52	30	6-39	7	1
	Opponents	12	447	447	894	90-370	21-178	9-81	52	21	11-3	14	3



2008 STATS • GAME-BY-GAME

Game	Score	First Downs	Rushing NoYdsTD	Passing C-A-I-Yds-TD	Tot. Off PlYds.	Fum- Lost	Pen- Yards	Third Downs	Poss Time
at Pittsburgh	17	27	35-129-1	29-51-1-264-1	86-393	3-3	2-10	6-16	33:08
BGSU	27	15	28-64-2	26-42-1-190-2	70-254	2-0	7-54	7-18	26:52
Minnesota	42	22	45-164-3	21-25-0-233-3	70-397	1-0	2-20	7-15	34:47
at BGSU	17	22	26-128-1	29-45-1-261-1	71-389	5-4	0-0	5-13	25:13
at Boise State	20	16	33-160-3	18-23-0-180-0	56-340	2-1	8-73	5-10	25:25
BGSU	7	22	36-103-0	22-36-1-204-1	72-307	2-2	7-55	6-17	34:35
at Wyoming	16	18	37-192-2	16-32-4-124-0	69-316	1-1	4-50	6-13	27:30
BGSU	45	22	40-101-3	22-36-0-287-2	76-388	3-1	8-60	6-16	32:30
Eastern Michigan	24	23	38-147-2	22-30-0-263-1	68-410	0-0	6-61	5-14	32:52
at BGSU	21	18	29-94-1	27-34-0-297-2	63-391	2-0	10-80	6-13	27:08
at Akron	33	22	42-206-2	19-34-1-161-2	76-367	1-0	3-29	9-16	32:44
BGSU	37	25	27-175-1	27-42-244-4	69-419	1-1	6-51	6-11	27:16
Miami	27	17	43-218-2	11-24-0129-1	67-347	0-0	4-45	3-14	33:36
at BGSU	20	14	26-80-0	21-34-1-224-2	60-304	0-0	9-101	4-14	26:24
at Northern Illinois	s 16	19	57-233-1	5-12-2-45-0	69-278	0-0	2-21	10-16	38:37
BGSU	13	10	22-76-0	15-21-0-92-1	43-168	1-1	2-15	6-12	21:23
Kent State	30	25	42-259-2	16-32-2-219-2	74-478	2-0	7-41	6-13	28:05
at BGSU	45	23	46-261-4	17-24-2-201-2	70-462	0-0	6-61	8-14	31:55
at Ohio	3	14	28-40-0	13-30-2-188-0	58-228	0-0	6-45	4-12	28:00
BGSU	28	17	34-93-1	23-30-0-229-3	64-322	0-0	7-56	9-15	32:00
Buffalo	40	23	25-74-3	29-41-1-297-3	66-371	0-0	4-35	7-12	24:45
at BGSU	34	22	47-139-4	24-33-1-240-1	80-379	1-0	6-37	9-17	35:15
at Toledo	10	13	37-129-1	7-20-2-67-0	57-196	2-1	4-40	2-13	25:16
BGSU	38	30	46-294-2	21-34-1-240	50-534	4-2	7-71	9-14	34:44

RUSHING	Turner	Geter	Bullock	Sheehan	Rice
at Pittsburgh	8-16	-	7-44	64	-
Minnesota	5-27	8-27	5-40	4-1	-
at Boise State	4-14	5-22	12-49	616	-
at Wyoming	-	11-61	18-61	917	-
Eastern Michigan	8-55	-	15-43	54	-
at Akron	19-126	3-19	-	3-29	-
Miami	12-41	1-2	2-30	7-24	-
at Northern Illinois	10-39	-	7-31	4-5	-
Kent State	8-37	-	12-15	14-109	8-91
at Ohio	2-2	2-0	3-16	12-20	7-32
Buffalo	8-22	3-10	1-3	21-70	116
at Toledo	5-21	12-160	10-52	14-43	-
			•		

PASSING	Sheehan	Beam
at Pittsburgh	24-40-163-1	-
Minnesota	29-44-261-1	-
at Boise State	21-34-200-0	-
at Wyoming	22-35-287-2	-
Eastern Michigan	27-34-297-2	-
at Akron	26-41-239-3	-
Miami	21-34-224-2	-
at Northern Illinois	15-21-0-92-1	-
Kent State	16-23-159-1	
at Ohio	22-29-207-2	1-1-22-1
Buffalo	24-32-240-1	-
at Toledo	20-33-241-3	_

RECEIVING	Barnes	Partridge	Parks	Wright	Pronty	Kelley	Scheidler	Turner	Geter	Bullock
at Pittsburgh	3-21	3-34	2-13	1-7	3-24	-	3-30	2-7	-	7-49
Minnesota	3-21	7-60	1-13	4-57	2-5	5-73	1-5	2-14	2-6	2-7
at Boise State	5-37	4-28	-	1-13	6-74	4-38	1-4	-	1-10	-
at Wyoming	4-15	4-72	5-76	-	2-18	3-47	1-9	-	3-50	-
Eastern Michigan	4-44	6-60	-	1-6	5-16	1-48	2-12	2-6	-	4-53
at Akron	5-59	7-58	2-51	-	4-22	-	2-10	5-42	-	-
Miami	3-21	6-73	-	1-6	1-2	-	1-4	7-88	-	1-18
at Northern Illinois	-	6-21	1-18	1-6	2-1	-	1-16	3-20	-	1-10
Kent State	-	2-7	-	7-96	-	-	4-47	1-17	-	2-37
at Ohio	-	5-63	4-26	4-33	-	2-22	-	-	2-13	1-30
Buffalo	10-107	3-42	1-9	-	2-11	-	1-13	4-43	1-8	15
at Toledo	3-30	5-44	3-42	2-25	2-24	4-67	-	-	1-9	-



2008 STATS • SCORING/RED ZONE/TIME OF POSS.

Scoring Drive A	Scoring Drive Analysis											
	Minus	0-9	10-19	20-29	30-39	40-49	50-59	60-69	70-79	80-89	90-99	
BGSU TD	-	3	3	2	2	3	6	11	6	6	1	
BGSU FG	1	1	1	-	1	4	1	-	-	-	-	
Opponent TD	-	-	2	5	1	6	1	5	12	4	1	
Opponent FG	-	=	-	2	2	2	-	4	1	=	-	

RED ZONE ANALYSIS	s	BGSU				Орг			
	Inside	Scores	TD/FG	Pct.	1	Inside	Scores	TD/FG	Pct.
at Pittsburgh	4	4	4/0	1.000		3	3	2/1	1.000
Minnesota	3	2	1/1	.667		4	4	4/0	1.000
at Boise State	2	1	1/0	.500		3	3	3/0	1.000
at Wyoming	5	4	3/1	.800		2	2	2/0	1.000
Eastern Michigan	2	2	2/0	1.000		4	4	3/1	1.000
at Akron	4	3	3/0	.750		4	4	3/1	1.000
Miami	3	3	1/2	1.000		4	4	2/2	1.000
at Northern Illinois	3	3	1/2	1.000		5	3	1/2	.600
Kent State	6	6	5/1	1.000		5	4	4/0	.800
at Ohio	3	3	3/0	1.000		3	1	0/1	.333
Buffalo	6	4	4/0	.667		4	4	4/0	1.000
at Toledo	5	4	3/1	.800		1	0	0/0	.000

TIME OF POSSESSION						
	Score	Overall	1st Qtr	2nd Qtr	3rd Qtr	4th Qtr
at Pittsburgh	W, 27-17	26:52	4:03	6:06	11:07	5:36
Minnesota	L, 42-17	25:13	7:05	7:56	6:35	3:37
at Boise State	L, 20-7	34:35	9:14	8:31	9:28	7:22
at Wyoming	W, 45-16	32:30	8:10	9:17	8:24	6:39
Eastern Michigan	L, 24-21	27:08	9:16	7:10	2:08	8:34
at Akron	W, 37-33	27:16	8:02	7:11	5:58	6:05
Miami	L, 27-20	26:24	7:06	8:12	6:47	4:19
at Northern Illinois	L, 16-13	21:23	8:43	5:42	3:41	3:17
Kent State	W, 45-30	31:54	9:24	10:13	8:43	3:34
at Ohio	W, 28-3	32:00	9:18	9:24	8:28	4:50
Buffalo	L, 40-34	35:15	5:35	11:05	10:36	7:59
at Toledo	W, 38-10	34:44	8:28	10:49	6:59	8:28



2008 STATS • THIRD DOWNS

When BGSU has the ball...

3rd down and	1	2	3	4	5	6	7	8	9	10+	Total	Pct.
at Pittsburgh	4/4	-	1/1	1/2	1/1	-	0/2	0/1	0/1	0/6	7/18	.388
Minnesota	1/3	0/1	-	2/2	-	-	-	0/1	0/2	2/4	5/13	.385
at Boise State	1/1	3/4	0/1	0/1	1/1	0/1	1/1	-	0/1	0/6	6/17	.353
at Wyoming	2/3	1/1	-	0/1	3/4	-	-	0/3	-	0/4	6/16	.375
Eastern Michigan	-	1/2	1/2	-	-	0/1	2/3	-	-	2/5	6/13	.462
at Akron	1/1	1/1	-	1/2	0/1	1/1	1/1	-	-	1/4	6/11	.545
Miami	2/5	-	-	0/2	-	-	0/1	-	-	1/6	4/14	.286
at Northern Illinois	1/1	-	0/1	1/2	-	2/2	1/1	-	-	1/5	6/12	.500
Kent State	2/2	1/1	-	2/2	1/1	1/1	-	-	1/4	0/3	8/14	.571
at Ohio	1/2	1/1	1/1	1/1	1/1	-	1/1	1/2	1/1	1/5	9/15	.600
Buffalo	4/6	-	0/1	0/1	2/2	2/2	-	1/2	-	0/3	9/17	.529
at Toledo	2/2	1/1	0/1	2/2	1/4	-	3/3	-	-	0/1	9/14	.643

 By Segment
 Conv.-Att.
 Pct

 Third and 1-3
 33/50
 .660

 Third and 4-6
 26/41
 .634

 Third and 7-9
 13/31
 .419

 Third and 10+
 8/52
 .154

When Opponent has the ball...

-	_												
3rd down and	1	2	3	4	5	6	7	8	9	10+	Total	Pct.	
at Pittsburgh	1/1	0/2	1/1	2/3	0/3	1/1	1/2	0/1	-	0/2	6/16	.375	
Minnesota	2/3	1/2	-	1/5	0/1	1/1	1/1	-	1/1	0/1	7/15	.467	
at Boise State	2/2	-	1/2	-	2/4	-	-	0/1	-	0/2	5/10	.500	
at Wyoming	1/1	2/2	1/1	1/1	0/1	1/3	0/1	-	0/2	0/1	6/13	.462	
Eastern Michigan	2/2	0/1	2/3	-	0/1	0/1	1/3	0/1	-	0/2	5/14	.357	
at Akron	3/3	0/1	2/2	1/1	0/1	2/3	0/1	0/2	-	1/2	9/16	.563	
Miami	-	0/2	1/2	0/2	2/2	0/2	0/1	-	-	0/3	3/14	.214	
at Northern Illinois	5/5	0/1	2/2	0/1	-	1/1	0/1	1/1	1/3	0/1	10/16	.625	
Kent State	0/1	-	1/1	3/5	1/1	1/2	-	0/1	-	0/2	6/13	.461	
at Ohio	-	0/1	-	0/1	1/1	0/1	-	1/1	-	3/7	4/12	.333	
Buffalo	2/2	-	1/2	-	2/4	-	-	-	-	2/4	7/12	.583	
a <u>t Toledo</u>	-	-	0/1	1/3	-	1/4	0/2	-	-	0/3	2/13	.154	

By Segment	ConvAtt.	Pct
Third and 1-3	33/49	.673
Third and 4-6	25/60	.417
Third and 7-9	7/26	.269
Third and 10+	6/30	.200



2008 STATS • LONG PLAYS

Yards 73	Type Punt Return	Player(s) Partridge	Opponen vs. Miam
70*	Rush	Geter	at Toledo
62	Kick Return	Lewis	at Akroi
48	Pass	Sheehan to Kelley	vs. Eastern Michigan
46*	Pass	Sheehan to Hodges	vs. Eastern Michigan
42	Pass	Rice to Wright	vs. Kent State
41	Interception Return	Sanderson	at Wyoming
40	Kick Return	Lewis	vs. Miam
39	Pass	Sheehan to Geter	at Wyoming
38	Interception Return	Dozier	at Ohio
38	Pass	Sheehan to Kelley	vs. Minnesot
38	Pass	Sheehan to Partridge	at Wyominş
36	Interception Return	Sanderson	vs. Kent State
36	Kick Return	Pronty	at Boise State
36	Run	Bullock	at Pittsburgl
34	Pass	Sheehan to Turner	vs. Miam
34*	Pass	Sheehan to Parks	at Akroi
34*	Pass	Sheehan to Partridge	at Wyoming
33*	Pass	Sheehan to Kelley	at Toledo
33	Fumble Return	Briggs	at Toledo
33*	Rush	Rice	vs. Kent State
32	Kick Return	Lewis	at Toledo
32	Kick Return	Lewis	vs. Eastern Michigan
32	Pass	Sheehan to Pronty	at Boise State
31	Kick Return	Lewis	at Akron
31	Kick Return	Hodges	at Akron
31	Rush	Turner	at Akror
30	Pass	Sheehan to Bullock	at Ohio
30	Pass	Sheehan to Bullock	vs. Kent State
30	Pass	Sheehan to Turner	vs. Miam
29*	Pass	Sheehan to Partridge	vs. Miam
28	Rush	Turner	vs. Eastern Michigan
28*	Rush	Sheehan	at Wyoming
27	Kick Return	Lewis	at Akror
27	Kick Return	Lewis	at Akror
27*	Pass	Sheehan to Wright	vs. Minnesota
26	Kick Return	Lewis	at Toledo
26	Rush	Rice	vs. Kent State
26	Rush	Bullock	vs. Miam
26	Pass	Sheehan to Kelley	at Wyoming
25	Rush	Sheehan	at Wyoning
25	Interception Return	Haneline	at Ohio
25	FG Block Return	Lewis	vs. Kent State
25	Rush	Turner	vs. Eastern Michigar
25 25			at Toledo
23 24	Kick Return Kick Return	Wright Lewis	vs. Buffalo
24	Kick Return	Lewis	
2 4 24	Kick Return		at Ohio
		Lewis	at Akror
24	Kick Return	Lewis	vs. Eastern Michigar
23*	Pass	Sheehan to Partridge	vs. Buffalo
23	Kick Return	Lewis	vs. Miam
23	Kick Return	Lewis	vs. Miam
23	Interception Return	A. Smith	at Akror
22	Interception Return	Lewis	vs. Buffalo
22	Pass	Sheehan to Parks	at Ohio
22*	Pass	Beam to Sheehan	at Ohio
22	Pass	Sheehan to Bullock	vs. Eastern Michigan
22	Pass	Sheehan to Barnes	vs. Eastern Michigan
22	Kick Return	Pronty	at Boise State
22	Pass	Sheehan to Scheidler	at Pittsburgl
22	Pass	Barnes to Bullock	at Pittsburgl
21	Pass	Sheehan to Barnes	vs. Buffalo
21*	Pass	Sheehan to Scheidler	vs. Kent State
21	Kick Return	Lewis	vs. Miam
21*	Pass	Sheehan to Partridge	at Akror
21	Pass	Sheehan to Parks	at Wyoming
21	Kick Return	Pronty	at Wyoming
21	Kick Return	Williams	at Pittsburgh
21	Kick Return	Williams	at Pittsburgh
21	Rush	Barnes	vs. Minnesota
21	Kick Return	Pronty	at Wyoming
20	Kick Return	Lewis	vs. Buffalo
20	Pass	Sheehan to Turner	at Akror
20	Pass	Sheehan to Parks	at Wyoming
20	Kick Return	Lewis	
20		Ream	at Wyoming
40	Interception Return Pass	Sheehan to Parks	at Wyoming at Wyoming
20*			
20* 20	Kick Return	Williams	vs. Minnesota

	Plays By The Numbers
DIAME	by YardsNoTD
	47
	224
40-49.	5
	0
	31
60±	
Plays	by Type
-	ng11
	g31
,	
	Returns
	ff Returns20
Interce	eptions6
	le Returns1
	1
Total	77
20-Ya	rd Plus By Player
	r6
Bulloc	k6
Partric	lge6
	75
,	5
,	4
Williar	ns3
Sheeha	an3
-	
_	est Plays of the Year
Rushi	ng Play
Willie	Geter (70) at Toledo
	ng Touchdown
Rushi	
	_
	Geter (70) at Toledo
	_
Willie	Geter (70) at Toledo
Willie	_
Willie	Geter (70) at Toledo ng Play
Willie	Geter (70) at Toledo
Willie	Geter (70) at Toledo ng Play
Passir Sheeha	Geter (70) at Toledo ng Play an to Kelley vs. Eastern Michigan (48)
Passir Sheeha Passir	ng Play an to Kelley vs. Eastern Michigan (48) ng Touchdown
Passir Sheeha Passir	Geter (70) at Toledo ng Play an to Kelley vs. Eastern Michigan (48)
Passir Sheeha Passir	ng Play an to Kelley vs. Eastern Michigan (48) ng Touchdown
Passir Sheeha Passir	ng Play an to Kelley vs. Eastern Michigan (48) ng Touchdown
Passir Sheeha Passir Sheeha	ng Play an to Kelley vs. Eastern Michigan (48) ng Touchdown an to Hodges vs. Eastern Michigan (46)
Passir Sheeha Passir Sheeha	ng Play an to Kelley vs. Eastern Michigan (48) ng Touchdown an to Hodges vs. Eastern Michigan (46) Return
Passir Sheeha Passir Sheeha	ng Play an to Kelley vs. Eastern Michigan (48) ng Touchdown an to Hodges vs. Eastern Michigan (46)
Passir Sheeha Passir Sheeha	ng Play an to Kelley vs. Eastern Michigan (48) ng Touchdown an to Hodges vs. Eastern Michigan (46) Return
Passir Sheeha Passir Sheeha Punt l Partrice	Geter (70) at Toledo ng Play an to Kelley vs. Eastern Michigan (48) ng Touchdown an to Hodges vs. Eastern Michigan (46) Return lge vs. Miami (73)
Passir Sheeha Passir Sheeha Punt l Partrice	ng Play an to Kelley vs. Eastern Michigan (48) ng Touchdown an to Hodges vs. Eastern Michigan (46) Return
Passir Sheeha Passir Sheeha Punt l Partric	Geter (70) at Toledo ng Play an to Kelley vs. Eastern Michigan (48) ng Touchdown an to Hodges vs. Eastern Michigan (46) Return lge vs. Miami (73)
Passir Sheeha Passir Sheeha Punt l Partric	Geter (70) at Toledo ng Play an to Kelley vs. Eastern Michigan (48) ng Touchdown an to Hodges vs. Eastern Michigan (46) Return lge vs. Miami (73)
Passir Sheeha Passir Sheeha Punt l Partric	Geter (70) at Toledo ng Play an to Kelley vs. Eastern Michigan (48) ng Touchdown an to Hodges vs. Eastern Michigan (46) Return lge vs. Miami (73)
Passir Sheeha Passir Sheeha Punt l Partrice Kicko	Geter (70) at Toledo ng Play an to Kelley vs. Eastern Michigan (48) ng Touchdown an to Hodges vs. Eastern Michigan (46) Return lge vs. Miami (73)
Passir Sheeha Passir Sheeha Punt l Partrice Kicko Lewis	Geter (70) at Toledo ng Play an to Kelley vs. Eastern Michigan (48) ng Touchdown an to Hodges vs. Eastern Michigan (46) Return alge vs. Miami (73) ff Return at Akron (62)
Passir Sheeha Passir Sheeha Punt l Partrice Kicko Lewis	Geter (70) at Toledo ng Play an to Kelley vs. Eastern Michigan (48) ng Touchdown an to Hodges vs. Eastern Michigan (46) Return lge vs. Miami (73)
Passir Sheeha Passir Sheeha Punt l Partrice Kicko Lewis	Geter (70) at Toledo ng Play an to Kelley vs. Eastern Michigan (48) ng Touchdown an to Hodges vs. Eastern Michigan (46) Return alge vs. Miami (73) ff Return at Akron (62)
Passir Sheeha Passir Sheeha Punt l Partrice Kicko Lewis	Geter (70) at Toledo ng Play an to Kelley vs. Eastern Michigan (48) ng Touchdown an to Hodges vs. Eastern Michigan (46) Return alge vs. Miami (73) ff Return at Akron (62)
Passir Sheeha Passir Sheeha Punt l Partric Kicko Lewis	ng Play an to Kelley vs. Eastern Michigan (48) ng Touchdown an to Hodges vs. Eastern Michigan (46) Return alge vs. Miami (73) ff Return at Akron (62)
Passir Sheeha Passir Sheeha Punt l Partrice Kicko Lewis Punt Iovine	Geter (70) at Toledo ng Play an to Kelley vs. Eastern Michigan (48) ng Touchdown an to Hodges vs. Eastern Michigan (46) Return alge vs. Miami (73) ff Return at Akron (62) lli at Pittsburgh (79)
Passir Sheeha Passir Sheeha Punt l Partrice Kicko Lewis Punt Iovine	ng Play an to Kelley vs. Eastern Michigan (48) ng Touchdown an to Hodges vs. Eastern Michigan (46) Return alge vs. Miami (73) ff Return at Akron (62)
Passir Sheeha Passir Sheeha Punt l Partrice Kicko Lewis Punt Iovine	Geter (70) at Toledo ng Play an to Kelley vs. Eastern Michigan (48) ng Touchdown an to Hodges vs. Eastern Michigan (46) Return alge vs. Miami (73) ff Return at Akron (62) lli at Pittsburgh (79)
Passir Sheeha Passir Sheeha Punt I Partrice Kicko Lewis Punt Iovine Field Vrvilo	Geter (70) at Toledo ng Play an to Kelley vs. Eastern Michigan (48) ng Touchdown an to Hodges vs. Eastern Michigan (46) Return alge vs. Miami (73) ff Return at Akron (62) lli at Pittsburgh (79)





2008 REVIEW • GAME RECAPS

Gar	me #1	• @	Pittsb	urgh	Aug.	30, 2	2008
BGSU	. (0	14	6	7	-	27
Pittsbu	argh '	7	10	0	0	-	17

PITT - McCoy 11 yard run (Lee kick) 11:12, 1st

PITT - Kinder 4 yard pass from Stull (Lee kick) 11:02, 2nd

BG - Scheidler 5 yard pass from Barnes (Vrvilo kick) 8:01, 2nd

BG - Scheidler 3 yard pass from Sheehan, Tyler (Vrvilo kick) 1:31, 2nd

PITT - Lee 36 yard field goal 0:00, 2nd

BG - Turner 8 yd run (Vrvilo kick blocked) 3:53, 3rd

BG - Sheehan 11 yd run (Vrvilo kick) 11:59, 4th

Tyler Sheehan ran 11 yards for a touchdown on a quarterback draw early in the fourth quarter, two plays after Pittsburgh's fourth turnover, and Bowling Green rallied for a 27-17 upset of the No. 25 Panthers.

The Falcons, scoring their second win over a BCS conference school in as many season openers, bounced back from a 14-0 deficit for the first victory by a Mid-American Conference school in Pittsburgh. Pitt previously was 25-2 against the MAC, 8-0 in season openers and 24-0 at home.

Anthony Turner scored on an 8-yard run set up by quarterback Sheehan's 22-yard completion to fullback Jimmy Scheidler, who earlier scored two touchdowns, to give Bowling Green its first lead at 20-17 with 3:53 left in the third quarter.

Bowling Green was outgained 393-254 but still beat a Top 25 team for the first time since the then-No. 23 Falcons beat No. 12 Northern Illinois 34-18 on Oct. 21, 2003. They beat Minnesota 32-31 in their opener last season.

	Game S	Statistics	}		
GAME STATISTICS		BG		PITT	
First Downs		15		27	
Rushing		28-64		35-129	
Passing		190		264	
Total Plays-Yards		70-254		86-393	
Fumbles: NoLost		2-0		3-3	
Penalties: NoLost		7-54		2-10	
Punts: NoYards		8-361		5-189	
Kick Returns: NoYard	ds	3-58		5-81	
Punt Returns: NoYard	ds	2-2		3-20	
Time of Poss.		26:52	33:08		
Leaders					
Rushing	Att.	Yds.	TD	Long	
C. Bullock (BGSU)	7	44	0	36	
L. McCoy (Pitt)	23	71	1	12	
Passing	Comp.	Att.	Yds.	TD	
T. Sheehan (BGSU)	24	40	163	1	
B. Stull (Pitt)	29	51	264	1	
Receiving C. Bullock (BGSU)	Rec.	Yds.	TD	Long	
C. McGee (Pitt)	6	55	0	17	

Game	#2•	vs. Mi	nneso	ta • Se	pt. 6,	2008
Minnesota	7	7	7	21	-	42
BGSU	0	10	7	0	-	17

MN - Bennett 34 yard pass from Weber (Monroe kick) 10:56, 1st

BG - Turner 1 yard run (Vrvilo kick) 9:06, 2nd

MN - Decker 12 yard run (Monroe kick) 6:48, 2nd

BG - Vrvilo 26 yard field goal 0:15, 2nd

MN - Tow-Arnett, Ni 8 yard pass from Weber (Monroe kick) 12:32, 3rd

BG - Wright 27 yard pass from Sheehan (Vrvilo kick) 8:56, 3rd

MN - Decker 28 yard pass from Weber (Monroe kick) 10:41, 4th

MN - Weber 3 yard run (Monroe kick) 6:54, 4th

MN - Salamon 5 yard run (Monroe kick) 3:55, 4th

Minnesota's Adam Weber threw three touchdown passes and made a nifty grab of his own in the fourth quarter to help Minnesota beat Bowling Green 42-17.

Weber leaped high to grab an errant snap, spun around and flung a 14-yard pass to Ben Kuznia, keeping a drive alive.

Five plays later, Weber threw a 28-yard touchdown pass to the diving Eric Decker that put Minnesota ahead 28-17 with 10:41 left in the game.

The Gophers then turned a pair of Bowling Green turnovers into two touchdowns, sealing the victory.

Sheehan threw for 261 yards and the Falcons used multiple formations and three quarterbacks to confuse the Gophers.

Turner ran four times for 24 yards, the last a 1-yard touchdown run that tied it at 7-7 with 9:06 left in the half.

G	ame S	Statistics	8				
GAME STATISTICS		MINN		BG			
First Downs		22		22			
Rushing		45-164		26-128			
Passing		233		261			
Total Plays-Yards		70-397		71-389			
Fumbles: NoLost		1-0		5-4			
Penalties: NoLost		2-20		0-0			
Punts: NoYards		6-243		4-162			
Kick Returns: NoYards		3-80		7-101			
Punt Returns: NoYards	Punt Returns: NoYards 2-11 2-20						
Time of Poss.		34:47		25:13			
Leaders							
Rushing	Att.	Yds.	TD	Long			
S. Salamon (Minn)	12	64	1	19			
C. Bullock (BGSU)	5	41	0	19			
Passing	Comp.	Att.	Yds.	TD			
A. Weber (Minn)	21	25	233	3			
T. Sheehan (BGSU)	29	44	261	1			
,							
Receiving	Rec.	Yds.	TD	Long			
D. Bennett (Minn)	8	100	1	34			
C. Partridge (BGSU)	7	60	0	18			

-107- www.bgsufalcons.com



2008 REVIEW • GAME RECAPS

BGSU	0	0	0	7	-	7
Boise State	6	14	0	0	-	20

BSU - Moore 1 yd run (Brotzman rush failed) 3:39 - 1st

BSU - Johnson 1 yd run (Brotzman kick) 10:08 - 2nd

BSU - Johnson 6 yd run (Brotzman kick) 3:00 - 2nd

BGSU - Scheidler 4 yd pass from Barnes (Vrillo kick) 11:10 - 4th

Ian Johnson rushed for 97 yards, scored two touchdowns and the Boise State defense did the rest en route to a 20-7 victory over Bowling Green.

The Broncos got off to an early start, scoring three touchdowns in the first half.

In the second half, Bowling Green controlled the ball, but failed until the fourth quarter to put points on the board. The Falcons dominated time of possession, keeping the ball for 34:35 compared to 25:25 for Boise State.

The Falcons finally snapped the drought early in the fourth quarter, scoring with the help of some trickery on fourth down. On fourth-and-goal from the 4-yard line, receiver Freddy Barnes caught a pitch in the backfield then found a wide open Jimmy Scheidler in the end zone.

Game #4		Wyoming •	Sept.	27, 2008
---------	--	-----------	-------	----------

BGSU	7	17	14	7	-	45
Wyomi	ng 0	10	0	6	-	16

BG - Basler 0 yd fumble recovery (Vrvilo kick) 9:42 - 1st

WYO - Scott 49 yd field goal 13:49 - 2nd

BG - Sheehan 28 yd run (Vrvilo kick) 10:13 - 2nd

WYO - Seldon 3 yd run (Scott kick) 4:04 - 2nd

BG - Partridge 34 yd pass from Sheehan (Vrvilo kick) 0:47 - 2nd

BG - Vrvilo 44 field goal 0:06 - 2nd

BG - Parks 20 yd pass from Sheehan (Vrvilo kick) 13:08 - 3rd

BG - Bullock 6 yd run (Vrvilo kick) 6:14 - 3rd

BG - Bullock 6 yd run (Vrvilo kick) 11:12 - 4th

WYO - Moore 4 vd run (Scott rush failed) 0:50 - 4th

Tyler Sheehan passed for two touchdowns and ran for another in leading Bowling Green over Wyoming 45-16 Saturday.

Chris Bullock added two rushing touchdowns for Bowling Green, which won its first game over a Mountain West Conference team since 1989.

Sheehan completed 22 passes for 287 yards. He tossed a 34-yard TD pass to Corey Partridge and a 20-yarder to Marques Parks, and scored on a 28-yard run.

Bullock scored on a pair of 6-yard runs.

Game Statistics					
GAME STATISTICS		BG		BSU	
First Downs		22		16	
Rushing		36-103		33-160	
Passing		204		180	
Total Plays-Yards		72-307		56-340	
Fumbles: NoLost		2-2		2-1	
Penalties: NoLost		7-55		8-73	
Punts: NoYards		3-130		5-202	
Kick Returns: NoYards		4-83		2-46	
Punt Returns: NoYards		2-18		2-6	
Time of Poss.		34:35		25:25	
Leaders					
Rushing	Att.	Yds.	TD	Long	
C. Bullock (BGSU)	12	49	0	16	
I. Johnson (BSU)	13	97	2	53	
Passing	Comp.	Att.	Yds.	TD	
T. Sheehan (BGSU)	21	34	200	0	
K. Moore (BSU)	18	23	180	0	
Receiving	Rec.	Yds.	TD	Long	
T. Pronty (BGSU)	6	74	0	32	
J. Childs (BSU)	5	79	0	39	

Game Statistics					
GAME STATISTICS		BG		WYO	
First Downs		22		18	
Rushing		40-101		37-192	
Passing		287		124	
Total Plays-Yards		76-388		69-316	
Fumbles: NoLost		3-1		1-1	
Penalties: NoLost		8-60		4-50	
Punts: NoYards		4-158		5-194	
Kick Returns: NoYards		3-62		6-139	
Punt Returns: NoYards		2-3		1-6	
Time of Poss.		32:30		27:30	
Leaders Rushing	Att.	Vds.	TD	Long	
W. Geter (BGSU)	11	61	0	13	
D. Moore (WYO)	15	114	1	39	
(
Passing	Comp.	Att.	Yds.	TD	
T. Sheehan (BGSU)	22	35	287	2	
K. Sween (WYO)	10	16	84	0	
, ,					
Receiving	Rec.	Yds.	TD	Long	
M. Parks (BGSU)	5	76	1	21	
D. Leonard (WYO)	4	39	0	29	



Game	#5•	vs. E.	Michig	gan•O	ct. 4, 2	2008
E. Michigan	0	7	10	7	-	24
BGSU	7	0	7	7	-	21

BG - Scheidler 6 yd pass from Sheehan (Vrvilo kick) 1:18 - 1st

EMU - Blevins 1 yd run (Carithers kick) 2:34 - 2nd

EMU - Carithers 28 yd field goal 9:40 - 3rd

BG - Hodges 46 yd pass from Sheehan (Vrvilo kick) 7:41 - 3rd

EMU - Priest 12 yd run (Carithers kick) 0:09 - 3rd

BG - Sheehan 8 yd run (Vrvilo kick) 5:11 - 4th

EMU - Jones 16 yd pass from Schmitt (Carithers kick) 0:36 - 4th

Andy Schmitt hit Tyler Jones on a 16-yard touchdown pass with 36 seconds left to push Eastern Michigan past Bowling Green 24-21.

The Falcons had taken a 21-17 lead on Tyler Sheehan's 8-yard run with 5:11 left.

Jones' catch from Schmitt capped a six-play, 77-yard drive that took just 45 seconds.

Schmitt completed 21-of-29 passes for 253 yards. Sheehan hit on 27-of-34 passes for 297 yards and touchdowns covering six yards to Jimmy Scheidler and 46 yards to Adrian Hodges.

Game Statistics									
GAME STATISTICS		EMU		BG					
First Downs	23 18								
Rushing		38-147		29-94					
Passing		263		297					
Total Plays-Yards		68-410		63-391					
Fumbles: NoLost		0-0		1-0					
Penalties: NoLost		6-61		10-80					
Punts: NoYards		5-168		5-181					
Kick Returns: NoYards		4-71		3-66					
Punt Returns: NoYards		2-5		1-8					
Time of Poss.		35:52		27:08					
Leaders Rushing	Att.	Yds.	TD	Long					
T. Jones (EMU)	13	60	0	13					
A. Turner (BGSU)	8	55	0	28					
A. Turner (BGSU)	0	33	U	20					
Passing	Comp.	Att.	Yds.	TD					
A. Schmitt (EMU)	21	29	253	1					
T. Sheehan (BGSU)	27	34	297	2					
, ,									
Receiving	Rec.	Yds.	TD	Long					
J. Stone (EMU)	6	81	0	31					
C. Partridge (BGSU)	6	60	0	15					

Gar	ne #6	• @ A	kron	• Oct.	11, 20	008
BGSU	0	14	0	23	-	37
Akron	7	14	6	6	-	33

UA - Kennedy 3 yd run (Iveljic kick) 1:05, 1st

UA - Bowser 37 yd pass from Jacquemain (Iveljic kick) 5:54, 2nd

BG - Parks 34 yd pass from Sheehan (Vrvilo kick) 3:50, 2nd

UA - Kennedy 19 yd run (Iveljic kick) 2:58, 2nd

BG - Partridge 8 yd pass from Sheehan (Vrvilo kick) 0:42, 2nd

UA - Iveljic 47 yd field goal 10:06, 3rd

UA - Iveljic 26 vd field goal 5:00, 3rd

BG - Sheehan 19 yd run (Vrvilo kick) 13:04, 4th

BG - Scheidler 5 yd pass from Turner (Vrvilo kick) 11:38, 4th

UA - Poindexter 13 yd pass from Jacquemain (Jacquemain pass failed) 7:47, 4th

BG - Partridge 21 yd pass from Sheehan (Sheehan pass failed) 4:52, 4th

BG - Vrvilo 44 yd field goal 2:20, 4th

Tyler Sheehan ran for a touchdown and passed for three, including the go-ahead score with just under five minutes left, to lead Bowling Green to a 37-33 victory over Akron.

Sheehan completed 26-of-41 passes for 239 yards with one interception, tossing scoring passes of eight and 21 yards to Corey Partridge and 34 yards to Marques Parks.

With Bowling Green trailing 33-28, Sheehan capped a sevenplay, 74-yard drive with the 21-yard scoring pass to Partridge with 4:52 left.

After Akron turned the ball over on downs, Sinisa Vrvilo kicked a 44-yard field goal with 2:20 left. The Zips then took the ball back downfield to the Falcons' 33 before their final drive stalled on downs.

Anthony Turner rushed for 126 yards on 19 carries for Bowling Green.

ing Green.				
	Game Si	tatistics	:	
GAME STATISTICS		BG		UA
First Downs		25		22
Rushing		9		9
Passing		14		10
Total Plays-Yards		69-419		76-367
Fumbles: NoLost		1-1		1-0
Penalties: NoLost		6-51		3-29
Punts: NoYards		3-122		3-126
Kick Returns: NoYard	s	6-201		7-173
Punt Returns: NoYard	s	1-17		0-0
Time of Poss.		27:16		32:44
Leaders				
Rushing	Att.	Yds.	TD	Long
A. Turner (BGSU)	19	126	0	31
D. Kennedy (UA)	29	184	2	52
, , ,				
Passing	Comp.	Att.	Yds.	TD
T. Sheehan (BGSU)	26	41	239	3
C. Jacquemain (UA)	19	34	161	2
Receiving	Rec.	Yds.	TD	Long
C. Partridge (BGSU)	7	58	2	21
D. Bowser (UA)	5	67	1	37

-109- www.bgsufalcons.com



Gam	ie #7	• vs. l	Miami	• Oct	. 18, 2	008
Miami	7	7	3	10	-	27
BGSU	3	7	10	0	-	20

BG - Vrvilo 31 yd field goal 12:02, 1st

MU - Bratton 6 yd run (Parseghian kick) 8:28, 1st

MU - Givens 53 yd pass from Belton (Parseghian kick) 7:36, 2nd

BG - Partridge 29 yd pass from Sheehan (Vrvilo kick) 1:51, 2nd

BG - Scheidler 4 yd pass from Sheehan (Vrvilo kick) 9:25, 3rd

BG - Vrvilo 34 yd field goal 4:37, 3rd

MU - Parseghian 37 yd field goal 2:52, 3rd

MU - Parseghian 36 yd field goal 11:51, 4th

MU - Taylor 5 yd run (Parseghian kick) 2:35, 4th

J.R. Taylor rushed for 127 yards, including a 5-yard touchdown run in the game's final minutes that gave Miami a 27-20 win over Bowling Green on Saturday.

The RedHawks (2-5, 1-2 Mid-American Conference) jumped out to a 14-3 second quarter lead on a 53-yard touchdown pass from Clay Belton to Chris Givens.

Two Tyler Sheehan touchdown throws and a field goal put Bowling Green (3-4, 1-2) ahead 20-14 in the third.

Miami's Nathan Parseghian hit two field goals to tie it by the start of the fourth and the RedHawks later went on a 10-play, 75-yard drive that ended in Taylor's score with 2:35 remaining.

Sheehan completed 21-of-34 passes for 224 yards and an interception. Anthony Turner caught seven passes for 88 yards and Corey Partridge had six catches for 73 yards for the Falcons, including a 29-yard touchdown in the second quarter.

Game Statistics									
GAME STATISTICS		MU		BG					
First Downs		17		14					
Rushing		9		4					
Passing		5		8					
Total Plays-Yards		67-347		60-304					
Fumbles: NoLost		0-0		0-0					
Penalties: NoLost		4-45		9-101					
Punts: NoYards		9-372		7-283					
Kick Returns: NoYards		4-74		6-136					
Punt Returns: NoYards		3-16		3-72					
Time of Poss.		33:36		26:24					
Leaders									
Rushing	Att.	Yds.	TD	Long					
J. Taylor (MU)	18	127	1	38					
A. Turner (BGSU)	12	52	0	18					
Passing	Comp.	Att.	Yds.	TD					
C. Belton (MU)	11	23	129	1					
T. Sheehan (BGSU)	21	34	224	2					
Receiving	Rec.	Yds.	TD	Long					
C. Givens (MU)	3	71	1	53					
A. Turner (BGSU)	7	88	0	34					

Game	#8 • (a N . I	Illino	is • Oc	t. 25,	2008
BGSU	3	3	7	0	-	13
NIU	3	0	7	6	-	16

NIU - Salerno 52 yard FG 10:33, 1st

BG - Vrvilo 29 yard FG 2:33, 1st

BG - Vrvilo 20 yard FG 6:16. 2nd

NIU - Spann 1 yard run (Salerno kick) 4:54, 3rd

BG - Parks 18 yard pass from Sheehan (Vrvilo kick) 1:13, 3rd

NIU - Salerno 25 yard FG 8:08. 4th

NIU - Salerno 30 yard FG 0:12, 4th

Junior Mike Salerno kicked a 30-yard field goal with 12 seconds to play to lift Northern Illinois to a 16-13 victory over Bowling Green.

Salerno converted on three of four field goal tries for the day as the Huskies (5-3, 4-1 Mid-American) won their third straight and fifth in their last six games.

The Falcons (3-5, 1-3 Mid-American) led 13-10 late in the third quarter following an 18-yard touchdown pass from quarterback Tyler Sheehan to wide receiver Marques Parks.

Salerno forced a 13-13 tie with 8:08 left in regulation with a 25-yard field goal. He got his final chance when defender Landon Cox blocked Nick Iovinelli's punt and set up the Huskies at the Falcon 37 with 4:51 to play.

Northern Illinois chewed up more than four minutes and advanced 24 yards in seven plays to set up Salerno's game-winning try.

Chandler Harnish rushed 19 times for 116 yards to become the first Huskie quarterback with 100 or more rushing yards since 1990. Tailback Me'co Brown added 95 yards on 20 carries.

Sheehan was 15-of-21 for 92 yards while Corey Partridge caught six passes for 21 yards. Tailback Anthony Turner rushed 10 times for a team-high 39 yards.

Bowling Green kicker Sinisa Vrvilo hit two first-half field goals of 29 and 20 yards as the Falcons opened a 6-3 halftime lead.

Game Statistics									
GAME STATISTICS		BG		NIU					
First Downs		10		19					
Rushing		22-76		57-233					
Passing		92		45					
Total Plays-Yards		43-168		69-278					
Fumbles: NoLost		1-1		0-0					
Penalties: NoLost		2-15		2-21					
Punts: NoYards		4-120		1-25					
Kick Returns: NoYards		1-7		1-5					
Punt Returns: NoYards		0-0		0-0					
Time of Poss.		21:23		38:37					
Leaders									
Rushing	Att.	Yds.	TD	Long					
A. Turner (BGSU)	10	44	0	12					
C. Harnish (N. Illinois)	19	116	0	20					
Passing	Comp.	Att.	Yds.	TD					
T. Sheehan (BGSU)	15	21	92	1					
C. Harnish (N. Illinois)	5	12	45	0					
Receiving	Rec.	Yds.	TD	Long					
C. Partridge (BGSU)	6	21	0	18					
B. Beal (N. Illinois)	3	34	0	14					



Game	e #9 •	vs. Ke	ent Sta	ate • N	ov. 1,	2008
KSU	0	0	15	15	-	30
BGSU	7	21	3	14	-	45

BG - Turner 11 yard run (Vrvilo kick) 5:19, 1st

BG - Partridge 1 yard pass from Sheehan (Vrvilo kick) 12:15, 2nd

BG - Scheidler 21 yard pass from Sheehan (Vrvilo kick) 5:43, 2nd

BG - Sheehan 16 yard run (Vrvilo kick) 0:49, 2nd

KSU - Kirkland 18 yard pass from Edelman (Reed kick) 11:37, 3rd

BG - Vrvilo 42 yard FG 6:17, 3rd

KSU - Edelman 3 yard run (Edelman rush) 2:08, 3rd

BG - Beam 7 yard run (Vrvilo kick) 9:19, 4th

KSU - Edelman 6 yard run (Jarvis rush) 5:21 4th

BG - Rice 33 yard run (Vrvilo kick) 4:26, 4th

KSU - Muldrow 15 yard pass from Edelman (Reed kick) 2:29. 4th

Tyler Sheehan threw two touchdown passes and ran for another for Bowling Green as the Falcons held off Kent State's second half surge to win 45-30.

Anthony Turner's 11-yard run combined with Sheehan's touchdown passes to Corey Partridge and Jimmy Scheidler helped Bowling Green (4-5, 2-3 Mid-American) jump out to a 28-0 halftime lead.

But Kent State (2-7, 1-4) quarterback Julian Edelman threw for a touchdown, then ran for two more to get the Golden Flashes close with just more than five minutes left.

Jason Rice's 33-yard run a minute later for Bowling Green made it 45-23. Edelman threw his second touchdown pass on Kent State's next drive, but the Golden Flashes couldn't score again.

Edelman ran for 170 yards and was 16-of-31 in passing for 219 yards and two interceptions. Kent State's Eugene Jarvis added 94 yards on the ground. Chris Wright caught seven passes for 96 yards for the Falcons.

Game Statistics									
GAME STATISTICS		KSU		BG					
First Downs		25		23					
Rushing		42-259		46-261					
Passing		219		201					
Total Plays-Yards		74-478		70-462					
Fumbles: NoLost		2-0		0-0					
Penalties: NoLost		7-41		6-61					
Punts: NoYards		3-117		2-89					
Kick Returns: NoYard	s	7-143		2-10					
Punt Returns: NoYard	s	1-1		2-6					
Time of Poss.		28:05		31:55					
Leaders									
Rushing	Att.	Yds.	TD	Long					
J. Edelman (KSU)	23	193	2	29					
T. Sheehan (BGSU)	14	114	1	19					
Passing	Comp.	Att.	Yds.	TD					
J. Edelman (KSU)	16	32	219	2					
T. Sheehan (BGSU)	16	23	159	2					
Receiving	Rec.	Yds.	TD	Long					
E. Jarvis (KSU)	6	54	0	17					
C. Wright (BGSU)	7	96	0	42					

Gai	me #1	0 • @	Ohio	• Nov.	8, 20	008
BGSU	7	7	14	0	-	28
Ohio	0	0	3	0	-	3

BG - Kelley 8 yard pass from Sheehan (Vrvilo kick) 6:11, 1st

BG - Sheehan 22 yard pass from Beam (Vrvilo kick) 6:29, 2nd

OU - Way 21 yard field goal 8:54, 3rd

BG - Beam 2 yard run (Vrvilo kick) 1:59, 3rd

BG - Parks 4 yard pass from Sheehan (Vrvilo kick) 0:05, 3rd

Tyler Sheehan threw two touchdown passes and caught another one as Bowling Green cruised to a 28-3 win over Ohio.

Sheehan caught a 22-yarder from backup quarterback Andrew Beam in the second quarter to put the Falcons (5-5, 3-3 Mid-American) up 14-0.

Ohio (2-8, 1-5) opened the second half with a 10-play, 68-yard drive that included a 41-yard pass to LaVon Brazill and resulted in a field goal.

But Beam scored on a two-yard quarterback keeper on Bowling Green's next series, and linebacker John Haneline's interception a few plays later set up another Falcon touchdown--a four-yard pass from Sheehan to Marques Parks--that made it 28-3.

The Bobcats twice drove to within Bowling Green's 25, but couldn't score again.

Sheehan was 22-of-29 for 207 yards, while Ohio quarterbacks Boo Jackson and Brandon Jones combined to throw 13-of-30 passes for 188 yards. Jackson threw two interceptions.

Game Statistics									
GAME STATISTICS		BG		OU					
First Downs		17		14					
Rushing		34-93		28-40					
Passing		229		188					
Total Plays-Yards		64-322		58-228					
Fumbles: NoLost		0-0		0-0					
Penalties: NoLost		7-56		6-45					
Punts: NoYards		4-148		5-201					
Kick Returns: NoYards		1-24		4-68					
Punt Returns: NoYards		1-0		3-16					
Time of Poss.		32:00		28:00					
Leaders									
Rushing	Att.	Yds.	TD	Long					
J. Rice (BGSU)	7	32	0	10					
V. Davidson (OU)	16	66	0	16					
Passing	Comp.	Att.	Yds.	TD					
T. Sheehan (BGSU)	22	29	207	2					
B. Jackson (OU)	6	16	96	0					
Receiving	Rec.	Yds.	TD	Long					
C. Partridge (BGSU)	5	63	0	18					
L. Brazill (OU)	4	70	0	41					



Game	e #11 •	vs. I	Buffalo	• No	ov. 21, 2	2008
Buffalo	0	0	7	20	13	40
BGSU	0	14	7	6	7	34

BG - Sheehan 5 yard run (Vrvilo kick) 14:16, 2nd

BG - Sheehan 3 yard run (Vrvilo kick) 5:43, 2nd

BG - Turner 3 yard run (Vrvilo kick) 10:28, 3rd

UB - Willy 1 yard run (Principe kick) 6:04, 3rd

BG - Turner 2 yard run (Vrvilo kick failed) 13:16, 4th

UB - Starks 12 yard run (Principe kick failed) 11:06, 4th

UB - Hamlin 4 yard pass from Willy (Principe kick) 2:29, 4th

UB - Roosevelt 5 yard pass from Willy (Principe kick) 0:37, 4th

UB - Hamlin 26 yard pass from Willy (Principe kick) 1st OT

BG - Partridge 23 yard pass from Sheehan (Vrvilo kick) 1st OT

UB - Starks 25 yard run, 2nd OT

Drew Willy threw two late touchdown passes to tie it and James Starks ran 25 yards for the winning score in double overtime to give Buffalo a 40-34 win over Bowling Green.

Starks and Willy led the Bulls (7-4, 5-2 Mid-American) back from a 27-7 fourth quarter deficit, with Starks scoring on a 12-yard run early in the period. Willy threw a four-yard touchdown pass to Brett Hamlin with 2:29 to play and then a five-yard TD pass to Naam Roosevelt with 37 seconds on the clock to send it into overtime.

Willy and Hamlin hooked up again on Buffalo's first overtime possession for a 26-yard score. Bowling Green's Tyler Sheehan tossed a 23-yard TD to Corey Partridge on the Falcons' next drive, but couldn't score on their ensuing drive, setting up Starks' winning score.

Willy was 29-for-41 for 297 yards and one interception and Roosevelt caught 10 passes for 188 yards.

Sheehan ran for two touchdowns and was 24-for-32 for 240 yards and one interception, while Freddie Barnes caught 10 passes for 107 yards for the Falcons (5-6, 3-4).

Game Statistics									
GAME STATISTICS		UB		BG					
First Downs		23		22					
Rushing		25-74		47-139					
Passing		297		240					
Total Plays-Yards		66-371		80-379					
Fumbles: NoLost		0-0		2-1					
Penalties: NoLost		4-35		6-37					
Punts: NoYards		3-95		2-83					
Kick Returns: NoYards		5-62		5-80					
Punt Returns: NoYards		2-23		1-12					
Time of Poss.		24:45		35:15					
Leaders									
Rushing	Att.	Yds.	TD	Long					
J. Starks (UB)	14	62	2	25					
T. Sheehan (BGSU)	21	70	2	18					
Passing	Comp.	Att.	Yds.	TD					
D. Willy (UB)	29	41	297	3					
T. Sheehan (BGSU)	24	32	240	1					
Receiving	Rec.	Yds.	TD	Long					
N. Roosevelt (UB)	10	118	1	25					
F. Barnes (BGSU)	10	107	0	21					

Gam	ne #12	• @ 7	Toledo	• Nov	. 28, 2	2008
BGSU	14	3	14	7	-	38
Toledo	0	0	3	7	-	10

BG - Pronty 17 yard pass from Sheehan (Vrvilo kick) 12:55, 1st

BG - Beam 5 yard run (Vrvilo kick) 12:35, 1st

BG - Vrvilo 33 yard field goal 1:36, 2nd

UT - Steigerwald 24 yard field goal 10:31, 3rd

BG - Kelley 33 yard pass from Sheehan (Vrvilo kick) 7:30, 3rd

BG - Geter 70 yard run (Vrvilo kick) 5:16, 3rd

BG - Partridge 6 yard pass from Sheehan (Vrvilo kick) 11:32, 4th

UT - Opelt 2 yard run (Steigerwald kick) 8:38, 4th

Tyler Sheehan threw three touchdown passes as Bowling Green easily beat Toledo 38-10, spoiling coach Tom Amstutz's last game with the Rockets.

Willie Geter ran for 160 yards for the Falcons (6-6, 4-4 Mid-American), including a 70-yard touchdown run in the third that made it 31-3.

Sheehan was 20-of-33 for 241 yards and an interception while leading an offensive attack that piled up 534 yards. He had a 17-yard TD pass to Tyrone Pronty in the first quarter, a 33-yard touchdown pass to Jermiah Kelley in the third and a six-yard score to Corey Partridge in the fourth.

Toledo (3-9, 2-6) didn't get a touchdown until midway through the fourth, when quarterback Aaron Opelt ran in from two yards out.

Morgan Williams had 153 yards, including a 65-yard run, but the Rockets couldn't do much else when they had the ball, gaining just 196 offensive yards.

Amstutz announced earlier this month that he would resign at the end of the season.

He led Toledo to two Mid-American Conference titles in eight seasons and four bowl games in his first five years. But Toledo suffered its third straight losing season this year, despite a big win over Michigan last month.

G	ame St	tatistics		
GAME STATISTICS		BG		UT
First Downs		30		13
Rushing		46-294		37-129
Passing		240		67
Total Plays-Yards		80-534		57-196
Fumbles: NoLost		4-2		2-1
Penalties: NoLost		7-71		4-40
Punts: NoYards		3-101		9-342
Kick Returns: NoYards		3-83		6-96
Punt Returns: NoYards		2-14		0-0
Time of Poss.		34:44		25:16
Leaders				
Rushing	Att.	Yds.	TD	Long
W. Geter (BGSU)	12	160	1	70
M. Williams (UT)	21	153	0	45
Passing	Comp.	Att.	Yds.	TD
T. Sheehan (BGSU)	20	33	241	3
A. Opelt (UT)	7	20	67	0
1 ()				
Receiving	Rec.	Yds.	TD	Long
C. Partridge (BGSU)	5	44	1	15
S. Williams (UT)	2	45	0	26





2008 REVIEW • MAC STANDINGS/ALL-MAC

2008 MAC Award Winners

Vern Smith Award (Player of the Year) Larry English, Northern Illinois

Offensive Player of the Year Nate Davis, Ball State

Defensive Player of the Year Larry English, Northern Illinois

Special Teams Player of the Year Antonio Brown, Central Michigan

Freshman of the Year Sean Baker, Ball State

Coach of the Year Brady Hoke, Ball State

First Team Offense

Center - Dan Gerberry, Ball State Lineman - Robert Brewster, Ball State Lineman – Andrew Hartline, Central Michigan

Lineman – Chris Kemme, Akron Lineman - Andre Ramsey, Ball State Tight End - Darius Hill, Ball State Quarterback - Nate Davis, Ball State

Wide Receiver - Jamarko Simmons, Western Michigan Wide Receiver - Naaman Roosevelt, Buffalo Wide Receiver - Antonio Brown, Central Michigan Wide Receiver - Bryan Anderson, Central Michigan

Running Back - MiQuale Lewis, Ball State Running Back - James Starks, Buffalo Placekicker – Nate Parseghian, Miami

First Team Defense

Outside Linebacker - Clayton Mullins, Miami
Outside Linebacker - Austin Pritchard, Western Michigan
Inside Linebacker - Nick Bellore, Central Michigan
Inside Linebacker - Joe Hudson, Miami
Down Lineman - Larry English, Northern Illinois
Down Lineman - Frank Zombo, Central Michigan
Down Lineman - Diyral Briggs, Bowling Green
Down Lineman - Terrance Knighton, Temple
Defensive Back - Louis Delmas, Western Michigan
Defensive Back - B.J. Hill, Ball State
Defensive Back - Davonte Shannon, Buffalo
Defensive Back - Barry Church, Toledo

Second Team Offense

Punter - Jake Richardson, Miami

Center - Alex Derenthal, Temple Lineman – Augustus Parrish, Kent State Lineman – Jeff Niedermier, Buffalo Lineman – Josh Leuck, Ohio

Lineman - T. J. Lang, Eastern Michigan Tight End - Branden Ledbetter, Western Michigan

Quarterback - Dan LeFevour, Central Michigan Wide Receiver - Nick Moore, Toledo

Wide Receiver - Dante Love, Ball State
Wide Receiver - Stephen Williams, Toledo
Wide Receiver - Jacoby Stone, Fastern Mic

Wide Receiver - Jacory Stone, Eastern Michigan Running Back - Dennis Kennedy, Akron

Running Back - Eugene Jarvis, Kent State Placekicker – Mike Salerno, Northern Illinois

Punt Return Specialist

First Team – Antonio Brown, Central Michigan Second Team - B.J. Hill, Ball State Third Team - Eugene Harris, Miami

2008 MAC Stadings

East Di	ivisi	on			West Div	vis	ion		
		MAC	ALL				MAC	ALL	
Standings	Conf.	Pct.	W-L	Pct.	Standings C	Conf.	Pct.	W-L	Pct.
Buffalo	5-3	.625	8-6	.571	Ball State	8-0	1.000	12-2	.857
Bowling Green	4-4	.500	6-6	.500	Western Michigan	6-2	.750	9-4	.692
Temple	4-4	.500	5-7	.417	Central Michigan	6-2	.750	8-5	.615
Akron	3-5	.375	5-7	.417	Northern Illinois	5-3	.675	6-7	.462
Kent State	3-5	.375	4-8	.333	Toledo	2-6	.250	3-9	.250
Ohio	3-5	.375	4-8	.333	Eastern Michigan	2-6	.250	3-9	.250
Miami	1-7	.125	2-10	.167					

Second Team Defense

Outside Linebacker - Derek Burrell, Kent State
Outside Linebacker - Noah Keller, Ohio
Inside Linebacker - Daniel Holtzclaw, Eastern Michigan
Inside Linebacker - Kevin Grant, Akron
Down Lineman - Andre Neblett, Temple
Down Lineman - Jameson Hartke, Ohio
Down Lineman - Zach Davidson, Western Michigan
Down Lineman - Brandon Crawford, Ball State
Defensive Back - E.J. Biggers, Western Michigan
Defensive Back - Londen Fryar, Western Michigan
Defensive Back - Mike Newton, Buffalo
Defensive Back - Brian Lainhart, Kent State
Punter - Chris Miller, Ball State

Kick Return Specialist

First Team - Antonio Brown, Central Michigan Second Team - Travis Shelton, Temple Third Team - Bryan Williams, Akron

Third Team Offense

Center - Eddie Adamski, Northern Illinois
Lineman – Jon Brost, Northern Illinois
Lineman – Phillip Sawnson, Western Michigan
Lineman – Jason Onyebuagu, Northern Illinois
Lineman - Greg Wojt, Central Michigan
Tight End - Andrew Mooney, Ohio
Quarterback - Tim Hiller, Western Michigan
Wide Receiver - Andre Jones, Akron
Wide Receiver - Deryn Bowser, Akron
Wide Receiver - Bruce Francis, Temple
Wide Receiver - Juan Nunez, Western Michigan
Running Back - Brandon West, Western Michigan
Running Back - DaJuane Collins, Toledo
Placekicker - Andrew Aguila, Central Michigan

Third Team Defense

Outside Linebacker – Justin Winters, Buffalo
Outside Linebacker - Boston McComell, Western Michigan
Inside Linebacker – Bryant Haines, Ball State
Inside Linebacker - Tim McCarthy, Northern Illinois
Down Lineman – Brandon Bice, Northern Illinois
Down Lineman - Joe Coniglio, Miami
Down Lineman - Almondo Sewell, Akron
Down Lineman - Sean Murnane, Central Michigan
Defensive Back - Steven Jackson, Ohio
Defensive Back - Trey Buice, Ball State
Defensive Back - Robbie Wilson, Miami
Defensive Back - Bryan Williams, Akron
Punter – Nick Iovinelli, Bowling Green

MAC Champions Buffalo (5-3) 2008 .Central Michigan (6-1) 2007 2006 .Central Michigan (7-1) 2005 Akron (5-3) 2004 Toledo (7-1) 2003 Miami (8-0) 2002 Marshall (7-1) 2001 .Toledo (6-2) 2000. Marshall (5-3) 1999 Marshall (8-0) Marshall (7-1) Marshall (7-1) Ball State (7-1) Toledo (7-0-1) 1994 .Central Michigan (8-1) 1993 Ball State (7-0-1) 1992 Bowling Green (8-0) Bowling Green (8-0) 1991 1990 Central Michigan and Toledo (7-1) 1989 Ball State (6-1-1) 1988 Western Michigan (7-1) 1987 .Eastern Michigan (7-1) 1986 .Miami (6-2) Bowling Green (9-0) 1985 1984 .Toledo (7-1-1) 1983 Northern Illinois (8-1) 1982 . Bowling Green (7-2) 1981 .Toledo (8-1) .Central Michigan (7-2) 1980. .. Central Michigan (8-0-1) 1978 Ball State (8-0) ..Miami (5-0) 1976 Ball State (4-1) .Miami (5-0) 1974 Miami (5-0) 1973 Miami (5-0) Kent (4-1) 1969 1968 1967 .Toledo and Ohio (5-1) 1966 Miami and Western Michigan (5-1) 1965 Bowling Green and Miami (5-1) 1964 .. Bowling Green (5-1) 1963 ..Ohio (5-1) Bowling Green (5-0-1) 1962 1961 Bowling Green (5-1) 1960 Ohio (6-0) Bowling Green (6-0) 1958 Miami (5-0) 1957 Miami (5-0) 1956 Bowling Green (5-0-1) 1955 Miami (5-0) 1954 Miami (4-0) Ohio (5-0-1) .Cincinnati (3-0) .Cincinnati (3-0) 1950 ..Miami (4-0) .Cincinnati (4-0) 1948 .Miami (4-0)

Cincinnati (3-1-1)



2008 REVIEW • MAC TEAM STATS

SCORING OFFG	TD	XP	2XP	D	KP FG	Saf	Pts	s Avg	10.Western Michigan 13	51	2057	40.3	252	2 4	4.9 6	33	3.0
1. Ball State14	63	63	0	0	16	0	489		11.Akron12	48	1782	37.1	14	7 3	3.1 3	32	2.8
2. Buffalo14	56	48	0	1	12	1	424	4 30.3	12.Ohio12	45	1682	37.4	270	6 6	5.1 1	30	0.8
3. Akron12	44	38	1	1	18	0	360	30.0	13.Eastern Michigan12	55	1902	34.6	305	5 5	5.5 0	29	9.0
4. Central Michigan13	48	44	2	0	16	0	384	4 29.5									
5. Western Michigan 13	48	41	3	0	11	2	372		RUSHING OFFENSE		Att	Yds	0	TD	Yds		
6. Bowling Green 12	44	41	0	0	9	0	332		1. Kent State		527	2767	5.3	27	230.		
7. Eastern Michigan12	40	39	0	0	10	0	309		2. Ball State		520	2583	5.0	32	184		
8. Kent State12	41	34	2	0	8	0	308		3. Northern Illinois		501	2226	4.4	22	171.		
9. Northern Illinois13	37	34	1	0	18	1	314		4. Akron		435	1982	4.6	23 23	165.1		
10.Ohio12	36	32	1	0	13	0	289		5. Eastern Michigan		418 375	1778 1755	4.3 4.7	18	146.		
11.Temple12	37	33	1	0	8	0	281		7. Bowling Green		407	1608	4.0	19	134.0		
12.Toledo	32	29	0	0	16 20	0	269		8. Central Michigan		484	1738	3.6	19	133.		
13.Miami12	23	23	U	U	20	U	221	1 18.4	9. Buffalo		486	1858	3.8	27	132.		
SCORING DEFG	TD	XP	2XP	D	KP FG	Saf	Pts	s Avg	10.Ohio		392	1542	3.9	9	128		
1. Northern Illinois 13	28	25	1	0	13	0	234	U	11.Western Michigan		358	1519	4.2	10	116.		
2. Ball State14	36	33	1	0	12	0	287		12.Miami		376	1297	3.4	10	108.	1	
3. Temple12	35	31	0	0	12	0	277		13.Temple	12	413	1142	2.8	12	95.	2	
4. Bowling Green 12	35	28	2	0	12	0	278	3 23.2	_								
5. Western Michigan 13	41	39	0	0	13	0	324	4 24.9	RUSHING DEFENSE	. G	Rush	es	Yard	Avg.	TD	Yds/0	G
6. Ohio12	41	35	0	1	14	1	327	7 27.2	1. Central Michigan	13	428		1775	4.1	24	136.5	
7. Buffalo14	50	43	1	0	16	1	395	5 28.2	2. Northern Illinois	13	437		1786	4.1	13	137.4	
8. Central Michigan13	51	43	3	0	12	1	393	3 30.2	3. Western Michigan	13	477		1826	3.8	19	140.5	
9. Akron12	49	45	0	0	12	0	375	5 31.2	4. Ohio	12	463		1891	4.1	22	157.6	
10.Toledo12	48	48	0	1	13	0	377	7 31.4	5. Bowling Green		462		1951	4.2	22	162.6	
11.Kent State12	48	47	0	0	15	0	380	31.7	6. Ball State		497		2282		16	163.0	
12.Miami12	51	47	0	0	13	0	392		7. Temple		489		1991		20	165.9	
13.Eastern Michigan12	56	54	1	0	11	1	427	7 35.6	8. Buffalo		496		2422		31	173.0	
									9. Toledo		482		2140		22	178.3	
PASS OFFENSE G		Cmp		Pct.	Yds	Avg		Yds/G	10.Kent State		473		2144		31	178.7	
1. Western Michigan 13		346	10	64.7	3831		37	294.7	11.Akron		504		2246		20	187.2	
2. Central Michigan 13		317	8	66.0	3767		28	289.8	12.Eastern Michigan		450 459		2356 2500		28 29	196.3 08.3	
3. Eastern Michigan 12 4. Ball State 14		308	13	61.7	3232		17	269.3	13.1011a1111	12	439		2300	5.4	29	06.5	
	405		8	64.4	3612		27	258.0	TOTAL OFFENSE G	Rush	Pass	Plays	Vards	Av	or/P	TD	Vds/G
5. Buffalo14	472	306	6	64.8	3326	7.0	25	237.6	TOTAL OFFENSE G						g/P	TD 59	Yds/G 442.5
5. Buffalo	472 386	306 228	6 14	64.8 59.1	3326 2795	7.0 7.2	25 21	237.6 232.9	1. Ball State14	2583	3612	925	6195	6.7	,	59	442.5
5. Buffalo	472 386 404	306 228 232	6 14 14	64.8 59.1 57.4	3326 2795 2778	7.0 7.2 6.9	25 21 20	237.6 232.9 231.5	1. Ball State	2583 1738	3612 3767	925 964	6195 5505		,	59 47	442.5 423.5
5. Buffalo 14 6. Ohio 12 7. Akron 12 8. Bowling Green 12	472 386 404 411	306 228 232 274	6 14 14 9	64.8 59.1 57.4 66.7	3326 2795 2778 2709	7.0 7.2 6.9 6.6	25 21 20 24	237.6 232.9 231.5 225.8	1. Ball State	2583 1738 1778	3612 3767 3232	925 964 917	6195	6.7 5.7		59	442.5
5. Buffalo 14 6. Ohio 12 7. Akron 12 8. Bowling Green 12 9. Miami 12	472 386 404 411 461	306 228 232 274 265	6 14 14	64.8 59.1 57.4	3326 2795 2778	7.0 7.2 6.9 6.6 5.7	25 21 20	237.6 232.9 231.5	1. Ball State	2583 1738 1778 1519	3612 3767 3232 3831	925 964 917	6195 5505 5010	6.7 5.7 5.5		59 47 40	442.5 423.5 417.5
5. Buffalo 14 6. Ohio 12 7. Akron 12 8. Bowling Green 12 9. Miami 12 10.Temple 12	472 386 404 411 461 339	306 228 232 274	6 14 14 9 12	64.8 59.1 57.4 66.7 57.5	3326 2795 2778 2709 2615	7.0 7.2 6.9 6.6 5.7 7.2	25 21 20 24 10	237.6 232.9 231.5 225.8 217.9	1. Ball State	2583 1738 1778 1519 2767	3612 3767 3232 3831 2036	925 964 917 893	6195 5505 5010 5350	6.7 5.7 5.5 6.0		59 47 40 47	442.5 423.5 417.5 411.5
5. Buffalo 14 6. Ohio 12 7. Akron 12 8. Bowling Green 12 9. Miami 12	472 386 404 411 461 339 381	306 228 232 274 265 187	6 14 14 9 12 13	64.8 59.1 57.4 66.7 57.5 55.2	3326 2795 2778 2709 2615 2435	7.0 7.2 6.9 6.6 5.7 7.2 5.9	25 21 20 24 10 22	237.6 232.9 231.5 225.8 217.9 202.9	1. Ball State	2583 1738 1778 1519 2767 1982	3612 3767 3232 3831 2036 2778	925 964 917 893 827	6195 5505 5010 5350 4803	6.7 5.7 5.5 6.0 5.8		59 47 40 47 41	442.5 423.5 417.5 411.5 400.2
5. Buffalo 14 6. Ohio 12 7. Akron 12 8. Bowling Green 12 9. Miami 12 10.Temple 12 11.Toledo 12	472 386 404 411 461 339 381 300	306 228 232 274 265 187 229	6 14 14 9 12 13 8	64.8 59.1 57.4 66.7 57.5 55.2 60.1	3326 2795 2778 2709 2615 2435 2254	7.0 7.2 6.9 6.6 5.7 7.2 5.9 6.8	25 21 20 24 10 22 13	237.6 232.9 231.5 225.8 217.9 202.9 187.8	1. Ball State	2583 1738 1778 1519 2767 1982 1858	3612 3767 3232 3831 2036 2778 3326	925 964 917 893 827 839	6195 5505 5010 5350 4803 4760	6.7 5.7 5.5 6.0 5.8 5.7		59 47 40 47 41 43	442.5 423.5 417.5 411.5 400.2 396.7
5. Buffalo 14 6. Ohio 12 7. Akron 12 8. Bowling Green 12 9. Miami 12 10.Temple 12 11.Toledo 12 12.Kent State 12	472 386 404 411 461 339 381 300	306 228 232 274 265 187 229 165	6 14 14 9 12 13 8 11	64.8 59.1 57.4 66.7 57.5 55.2 60.1 55.0	3326 2795 2778 2709 2615 2435 2254 2036	7.0 7.2 6.9 6.6 5.7 7.2 5.9 6.8	25 21 20 24 10 22 13 14	237.6 232.9 231.5 225.8 217.9 202.9 187.8 169.7	1. Ball State 14 2. Central Michigan 13 3. Eastern Michigan 12 4. Western Michigan 13 5. Kent State 12 6. Akron 12 7. Buffalo 14 8. Ohio 12 9. Bowling Green 12	2583 1738 1778 1519 2767 1982 1858 1542 1608	3612 3767 3232 3831 2036 2778 3326 2795 2709	925 964 917 893 827 839 958	6195 5505 5010 5350 4803 4760 5184	6.7 5.7 5.5 6.0 5.8 5.7 5.4		59 47 40 47 41 43 52	442.5 423.5 417.5 411.5 400.2 396.7 370.3
5. Buffalo 14 6. Ohio 12 7. Akron 12 8. Bowling Green 12 9. Miami 12 10.Temple 12 11.Toledo 12 12.Kent State 12	472 386 404 411 461 339 381 300 312	306 228 232 274 265 187 229 165	6 14 14 9 12 13 8 11 12	64.8 59.1 57.4 66.7 57.5 55.2 60.1 55.0	3326 2795 2778 2709 2615 2435 2254 2036	7.0 7.2 6.9 6.6 5.7 7.2 5.9 6.8 6.8	25 21 20 24 10 22 13 14	237.6 232.9 231.5 225.8 217.9 202.9 187.8 169.7 163.8	1. Ball State	2583 1738 1778 1519 2767 1982 1858 1542 1608 2226	3612 3767 3232 3831 2036 2778 3326 2795 2709 2130	925 964 917 893 827 839 958 778 818 813	6195 5505 5010 5350 4803 4760 5184 4337	6.7 5.7 5.5 6.0 5.8 5.7 5.4 5.6		59 47 40 47 41 43 52 30 43 35	442.5 423.5 417.5 411.5 400.2 396.7 370.3 361.4
5. Buffalo 14 6. Ohio 12 7. Akron 12 8. Bowling Green 12 9. Miami 12 10.Temple 12 11.Toledo 12 12.Kent State 12 13.Northern Illinois 13	472 386 404 411 461 339 381 300 312	306 228 232 274 265 187 229 165 176 Cmp	6 14 14 9 12 13 8 11 12	64.8 59.1 57.4 66.7 57.5 55.2 60.1 55.0 56.4	3326 2795 2778 2709 2615 2435 2254 2036 2130	7.0 7.2 6.9 6.6 5.7 7.2 5.9 6.8 6.8	25 21 20 24 10 22 13 14 13	237.6 232.9 231.5 225.8 217.9 202.9 187.8 169.7 163.8	1. Ball State	2583 1738 1778 1519 2767 1982 1858 1542 1608 2226 1755	3612 3767 3232 3831 2036 2778 3326 2795 2709 2130 2254	925 964 917 893 827 839 958 778 818 813 756	6195 5505 5010 5350 4803 4760 5184 4337 4317 4356 4009	6.7 5.7 5.5 6.0 5.8 5.7 5.4 5.6 5.3 5.4 5.3		59 47 40 47 41 43 52 30 43 35 31	442.5 423.5 417.5 411.5 400.2 396.7 370.3 361.4 359.8 335.1 334.1
5. Buffalo 14 6. Ohio 12 7. Akron 12 8. Bowling Green 12 9. Miami 12 10. Temple 12 11. Toledo 12 12. Kent State 12 13. Northern Illinois 13 PASS DEFENSE G 1. Northern Illinois 13 2. Bowling Green 12	472 386 404 411 461 339 381 300 312 Att 338 354	306 228 232 274 265 187 229 165 176 Cmp 208 206	6 14 14 9 12 13 8 11 12 Int	64.8 59.1 57.4 66.7 57.5 55.2 60.1 55.0 56.4 Pct. 61.5 58.2	3326 2795 2778 2709 2615 2435 2254 2036 2130 Yds 2094 2170	7.0 7.2 6.9 6.6 5.7 7.2 5.9 6.8 6.8 Avg 6.2 6.1	25 21 20 24 10 22 13 14 13 TD 13	237.6 232.9 231.5 225.8 217.9 202.9 187.8 169.7 163.8 Yds/G 161.1 180.8	1. Ball State	2583 1738 1778 1519 2767 1982 1858 1542 1608 2226 1755 1297	3612 3767 3232 3831 2036 2778 3326 2795 2709 2130 2254 2615	925 964 917 893 827 839 958 778 818 813 756 837	6195 5505 5010 5350 4803 4760 5184 4337 4317 4356 4009 3912	6.7 5.7 5.5 6.0 5.8 5.7 5.4 5.6 5.3 5.4		59 47 40 47 41 43 52 30 43 35 31 20	442.5 423.5 417.5 411.5 400.2 396.7 370.3 361.4 359.8 335.1 334.1 326.0
5. Buffalo 14 6. Ohio 12 7. Akron 12 8. Bowling Green 12 9. Miami 12 10.Temple 12 11.Toledo 12 12.Kent State 12 13.Northern Illinois 13 PASS DEFENSE G 1. Northern Illinois 13 2. Bowling Green 12 3. Miami 12	472 386 404 411 461 339 381 300 312 Att 338 354 297	306 228 232 274 265 187 229 165 176 Cmp 208 206 185	6 14 14 9 12 13 8 11 12 Int 6 15 6	64.8 59.1 57.4 66.7 57.5 55.2 60.1 55.0 56.4 Pct. 61.5 58.2 62.3	3326 2795 2778 2709 2615 2435 2254 2036 2130 Yds 2094 2170 2246	7.0 7.2 6.9 6.6 5.7 7.2 5.9 6.8 6.8 Avg 6.2 6.1 7.6	25 21 20 24 10 22 13 14 13 TD 13 13 21	237.6 232.9 231.5 225.8 217.9 202.9 187.8 169.7 163.8 Yds/G 161.1 180.8 187.2	1. Ball State	2583 1738 1778 1519 2767 1982 1858 1542 1608 2226 1755 1297	3612 3767 3232 3831 2036 2778 3326 2795 2709 2130 2254 2615	925 964 917 893 827 839 958 778 818 813 756 837	6195 5505 5010 5350 4803 4760 5184 4337 4317 4356 4009	6.7 5.7 5.5 6.0 5.8 5.7 5.4 5.6 5.3 5.4 5.3		59 47 40 47 41 43 52 30 43 35 31	442.5 423.5 417.5 411.5 400.2 396.7 370.3 361.4 359.8 335.1 334.1
5. Buffalo 14 6. Ohio 12 7. Akron 12 8. Bowling Green 12 9. Miami 12 10. Temple 12 11. Toledo 12 12. Kent State 12 13. Northern Illinois 13 PASS DEFENSE G 1. Northern Illinois 13 2. Bowling Green 12 3. Miami 12 4. Ohio 12	472 386 404 411 461 339 381 300 312 Att 338 354 297 356	306 228 232 274 265 187 229 165 176 Cmp 208 206 185 212	6 14 14 9 12 13 8 11 12 Int 6 15 6	64.8 59.1 57.4 66.7 57.5 55.2 60.1 55.0 56.4 Pct. 61.5 58.2 62.3 59.6	3326 2795 2778 2709 2615 2435 2254 2036 2130 Yds 2094 2170 2246 2292	7.0 7.2 6.9 6.6 5.7 7.2 5.9 6.8 6.8 Avg 6.2 6.1 7.6 6.4	25 21 20 24 10 22 13 14 13 TD 13 13 21 16	237.6 232.9 231.5 225.8 217.9 202.9 187.8 169.7 163.8 Yds/G 161.1 180.8 187.2 191.0	1. Ball State	2583 1738 1778 1519 2767 1982 1858 1542 1608 2226 1755 1297 1142	3612 3767 3232 3831 2036 2778 3326 2795 2709 2130 2254 2615 2435	925 964 917 893 827 839 958 778 818 813 756 837 752	6195 5505 5010 5350 4803 4760 5184 4337 4317 4356 4009 3912 3577	6.7 5.7 5.5 6.0 5.8 5.7 5.4 5.6 5.3 5.4 4.7 4.8		59 47 40 47 41 43 52 30 43 35 31 20 34	442.5 423.5 417.5 411.5 400.2 396.7 370.3 361.4 335.8 335.1 334.1 326.0 298.1
5. Buffalo 14 6. Ohio 12 7. Akron 12 8. Bowling Green 12 9. Miami 12 10. Temple 12 11. Toledo 12 12. Kent State 12 13. Northern Illinois 13 PASS DEFENSE G 1. Northern Illinois 13 2. Bowling Green 12 3. Miami 12 4. Ohio 12 5. Toledo 12	472 386 404 411 461 339 381 300 312 Att 338 354 297 356 347	306 228 232 274 265 187 229 165 176 Cmp 208 206 185 212 227	6 14 14 9 12 13 8 11 12 Int 6 15 6 12 10	64.8 59.1 57.4 66.7 57.5 55.2 60.1 55.0 56.4 Pct. 61.5 58.2 62.3 59.6 65.4	3326 2795 2778 2709 2615 2435 2254 2036 2130 Yds 2094 2170 2246 2292 2437	7.0 7.2 6.9 6.6 5.7 7.2 5.9 6.8 6.8 Avg 6.2 6.1 7.6 6.4 7.0	25 21 20 24 10 22 13 14 13 TD 13 21 16 24	237.6 232.9 231.5 225.8 217.9 202.9 187.8 169.7 163.8 Yds/G 161.1 180.8 187.2 191.0 203.1	1. Ball State	2583 1738 1778 1519 2767 1982 1858 1542 1608 2226 1755 1297 1142 Rush	3612 3767 3232 3831 2036 2778 3326 2795 2709 2130 2254 2615 2435	925 964 917 893 827 839 958 778 818 813 756 837 752	6195 5505 5010 5350 4803 4760 5184 4337 4317 4356 4009 3912 3577 Yards	6.7 5.7 5.5 6.0 5.8 5.7 5.4 5.6 5.3 5.4 5.3 4.7 4.8	g T	59 47 40 47 41 43 52 30 43 35 31 20 34	442.5 423.5 417.5 411.5 400.2 396.7 370.3 361.4 359.8 335.1 334.1 326.0 298.1 Yds/G
5. Buffalo 14 6. Ohio 12 7. Akron 12 8. Bowling Green 12 9. Miami 12 10. Temple 12 11. Toledo 12 12. Kent State 12 13. Northern Illinois 13 PASS DEFENSE G 1. Northern Illinois 13 2. Bowling Green 12 3. Miami 12 4. Ohio 12 5. Toledo 12 6. Ball State 14	472 386 404 411 461 339 381 300 312 Att 338 354 297 356 347 454	306 228 232 274 265 187 229 165 176 Cmp 208 206 185 212 227 260	6 14 14 9 12 13 8 11 12 Int 6 15 6 12 10 16	64.8 59.1 57.4 66.7 57.5 55.2 60.1 55.0 56.4 Pct. 61.5 58.2 62.3 59.6 65.4 57.3	3326 2795 2778 2709 2615 2435 2254 2036 2130 Yds 2094 2170 2246 2292 2437 2873	7.0 7.2 6.9 6.6 5.7 7.2 5.9 6.8 6.8 Avg 6.2 6.1 7.6 6.4 7.0 6.3	25 21 20 24 10 22 13 14 13 TD 13 13 21 16 24 17	237.6 232.9 231.5 225.8 217.9 202.9 187.8 169.7 163.8 Yds/G 161.1 180.8 187.2 191.0 203.1 205.2	1. Ball State	2583 1738 1778 1519 2767 1982 1858 1542 1608 2226 1755 1297 1142 Rush 1786	3612 3767 3232 3831 2036 2778 3326 2795 2709 2130 2254 2615 2435 Pass 2094	925 964 917 893 827 839 958 778 818 813 756 837 752 Plys 775	6195 5505 5010 5350 4803 4760 5184 4337 4317 4356 4009 3912 3577 Yards 3880	6.7 5.7 5.5 6.0 5.8 5.7 5.4 5.6 5.3 5.4 4.7 4.8	g T	59 47 40 47 41 43 52 30 43 35 31 20 34	442.5 423.5 417.5 411.5 400.2 396.7 370.3 361.4 359.8 335.1 326.0 298.1 Yds/G 298.5
5. Buffalo 14 6. Ohio 12 7. Akron 12 8. Bowling Green 12 9. Miami 12 10. Temple 12 11. Toledo 12 12. Kent State 12 13. Northern Illinois 13 PASS DEFENSE G 1. Northern Illinois 13 2. Bowling Green 12 3. Miami 12 4. Ohio 12 5. Toledo 12 6. Ball State 14 7. Akron 12	472 386 404 411 461 339 381 300 312 Att 338 354 297 356 347 454 356	306 228 232 274 265 187 229 165 176 Cmp 208 206 185 212 227 260 226	6 14 14 9 12 13 8 11 12 Int 6 15 6 12 10 16 9	64.8 59.1 57.4 66.7 57.5 55.2 60.1 55.0 56.4 Pct. 61.5 58.2 62.3 59.6 65.4 57.3 63.5	3326 2795 2778 2709 2615 2435 2254 2036 2130 Yds 2094 2170 2246 2292 2437 2873 2525	7.0 7.2 6.9 6.6 5.7 7.2 5.9 6.8 6.8 Avg 6.2 6.1 7.6 6.4 7.0 6.3 7.1	25 21 20 24 10 22 13 14 13 TD 13 13 21 16 24 17 26	237.6 232.9 231.5 225.8 217.9 202.9 187.8 169.7 163.8 Yds/G 161.1 180.8 187.2 191.0 203.1 205.2 210.4	1. Ball State	2583 1738 1778 1519 2767 1982 1858 1542 1608 2226 1755 1297 1142 Rush 1786 1951	3612 3767 3232 3831 2036 2778 3326 2795 2709 2130 2254 2615 2435 Pass 2094 2170	925 964 917 893 827 839 958 778 818 813 756 837 752 Plys 775 816	6195 5505 5010 5350 4803 4760 5184 4337 4317 4356 4009 3912 3577 Yards 3880 4121	6.7 5.7 5.5 6.0 5.8 5.7 5.4 5.3 5.4 5.3 4.7 4.8 Av ₁ 5.0	g T 2: 3.	59 47 40 47 41 43 52 30 43 35 31 20 34	442.5 423.5 417.5 411.5 400.2 396.7 370.3 361.4 359.8 335.1 334.1 326.0 298.1 Yds/G 298.5 343.4
5. Buffalo 14 6. Ohio 12 7. Akron 12 8. Bowling Green 12 9. Miami 12 10. Temple 12 11. Toledo 12 12. Kent State 12 13. Northern Illinois 13 PASS DEFENSE G 1. Northern Illinois 13 2. Bowling Green 12 3. Miami 12 4. Ohio 12 5. Toledo 12 6. Ball State 14 7. Akron 12 8. Eastern Michigan 12	472 386 404 411 461 339 381 300 312 Att 338 354 297 356 347 454 356 298	306 228 232 274 265 187 229 165 176 Cmp 208 206 185 212 227 260 226 178	6 14 14 9 12 13 8 11 12 Int 6 15 6 12 10 16 9 8	64.8 59.1 57.4 66.7 57.5 55.2 60.1 55.0 61.5 58.2 62.3 59.6 65.4 57.3 63.5 59.7	3326 2795 2778 2709 2615 2435 2254 2036 2130 Yds 2094 2170 2246 2292 2437 2873 2525 2547	7.0 7.2 6.9 6.6 5.7 7.2 5.9 6.8 6.8 Avg 6.2 6.1 7.6 6.4 7.0 6.3 7.1 8.5	25 21 20 24 10 22 13 14 13 TD 13 13 21 16 24 17 26 27	237.6 232.9 231.5 225.8 217.9 202.9 187.8 169.7 163.8 Yds/G 161.1 180.8 187.2 191.0 203.1 205.2 210.4 212.2	1. Ball State	2583 1738 1778 1519 2767 1982 1858 1542 1608 2226 1755 1297 1142 Rush 1786 1951 1891	3612 3767 3232 3831 2036 2778 3326 2795 2709 2130 2254 2615 2435 Pass 2094 2170 2292	925 964 917 893 827 839 958 778 818 813 756 837 752 Plys 775 816 819	6195 5505 5010 5350 4803 4760 5184 4337 4317 4356 4009 3912 3577 Yards 3880 4121 4183	6.7 5.7 5.5 5.6 6.0 5.8 5.7 5.4 5.6 5.3 5.4 4.7 4.8 Av ₁ 5.0 5.1 5.1 5.1	g T 2 2 3 3 3 3 3	59 47 40 47 41 43 52 30 43 35 31 20 34 PD 6 5 8	442.5 423.5 417.5 411.5 400.2 396.7 370.3 361.4 359.8 335.1 334.1 326.0 298.1 Yds/G 298.5 343.4 348.6
5. Buffalo 14 6. Ohio 12 7. Akron 12 8. Bowling Green 12 9. Miami 12 10. Temple 12 11. Toledo 12 12. Kent State 12 13. Northern Illinois 13 2 Bowling Green 12 3. Miami 12 4. Ohio 12 5. Toledo 12 6. Ball State 14 7. Akron 12 8. Eastern Michigan 12 9. Kent State 12	472 386 404 411 461 339 381 300 312 Att 338 354 297 356 347 454 356 298 334	306 228 232 274 265 187 229 165 176 Cmp 208 206 185 212 227 260 226 178 211	6 14 14 9 12 13 8 11 12 Int 6 15 6 12 10 16 9 8 10	64.8 59.1 57.4 66.7 57.5 55.2 60.1 55.0 61.5 58.2 62.3 59.6 65.4 57.3 63.5 59.7 63.2	3326 2795 2778 2709 2615 2435 2254 2036 2130 Yds 2094 2170 2246 2292 2437 2873 2525 2547 2598	7.0 7.2 6.9 6.6 5.7 7.2 5.9 6.8 6.8 Avg 6.2 6.1 7.6 6.4 7.0 6.3 7.1 8.5 7.8	25 21 20 24 10 22 13 14 13 TD 13 21 16 24 17 26 27 15	237.6 232.9 231.5 225.8 217.9 202.9 187.8 169.7 163.8 Yds/G 161.1 180.8 187.2 191.0 203.1 205.2 210.4 212.2 216.5	1. Ball State	2583 1738 1778 1519 2767 1982 1858 1542 1608 2226 1755 1297 1142 Rush 1786 1951 1891 2282	3612 3767 3232 3831 2036 2778 3326 2795 2799 2130 2254 2615 2435 Pass 2094 2170 2292 2873	925 964 917 893 827 839 958 778 818 813 756 837 752 Plys 775 816 819 951	6195 5505 5010 5350 4803 4760 5184 4337 4317 4356 4009 3912 3577 Yards 3880 4121 4183 5155	6.7 5.7 5.5 5.6 6.0 5.8 5.7 5.4 5.6 5.3 5.4 4.7 4.8 Av ₁ 5.0 5.1 5.1 5.4 5.4	g T 22 3. 33 33 4 3.	59 47 40 47 41 43 52 30 43 35 31 20 34 TD 6 5 8	442.5 423.5 417.5 411.5 400.2 396.7 370.3 361.4 359.8 335.1 334.1 326.0 298.1 Yds/G 298.5 343.4 348.6 368.2
5. Buffalo 14 6. Ohio 12 7. Akron 12 8. Bowling Green 12 9. Miami 12 10. Temple 12 11. Toledo 12 12. Kent State 12 13. Northern Illinois 13 PASS DEFENSE G 1. Northern Illinois 13 2. Bowling Green 12 3. Miami 12 4. Ohio 12 5. Toledo 12 6. Ball State 14 7. Akron 12 8. Eastern Michigan 12 9. Kent State 12 10. Temple 12	472 386 404 411 461 339 381 300 312 Att 338 354 297 454 356 298 334 410	306 228 232 274 265 187 229 165 176 Cmp 208 206 185 212 227 260 226 178 211 247	6 14 14 9 12 13 8 11 12 Int 6 15 6 12 10 16 9 8 10	64.8 59.1 57.4 66.7 57.5 55.2 60.1 55.0 56.4 Pct. 61.5 58.2 62.3 59.6 65.4 57.3 63.5 59.7 63.2 60.2	3326 2795 2778 2709 2615 2435 2254 2036 2130 Yds 2094 2170 2246 2292 2437 2873 2525 2547 2598 2665	7.0 7.2 6.9 6.6 5.7 7.2 5.9 6.8 6.8 Avg 6.2 6.1 7.6 6.4 7.0 6.3 7.1 8.5 7.8 6.5	25 21 20 24 10 22 13 14 13 TD 13 21 16 24 17 26 27 15 14	237.6 232.9 231.5 225.8 217.9 202.9 187.8 169.7 163.8 Yds/G 161.1 180.8 187.2 191.0 203.1 205.2 210.4 212.2 216.5 222.1	1. Ball State	2583 1738 1778 1519 2767 1982 1858 1542 1608 2226 1755 1297 1142 Rush 1786 1951 1891 2282 2140	3612 3767 3232 3831 2036 2778 3326 2795 2130 2254 2615 2435 Pass 2094 2170 2292 2873 2437	925 964 917 893 827 839 958 778 818 813 756 837 752 Plys 775 816 819 951 829	6195 5505 5010 5350 4803 4760 5184 4337 4317 4356 4009 3912 3577 Yards 3880 4121 4183 5155 4577	6.7 5.7 5.5 6.0 5.8 5.7 5.4 5.3 5.4 4.7 4.8 Av , 5.0 5.1 1 5.1 5.4	gg T 20 33 36 44	59 47 40 47 41 43 52 30 43 35 31 20 34 TD 6 6 5 5 8 8	442.5 423.5 417.5 411.5 400.2 396.7 370.3 361.4 359.8 335.1 334.1 326.0 298.1 Yds/G 298.5 343.4 348.6 368.2 381.4
5. Buffalo 14 6. Ohio 12 7. Akron 12 8. Bowling Green 12 9. Miami 12 10. Temple 12 11. Toledo 12 12. Kent State 12 13. Northern Illinois 13 PASS DEFENSE G 1. Northern Illinois 13 2. Bowling Green 12 3. Miami 12 4. Ohio 12 5. Toledo 12 6. Ball State 14 7. Akron 12 8. Eastern Michigan 12 9. Kent State 12 10. Temple 12 11. Buffalo 14	472 386 404 411 461 339 381 300 312 Att 338 354 297 356 347 454 410 465	306 228 232 274 265 187 229 165 176 Cmp 208 206 185 212 227 260 226 178 211 247 306	6 14 14 9 12 13 8 11 12 Int 6 15 6 12 10 16 9 8 10 11	64.8 59.1 57.4 66.7 57.5 55.2 60.1 55.0 61.5 62.3 62.3 63.5 65.4 59.6 63.2 60.2 65.8	3326 2795 2778 2709 2615 2435 2254 2036 2130 Yds 2094 2170 2246 2292 2437 2873 2525 2547 2598 2665 3293	7.0 7.2 6.9 6.6 5.7 7.2 5.9 6.8 6.8 Avg 6.2 6.1 7.6 6.4 7.0 6.3 7.1 8.5 7.8 6.5 7.1	25 21 20 24 10 22 13 14 13 13 21 16 24 17 26 27 15 14 18	237.6 232.9 231.5 225.8 217.9 202.9 187.8 169.7 163.8 Yds/G 161.1 180.8 187.2 191.0 203.1 205.2 210.4 212.2 216.5 222.1 235.2	1. Ball State	2583 1738 1778 1519 2767 1982 1858 1542 1608 2226 1755 1297 1142 Rush 1786 1951 1891 2282 2140 1991	3612 3767 3232 3831 2036 2778 3326 2795 2709 2130 2254 2615 2435 Pass 2094 2170 2292 2873 2437 2665	925 964 917 893 827 839 958 778 818 813 756 837 752 Plys 775 816 819 951 829	6195 5505 5010 5350 4803 4760 5184 4337 4317 4356 4009 3912 3577 Yards 4121 4183 5155 4577 4656	6.7 5.7 5.5 6.0 5.8 5.7 5.4 5.6 6.5 3.3 5.4 4.7 4.8 4.7 5.0 5.1 5.1 5.1 5.1 5.1 5.1 5.1 5.1 5.1 5.1	gg T 20 33 33 34 44 3 3 3 3 3 3 3 3 3 3 3 3 3	59 47 40 47 41 43 52 30 43 35 31 20 34 TD 66 55 88 36 44	442.5 423.5 417.5 411.5 400.2 396.7 370.3 361.4 359.8 335.1 334.1 326.0 298.1 Yds/G 298.5 343.4 348.6 368.2 381.4 388.0
5. Buffalo 14 6. Ohio 12 7. Akron 12 8. Bowling Green 12 9. Miami 12 10. Temple 12 11. Toledo 12 12. Kent State 12 13. Northern Illinois 13 PASS DEFENSE G 1. Northern Illinois 13 2. Bowling Green 12 3. Miami 12 4. Ohio 12 5. Toledo 12 6. Ball State 14 7. Akron 12 8. Eastern Michigan 12 9. Kent State 12 10. Temple 12 11. Buffalo 14 12. Western Michigan 13	472 386 404 411 461 339 381 300 312 Att 338 354 297 356 347 454 356 449	306 228 232 274 265 187 229 165 176 Cmp 208 206 185 212 227 260 226 178 211 247 306 257	6 14 14 9 12 13 8 11 12 Int 6 15 6 12 10 16 9 8 8 10 11 11 8 8 11 11 12	64.8 59.1 57.4 66.7 57.5 55.2 60.1 55.0 61.5 58.2 62.3 63.5 59.7 63.5 65.4 57.3 63.5 59.7 63.2 60.2	3326 2795 2778 2709 2615 2435 2254 2036 2130 Yds 2094 2170 2246 2292 2437 2873 2525 2547 2598 2665 3293 3313	7.0 7.2 6.9 6.6 5.7 7.2 5.9 6.8 6.8 Avg 6.2 6.1 7.6 6.4 7.0 6.3 7.1 8.5 7.8 6.5 7.1	25 21 20 24 10 22 13 14 13 13 21 16 24 17 26 27 15 14 18 21	237.6 232.9 231.5 225.8 217.9 202.9 187.8 169.7 163.8 Yds/G 161.1 180.8 187.2 191.0 203.1 205.2 210.4 212.2 216.5 222.1 235.2 254.8	1. Ball State	2583 1738 1778 1519 2767 1982 1858 1542 1608 2226 1755 1297 1142 Rush 1786 1951 1891 2282 2140 1991 2144	3612 3767 3232 3831 2036 2778 3326 2795 2130 2254 2615 2435 Pass 2094 2170 2292 2292 2437 2655 2598	925 964 917 893 827 839 958 778 818 813 756 837 752 Plys 775 816 819 951 829 899 807	6195 5505 5010 5350 4803 4760 5184 4337 4356 4009 3912 3577 Yards 3880 4121 4183 5155 4577 4656 4742	6.7 5.7 5.5 6.0 5.8 5.7 5.4 5.3 5.4 4.7 4.8 Av , 5.0 5.1 1 5.1 5.4	g T 3 3 3 3 4 4 4 4 4 4 4 4 4 4 4 4 4 4 4	59 47 40 47 41 43 52 30 43 35 31 20 34 *** *** *** *** *** *** *** *** *** *** *** *** *** *** *** *** *** *** *** *** *** *** *** *** *** *** *** *** *** *** *** *** *** *** *** *** *** *** *** *** *** *** *** *** *** *** *** *** *** *** *** *** *** *** *** *** *** *** *** *** *** *** *** *** *** *** *** *** *** *** *** *** *** *** *** *** *** *** *** *** *** *** *** *** *** *** *** *** *** *** *** *** *** *** *** *** *** *** *** *** *** *** *** *** *** *** *** *** *** *** *** *** *** *** *** *** *** *** *** *** *** *** *** *** *** *** *** *** *** *** *** *** *** ** ** ** ** ** ** ** ** ** ** ** ** ** ** ** ** ** ** ** ** ** ** ** ** ** ** ** ** ** ** ** ** ** ** ** ** ** ** ** ** ** ** ** ** ** ** ** ** ** ** ** ** ** ** ** ** ** ** ** ** ** ** ** ** ** ** ** ** ** ** ** ** ** ** ** ** ** ** ** ** ** ** ** ** ** ** ** ** ** ** ** ** ** ** ** ** ** ** ** ** ** ** ** ** ** ** ** ** ** ** ** ** ** ** ** ** ** ** ** ** ** ** ** ** ** ** ** ** ** ** ** ** ** ** ** ** ** ** ** ** ** ** ** ** ** ** ** ** ** ** ** ** ** ** ** ** ** ** ** ** ** ** ** ** ** ** ** ** ** ** ** ** ** ** ** ** ** *** ** ** ** ** ** ** ** ** ** ** ** ** ** ** ** ** ** ** ** ** ** ** ** ** ** ** ** ** ** ** ** ** ** ** ** ** ** ** ** ** ** ** ** ** ** ** ** ** ** ** ** ** ** ** ** ** ** ** ** ** ** ** ** **	442.5 423.5 417.5 411.5 400.2 396.7 370.3 361.4 359.8 335.1 334.1 326.0 298.1 Yds/G 298.5 343.4 348.6 368.2 381.4
5. Buffalo 14 6. Ohio 12 7. Akron 12 8. Bowling Green 12 9. Miami 12 10. Temple 12 11. Toledo 12 12. Kent State 12 13. Northern Illinois 13 PASS DEFENSE G 1. Northern Illinois 13 2. Bowling Green 12 3. Miami 12 4. Ohio 12 5. Toledo 12 6. Ball State 14 7. Akron 12 8. Eastern Michigan 12 9. Kent State 12 10. Temple 12 11. Buffalo 14	472 386 404 411 461 339 381 300 312 Att 338 354 297 356 347 454 356 449	306 228 232 274 265 187 229 165 176 Cmp 208 206 185 212 227 260 226 178 211 247 306	6 14 14 9 12 13 8 11 12 Int 6 15 6 12 10 16 9 8 8 10 11 11 8 8 11 11 12	64.8 59.1 57.4 66.7 57.5 55.2 60.1 55.0 61.5 62.3 62.3 63.5 65.4 59.6 63.2 60.2 65.8	3326 2795 2778 2709 2615 2435 2254 2036 2130 Yds 2094 2170 2246 2292 2437 2873 2525 2547 2598 2665 3293	7.0 7.2 6.9 6.6 5.7 7.2 5.9 6.8 6.8 Avg 6.2 6.1 7.6 6.4 7.0 6.3 7.1 8.5 7.8 6.5 7.1	25 21 20 24 10 22 13 14 13 13 21 16 24 17 26 27 15 14 18	237.6 232.9 231.5 225.8 217.9 202.9 187.8 169.7 163.8 Yds/G 161.1 180.8 187.2 191.0 203.1 205.2 210.4 212.2 216.5 222.1 235.2	1. Ball State	2583 1738 1778 1519 2767 1982 1858 1542 1608 2226 1755 1297 1142 Rush 1786 1951 1282 2140 1991 2144 1826	3612 3767 3232 3831 2036 2778 3326 2795 2130 2254 2615 2435 Pass 2094 2170 2292 2292 2437 2665 2598 3313	925 964 917 893 827 839 958 778 818 813 756 837 752 Plys 775 816 819 951 829 899 807 926	6195 5505 5010 5350 4803 4760 5184 4337 4317 4356 4009 3912 3577 Yards 4121 4183 5155 4577 4656	6.7 5.7 5.5 6.0 5.8 5.7 5.4 5.3 5.3 4.7 4.8 Av. 5.0 5.1 5.1 5.1 5.1 5.2 5.2 5.2 5.2 5.2 5.3	g T 3 3 3 3 4 4 4 4 4 4 4 4 4 4 4 4 4 4 4	59 47 40 47 41 43 52 30 43 35 31 20 34 CD 6 5 5 8 8 3 6 4 4 6 0	442.5 423.5 417.5 411.5 400.2 396.7 370.3 361.4 359.8 335.1 334.1 326.0 298.1 Yds/G 298.5 43.4 348.6 368.2 381.4 388.0 395.2
5. Buffalo 14 6. Ohio 12 7. Akron 12 8. Bowling Green 12 9. Miami 12 10. Temple 12 11. Toledo 12 12. Kent State 12 13. Northern Illinois 13 PASS DEFENSE G 1. Northern Illinois 13 2. Bowling Green 12 3. Miami 12 4. Ohio 12 5. Toledo 12 6. Ball State 14 7. Akron 12 8. Eastern Michigan 12 9. Kent State 12 10. Temple 12 11. Buffalo 14 12. Western Michigan 13 13. Central Michigan 13	472 386 404 411 461 339 381 300 312 Att 338 354 297 356 347 454 356 298 344 410 465 449 475	306 228 232 274 265 187 229 165 176 Cmp 208 206 185 212 227 260 226 178 211 247 306 257 299	6 14 14 9 12 13 8 11 12 Int 6 15 6 12 10 16 9 8 8 10 11 11 8 8 8 11 11 12 13 14 15 16 16 17 18 18 18 18 18 18 18 18 18 18 18 18 18	64.8 59.1 57.4 66.7 57.5 55.2 60.1 55.0 61.5 58.2 62.3 59.6 65.4 57.3 63.5 63.2 60.2 65.8 57.2 60.2	3326 2795 2778 2709 2615 2435 2254 2036 2130 Yds 2094 2170 2246 2292 2437 2873 2525 2547 2598 2665 3293 3313 3734	7.0 7.2 6.9 6.6 5.7 7.2 5.9 6.8 6.8 Avg 6.2 6.1 7.6 6.4 7.0 6.3 7.1 8.5 7.8 6.5 7.1	25 21 20 24 10 22 13 14 13 13 21 16 24 17 26 27 15 14 18 21 25	237.6 232.9 231.5 225.8 217.9 202.9 187.8 169.7 163.8 Yds/G 161.1 180.8 187.2 191.0 203.1 205.2 210.4 212.2 216.5 222.1 235.2 254.8	1. Ball State	2583 1738 1778 1519 2767 1982 1858 2226 1755 1297 1142 Rush 1786 1951 1891 2282 22140 1991 2144 1826 2500	3612 3767 3232 3831 2036 2778 3326 2795 2130 2254 2615 2435 Pass 2094 2170 2292 2873 2665 2598 3313 2246	925 964 917 893 827 839 958 778 818 813 756 837 752 Plys 775 816 819 951 829 899 807 926	6195 5505 5010 5350 4803 4760 5184 4337 4356 4009 3912 3577 Yards 3880 4121 4183 4577 4656 4742 5139	6.7 5.7 5.5 6.0 5.8 5.7 5.4 5.3 5.3 4.7 4.8 5.0 5.1 5.1 5.1 5.5 5.2 5.2 5.2 5.2 5.2 5.2	gg T 22 3 3 3 3 3 3 4 4 4 4 6 5 5 6	59 47 40 47 41 43 52 30 43 35 31 20 34 *** *** *** *** *** *** *** *** *** *** *** *** *** *** *** *** *** *** *** *** *** *** *** *** *** *** *** *** *** *** *** *** *** *** *** *** *** *** *** *** *** *** *** *** *** *** *** *** *** *** *** *** *** *** *** *** *** *** *** *** *** *** *** *** *** *** *** *** *** *** *** *** *** *** *** *** *** *** *** *** *** *** *** *** *** *** *** *** *** *** *** *** *** *** *** *** *** *** *** *** *** *** *** *** *** *** *** *** *** *** *** *** *** *** *** *** *** *** *** *** *** *** *** *** *** *** *** *** *** *** *** *** *** ** ** ** ** ** ** ** ** ** ** ** ** ** ** ** ** ** ** ** ** ** ** ** ** ** ** ** ** ** ** ** ** ** ** ** ** ** ** ** ** ** ** ** ** ** ** ** ** ** ** ** ** ** ** ** ** ** ** ** ** ** ** ** ** ** ** ** ** ** ** ** ** ** ** ** ** ** ** ** ** ** ** ** ** ** ** ** ** ** ** ** ** ** ** ** ** ** ** ** ** ** ** ** ** ** ** ** ** ** ** ** ** ** ** ** ** ** ** ** ** ** ** ** ** ** ** ** ** ** ** ** ** ** ** ** ** ** ** ** ** ** ** ** ** ** ** ** ** ** ** ** ** ** ** ** ** ** ** ** ** ** ** ** ** ** ** ** ** ** ** ** ** ** ** ** ** ** *** ** ** ** ** ** ** ** ** ** ** ** ** ** ** ** ** ** ** ** ** ** ** ** ** ** ** ** ** ** ** ** ** ** ** ** ** ** ** ** ** ** ** ** ** ** *** ** ** ** ** *** ** ** ** ** ** ** ** ** ** ** ** ** **	442.5 423.5 417.5 411.5 400.2 396.7 370.3 359.8 335.1 334.1 326.0 298.5 343.4 348.6 368.2 381.4 388.0 395.2 395.3
5. Buffalo 14 6. Ohio 12 7. Akron 12 8. Bowling Green 12 9. Miami 12 10. Temple 12 11. Toledo 12 12. Kent State 12 13. Northern Illinois 13 PASS DEFENSE G 1. Northern Illinois 13 2. Bowling Green 12 3. Miami 12 4. Ohio 12 5. Toledo 12 6. Ball State 14 7. Akron 12 8. Eastern Michigan 12 9. Kent State 12 10. Temple 12 11. Buffalo 14 12. Western Michigan 13	472 386 404 411 461 339 381 300 312 Att 338 354 297 356 347 454 356 298 344 410 465 449 475	306 228 232 274 265 187 229 165 176 Cmp 208 206 185 212 227 260 226 178 211 247 306 257	6 14 14 9 12 13 8 11 12 Int 6 15 6 12 10 16 9 8 10 11 11 8 8 8 10 10 10 10 10 10 10 10 10 10 10 10 10	64.8 59.1 57.4 66.7 57.5 55.2 60.1 55.0 61.5 58.2 62.3 59.6 65.4 57.3 63.5 63.2 60.2 65.8 57.2 62.9	3326 2795 2778 2709 2615 2435 2254 2036 2130 Yds 2094 2170 2246 2292 2437 2873 2525 2547 2598 2665 3293 3313 3734	7.0 7.2 6.9 6.6 5.7 7.2 5.9 6.8 6.8 Avg 6.2 6.1 7.6 6.4 7.0 6.3 7.1 8.5 7.8 6.5 7.1	25 21 20 24 10 22 13 14 13 TD 13 13 21 16 24 17 26 27 15 14 18 21 25 TB	237.6 232.9 231.5 225.8 217.9 202.9 187.8 169.7 163.8 Yds/G 161.1 180.8 187.2 191.0 203.1 205.2 210.4 212.2 216.5 222.1 235.2 254.8 287.2	1. Ball State	2583 1738 1778 1519 2767 1982 1858 2226 1755 1297 1142 Rush 1786 1951 1891 2282 2140 1991 2144 1826 2500 2246	3612 3767 3232 3831 2036 2778 3326 2795 2130 2254 2615 2435 Pass 2094 2170 2292 2873 2437 2437 2558 3313 2246 2525	925 964 917 893 827 839 958 778 818 813 756 837 752 Plys 775 816 819 951 829 899 807 926 756 860	6195 5505 5010 5350 4803 4760 5184 4337 4356 4009 3912 3577 Yards 3880 4121 4183 5155 4577 4656 4742 5139 4746	6.7 5.7 5.5 6.0 5.8 5.7 5.4 5.3 4.7 4.8 5.0 5.1 5.1 5.4 5.5 5.2 5.2 5.2 5.2 6.3	gg T 223 3.3 3.3 3.3 3.4 3.4 4.4 4.4 4.4 4.4 4.	59 47 40 47 41 43 52 30 43 35 31 20 34 TD 6 5 8 8 3 6 4 4 6 0 0 0 0 6	442.5 423.5 417.5 411.5 400.2 396.7 370.3 361.4 335.8 335.1 326.0 298.5 343.4 348.6 368.2 381.4 388.0 395.2 395.3 395.5
5. Buffalo 14 6. Ohio 12 7. Akron 12 8. Bowling Green 12 9. Miami 12 10. Temple 12 11. Toledo 12 12. Kent State 12 13. Northern Illinois 13 PASS DEFENSE G 1. Northern Illinois 13 2. Bowling Green 12 3. Miami 12 4. Ohio 12 5. Toledo 12 6. Ball State 14 7. Akron 12 8. Eastern Michigan 12 9. Kent State 12 11. Buffalo 14 12. Western Michigan 13 13. Central Michigan 13 PUNTING G	472 386 404 411 461 339 381 300 312 Att 338 354 297 356 347 454 356 298 344 410 465 449 475 No	306 228 232 274 265 187 229 165 176 Cmp 208 206 185 212 227 260 226 178 211 247 306 257 299	6 14 14 9 12 13 8 11 12 Int 6 15 6 12 10 16 9 8 10 11 11 8 8 13 8 8 14 15 16 17 18 18 18 18 18 18 18 18 18 18 18 18 18	64.8 59.1 57.4 66.7 57.5 55.2 60.1 55.0 56.4 Pet. 61.5 58.2 62.3 59.6 65.4 57.3 63.5 59.7 63.2 60.2 62.9 g/P 5	3326 2795 2778 2709 2615 2435 2254 2036 2130 Yds 2094 2170 2246 2292 2437 2873 2525 2547 2598 2665 3293 3313 3734	7.0 7.2 6.9 6.6 5.7 7.2 5.9 6.8 6.8 Avg 6.2 6.1 7.6 6.4 7.0 6.3 7.1 8.5 7.8 6.5 7.1 7.4 7.9	25 21 20 24 10 22 13 14 13 13 21 16 24 17 26 27 15 14 18 21 25 TB	237.6 232.9 231.5 225.8 217.9 202.9 187.8 169.7 163.8 Yds/G 161.1 180.8 187.2 191.0 203.1 205.2 210.4 212.2 216.5 222.1 235.2 254.8 287.2 Net/P	1. Ball State	2583 1738 1778 1519 2767 1982 1858 1542 1608 2226 1755 1297 1142 Rush 1786 1951 1891 2282 2140 1991 2144 1826 2500 2246 2422	3612 3767 3232 3831 2036 2778 3326 2795 2130 2254 2615 2435 Pass 2094 2170 2292 2873 2437 2437 2559 3313 2246 2525 3293	925 964 917 893 827 839 958 778 818 813 756 837 752 Plys 775 816 819 951 829 899 807 926 756 860 961	6195 5505 5010 5350 4803 4760 5184 4337 4356 4009 3912 3577 Yards 3880 4121 4185 4577 4656 4742 5139 4746 4771	6.7 5.7 5.5 6.0 5.8 5.7 5.4 5.3 4.7 4.8 Av ₁ 5.1 5.1 5.1 5.2 5.2 5.2 5.2 5.3 5.2 5.3 5.3 5.1 5.1 5.1 5.1 5.1 5.1 5.1 5.1 5.1 5.1	gg T 223 33 33 34 35 44 45 46 46 46 46 46 46	59 47 40 47 41 43 52 30 43 35 31 20 34 TD 6 5 8 8 3 6 4 6 6 0 0 0 0 6 6 9	442.5 423.5 417.5 411.5 400.2 396.7 370.3 361.4 359.8 335.1 334.1 326.0 298.5 343.4 348.6 381.4 388.0 395.2 395.3 395.5 397.6
5. Buffalo 14 6. Ohio 12 7. Akron 12 8. Bowling Green 12 9. Miami 12 10. Temple 12 11. Toledo 12 12. Kent State 12 13. Northern Illinois 13 PASS DEFENSE G 1. Northern Illinois 13 2. Bowling Green 12 3. Miami 12 4. Ohio 12 5. Toledo 12 6. Ball State 14 7. Akron 12 8. Eastern Michigan 12 9. Kent State 12 10. Temple 12 11. Buffalo 14 12. Western Michigan 13 13. Central Michigan 13 PUNTING G 1. Ball State 14	472 386 404 411 461 339 381 300 312 Att 338 354 297 356 298 334 410 465 449 475 No 46	306 228 232 274 265 187 229 165 176 Cmp 208 206 185 212 227 260 226 178 211 247 306 257 299	6 14 14 9 12 13 8 11 12 Int 6 15 6 10 11 8 10 11 8 11 8 10 11 13 8 8 10 10 10 10 10 10 10 10 10 10 10 10 10	64.8 59.1 57.4 66.7 57.5 55.2 60.2 65.8 57.2 62.9 Pct.	3326 2795 2778 2709 2615 2435 2254 2036 2130 Yds 2094 2170 2246 2292 2437 2873 2525 2547 2598 2665 3293 3313 3734 PR	7.0 7.2 6.9 6.6 5.7 7.2 5.9 6.8 6.8 Avg 6.2 6.1 7.6 6.3 7.1 8.5 7.8 6.5 7.1 7.4 7.9 Avg 2.7	25 21 20 24 10 22 21 31 14 13 13 21 16 24 17 26 27 15 14 18 21 25 TB 5	237.6 232.9 231.5 225.8 217.9 202.9 187.8 169.7 163.8 Yds/G 161.1 180.8 187.2 191.0 203.1 205.2 210.4 212.2 216.5 222.1 235.2 254.8 287.2 Net/P 37.7	1. Ball State	2583 1738 1778 1519 2767 1982 1858 1542 1608 2226 1755 1297 1142 Rush 1786 1951 1891 2282 2140 1991 2144 2500 2246 2422 2356	3612 3767 3232 3831 2036 2778 3326 2795 2709 2130 2254 2615 2435 Pass 2094 2170 2292 2873 2437 2665 2598 3233 2246 2525 3293 2547	925 964 917 893 827 839 958 778 818 813 756 837 752 Plys 775 816 819 951 829 899 807 926 756 860 961 748	6195 5505 5010 5350 4803 4760 5184 4337 4356 4009 3912 3577 Yards 3880 4121 4185 5155 4676 4742 5139 4746 4771 5715	6.7 5.7 5.5 6.0 5.8 5.7 5.4 5.6 5.3 4.7 4.8 4.7 5.0 5.1 5.1 5.1 5.2 5.2 5.2 5.2 5.2 5.2 5.2 5.2 5.2 5.2	g T 2 2 3 3 3 3 3 4 4 4 4 4 5 5 5 5 5	59 47 40 47 41 43 52 30 43 35 31 20 34 TD 6 5 8 8 3 6 6 6 0 0 0 6 9 9 5 5	442.5 423.5 417.5 411.5 400.2 396.7 370.3 361.4 359.8 335.1 334.1 326.0 298.5 343.4 348.6 368.2 381.4 388.0 395.2 395.3 395.5 397.6 408.2
5. Buffalo 14 6. Ohio 12 7. Akron 12 8. Bowling Green 12 9. Miami 12 10. Temple 12 11. Toledo 12 12. Kent State 12 13. Northern Illinois 13 PASS DEFENSE G 1. Northern Illinois 13 2. Bowling Green 12 3. Miami 12 4. Ohio 12 5. Toledo 12 6. Ball State 14 7. Akron 12 8. Eastern Michigan 12 9. Kent State 12 11. Buffalo 14 12. Western Michigan 13 13. Central Michigan 13 PUNTING G 1. Ball State 14 2. Miami 12	472 386 404 411 461 339 381 300 312 Att 338 354 297 356 298 334 410 465 449 475 No 46 52	306 228 232 274 265 187 229 165 176 Cmp 208 206 185 212 227 260 226 178 211 247 306 257 299 Yard 1956 2360	6 14 14 9 12 13 8 11 12 Int 6 15 6 12 10 11 8 10 11 8 11 8 10 11 8 8 10 11 10 10 10 10 10 10 10 10 10 10 10	64.8 59.1 57.4 66.7 57.5 55.2 60.1 55.0 56.4 Pct. 61.5 58.2 62.3 59.6 63.5 59.7 63.2 60.2 65.8 57.2 62.9 g/P 5	3326 2795 2778 2709 2615 2435 2254 2036 2130 Yds 2094 2170 2246 2292 2437 2873 2525 2547 2598 2665 3293 3313 3734 PR 123 328	7.0 7.2 6.9 6.6 5.7 7.2 5.9 6.8 6.8 Avg 6.2 6.1 7.6 6.4 7.0 6.3 7.1 8.5 7.8 6.5 7.1 7.4 7.9 Avg 2.7 6.3	25 21 20 24 10 22 23 13 14 13 21 16 24 17 26 27 15 14 18 21 25 TB 5 7	237.6 232.9 231.5 225.8 217.9 202.9 187.8 169.7 163.8 Yds/G 161.1 180.8 187.2 191.0 203.1 205.2 210.4 212.2 216.5 222.1 235.2 254.8 287.2 Net/P 37.7 36.4	1. Ball State	2583 1738 1778 1519 2767 1982 1858 1542 1608 2226 1755 1297 1142 Rush 1786 1951 1891 2282 2140 1991 2144 2500 2246 2422 2356	3612 3767 3232 3831 2036 2778 3326 2795 2709 2130 2254 2615 2435 Pass 2094 2170 2292 2873 2437 2665 2598 3233 2246 2525 3293 2547	925 964 917 893 827 839 958 778 818 813 756 837 752 Plys 775 816 819 951 829 899 807 926 756 860 961 748	6195 5505 5010 5350 4803 4760 5184 4337 4317 4356 4009 3912 3577 Yards 3880 4121 4183 5155 4577 4656 4742 45139 4746 4771 5715 4903	6.7 5.7 5.5 6.0 5.8 5.7 5.4 5.3 5.4 4.7 5.0 5.1 5.1 5.1 5.2 5.9 5.5 5.2 6.3 6.3 6.3 6.3 6.3 6.3 6.3 6.3 6.3 6.3	g T 2 2 3 3 3 3 3 4 4 4 4 4 5 5 5 5 5	59 47 40 47 41 43 52 30 43 35 31 20 34 TD 6 5 8 8 3 6 6 6 0 0 0 6 9 9 5 5	442.5 423.5 417.5 411.5 400.2 396.7 370.3 361.4 359.8 335.1 326.0 298.1 Yds/G 298.5 343.4 348.6 368.2 381.4 388.0 395.2 395.3 395.5 397.6 408.2 408.6
5. Buffalo 14 6. Ohio 12 7. Akron 12 8. Bowling Green 12 9. Miami 12 10. Temple 12 11. Toledo 12 12. Kent State 12 13. Northern Illinois 13 PASS DEFENSE G 1. Northern Illinois 13 2. Bowling Green 12 3. Miami 12 4. Ohio 12 5. Toledo 12 6. Ball State 14 7. Akron 12 8. Eastern Michigan 12 9. Kent State 12 10. Temple 12 11. Buffalo 14 12. Western Michigan 13 13. Central Michigan 13 14. Ball State 14 2. Miami 12 3. Toledo 12 4. Bowling Green 12 5. Central Michigan 13	472 386 404 411 461 339 381 300 312 Att 338 354 297 356 347 454 454 454 475 No 465 449 475 No 465 52 56	306 228 232 274 265 187 229 165 176 Cmp 208 206 185 212 227 260 226 178 211 247 306 257 299 • Yaro 2360 2103	6 14 14 9 12 13 8 11 12 Int 6 15 6 10 11 8 10 11 8 13 8 10 11 13 8 8 10 10 10 10 10 10 10 10 10 10 10 10 10	64.8 59.1 57.4 66.7 57.5 55.2 60.1 55.0 64.8 Fet. 61.5 58.2 62.3 59.6 65.4 57.2 60.2 65.8 57.2 62.9 g/P 5	3326 2795 2778 2709 2615 2435 2254 2036 2130 Yds 2094 2170 2246 2292 2437 2873 2525 2547 2598 2665 3293 3313 3734 PR 123 328 68	7.0 7.2 6.9 6.6 5.7 7.2 5.9 6.8 6.8 Avg 6.2 6.1 7.6 6.4 7.0 6.3 7.1 8.5 7.8 6.5 7.1 7.4 7.9 Avg 2.7 6.3 1.2	25 21 20 24 10 22 13 14 13 13 21 16 24 17 26 27 15 14 18 21 25 TB 5 7	237.6 232.9 231.5 225.8 217.9 202.9 187.8 169.7 163.8 Yds/G 161.1 180.8 187.2 191.0 203.1 205.2 210.4 212.2 216.5 222.1 235.2 254.8 287.2 Net/P 37.7 36.4 36.0	1. Ball State	2583 1738 1778 1519 2767 1982 1858 1542 1608 2226 1755 1297 1142 Rush 1786 1951 1891 2282 2140 1991 2144 2500 2246 2422 2356	3612 3767 3232 3831 2036 2778 3326 2795 2709 2130 2254 2615 2435 Pass 2094 2170 2292 2873 2437 2665 2598 3233 2246 2525 3293 2547	925 964 917 893 827 839 958 778 818 813 756 837 752 Plys 775 816 819 951 829 899 807 926 756 860 961 748	6195 5505 5010 5350 4803 4760 5184 4337 4317 4356 4009 3912 3577 Yards 3880 4121 4183 5155 4577 4656 4742 45139 4746 4771 5715 4903	6.7 5.7 5.5 6.0 5.8 5.7 5.4 5.3 5.4 4.7 5.0 5.1 5.1 5.1 5.2 5.9 5.5 5.2 6.3 6.3 6.3 6.3 6.3 6.3 6.3 6.3 6.3 6.3	g T 2 2 3 3 3 3 3 4 4 4 4 4 5 5 5 5 5	59 47 40 47 41 43 52 30 43 35 31 20 34 TD 6 5 8 8 3 6 6 6 0 0 0 6 9 9 5 5	442.5 423.5 417.5 411.5 400.2 396.7 370.3 361.4 359.8 335.1 326.0 298.1 Yds/G 298.5 343.4 348.6 368.2 381.4 388.0 395.2 395.3 395.5 397.6 408.2 408.6
5. Buffalo 14 6. Ohio 12 7. Akron 12 8. Bowling Green 12 9. Miami 12 10. Temple 12 11. Toledo 12 12. Kent State 12 13. Northern Illinois 13 PASS DEFENSE G 1. Northern Illinois 13 2. Bowling Green 12 3. Miami 12 4. Ohio 12 5. Toledo 12 6. Ball State 14 7. Akron 12 8. Eastern Michigan 12 9. Kent State 12 11. Buffalo 14 12. Western Michigan 13 13. Central Michigan 13 13. Toledo 6 1. Ball State 14 2. Miami 12 3. Toledo 12 4. Bowling Green 12	472 386 404 411 461 339 381 300 312 Att 338 354 297 356 347 454 454 454 475 No 465 449 475 No 652 56 49	306 228 232 274 265 187 229 165 176 Cmp 208 206 185 212 227 260 226 178 211 247 306 257 299 • Yard 2360 2103 1938	6 14 14 9 12 13 8 11 12 Int 6 15 6 12 10 11 8 13 8 13 8 14 15 16 9 17 18 18 18 18 18 18 18 18 18 18 18 18 18	64.8 59.1 57.4 66.7 57.5 55.2 60.1 55.0 56.4 Pct. 61.5 58.2 62.3 59.6 65.4 57.2 60.2 65.8 57.2 60.2 65.8 57.2 62.9	3326 2795 2778 2709 2615 2435 2254 2036 2130 Yds 2094 2170 2246 2292 2437 2873 2525 2547 2598 2665 3293 3313 3734 PR 123 328 68 104	7.0 7.2 6.9 6.6 5.7 7.2 5.9 6.8 6.8 Avg 6.2 6.1 7.6 6.4 7.0 6.3 7.1 8.5 7.8 6.5 7.1 7.4 7.9 Avg 2.7 6.3 1.2 2.1	25 21 20 24 10 22 13 14 13 21 16 24 17 26 27 15 14 18 21 25 TB 5 7	237.6 232.9 231.5 225.8 217.9 202.9 187.8 169.7 163.8 Yds/G 161.1 180.8 187.2 191.0 203.1 205.2 210.4 212.2 216.5 222.1 235.2 254.8 287.2 Net/P 37.7 36.4 36.0 35.8	1. Ball State	2583 1738 1778 1519 2767 1982 1858 1542 1608 2226 1755 1297 1142 Rush 1786 1951 1891 2282 2140 1991 2144 2500 2246 2422 2356	3612 3767 3232 3831 2036 2778 3326 2795 2709 2130 2254 2615 2435 Pass 2094 2170 2292 2873 2437 2665 2598 3233 2246 2525 3293 2547	925 964 917 893 827 839 958 778 818 813 756 837 752 Plys 775 816 819 951 829 899 807 926 756 860 961 748	6195 5505 5010 5350 4803 4760 5184 4337 4317 4356 4009 3912 3577 Yards 3880 4121 4183 5155 4577 4656 4742 45139 4746 4771 5715 4903	6.7 5.7 5.5 6.0 5.8 5.7 5.4 5.3 5.4 4.7 5.0 5.1 5.1 5.1 5.2 5.9 5.5 5.2 6.3 6.3 6.3 6.3 6.3 6.3 6.3 6.3 6.3 6.3	g T 2 2 3 3 3 3 3 4 4 4 4 4 5 5 5 5 5	59 47 40 47 41 43 52 30 43 35 31 20 34 TD 6 5 8 8 3 6 6 6 0 0 0 6 9 9 5 5	442.5 423.5 417.5 411.5 400.2 396.7 370.3 361.4 359.8 335.1 326.0 298.1 Yds/G 298.5 343.4 348.6 368.2 381.4 388.0 395.2 395.3 395.5 397.6 408.2 408.6
5. Buffalo 14 6. Ohio 12 7. Akron 12 8. Bowling Green 12 9. Miami 12 10. Temple 12 11. Toledo 12 12. Kent State 12 13. Northern Illinois 13 PASS DEFENSE G 1. Northern Illinois 13 2. Bowling Green 12 3. Miami 12 4. Ohio 12 5. Toledo 12 6. Ball State 14 7. Akron 12 8. Eastern Michigan 12 9. Kent State 12 10. Temple 12 11. Buffalo 14 12. Western Michigan 13 13. Central Michigan 13 14. Miami 12 3. Toledo 12 4. Bowling Green 12 5. Central Michigan 13 6. Kent State 12 7. Northern Illinois 13	472 386 404 411 461 339 381 300 312 Att 338 354 297 356 347 454 356 49 475 No 46 52 56 49 54 51 47	306 228 232 274 265 187 229 165 176 Cmp 208 206 185 212 227 260 226 178 211 247 306 257 299 Yard 2360 2103 2103 2118 2118 2119 2118 2119 2119 2119 2119	6 14 14 9 12 13 8 11 12 Int 6 15 6 12 10 16 9 8 10 11 8 13 8 13 8 42 45 45 37 39 6 39 6 38 38 38	64.8 59.1 57.4 66.7 57.5 55.2 60.1 55.0 56.4 Pct. 61.5 58.2 62.3 59.6 65.4 57.3 63.5 63.2 65.8 57.2 66.2 62.9 Pct. 61.5 58.2 62.9 Pct. 61.5 58.2 62.9 Pct. 61.5 58.2 62.9 Pct. 61.5 58.2 62.9 Pct. 62.9 Pct. 62.9 Pct. 63.2 62.9 Pct. 64.6 65.8 57.2 62.9	3326 2795 2778 2709 2615 2435 2254 2036 2130 Yds 2094 2170 2246 2292 2437 2873 2525 2547 2598 2665 3293 3313 3734 PR 123 328 68 104 132 175 150	7.0 7.2 6.9 6.6 5.7 7.2 5.9 6.8 6.8 Avg 6.2 6.1 7.6 6.4 7.0 6.3 7.1 7.4 7.9 Avg 2.7 6.3 1.2 2.1 2.4 3.4 3.2	25 21 20 24 10 22 13 14 13 13 21 16 24 17 26 27 15 14 18 21 25 TB 5 7 7	237.6 232.9 231.5 225.8 217.9 202.9 187.8 169.7 163.8 Yds/G 161.1 180.8 187.2 191.0 203.1 205.2 210.4 212.2 216.5 222.1 235.2 254.8 287.2 Net/P 37.7 36.4 36.0 35.8 34.6 33.7 33.6	1. Ball State	2583 1738 1778 1519 2767 1982 1858 1542 1608 2226 1755 1297 1142 Rush 1786 1951 1891 2282 2140 1991 2144 2500 2246 2422 2356	3612 3767 3232 3831 2036 2778 3326 2795 2709 2130 2254 2615 2435 Pass 2094 2170 2292 2873 2437 2665 2598 3233 2246 2525 3293 2547	925 964 917 893 827 839 958 778 818 813 756 837 752 Plys 775 816 819 951 829 899 807 926 756 860 961 748	6195 5505 5010 5350 4803 4760 5184 4337 4317 4356 4009 3912 3577 Yards 3880 4121 4183 5155 4577 4656 4742 45139 4746 4771 5715 4903	6.7 5.7 5.5 6.0 5.8 5.7 5.4 5.3 5.4 4.7 5.0 5.1 5.1 5.1 5.2 5.9 5.5 5.2 6.3 6.3 6.3 6.3 6.3 6.3 6.3 6.3 6.3 6.3	g T 2 2 3 3 3 3 3 4 4 4 4 4 5 5 5 5 5	59 47 40 47 41 43 52 30 43 35 31 20 34 TD 6 5 8 8 3 6 6 6 0 0 0 6 9 9 5 5	442.5 423.5 417.5 411.5 400.2 396.7 370.3 361.4 359.8 335.1 326.0 298.1 Yds/G 298.5 343.4 348.6 368.2 381.4 388.0 395.2 395.3 395.5 397.6 408.2 408.6
5. Buffalo 14 6. Ohio 12 7. Akron 12 8. Bowling Green 12 9. Miami 12 10. Temple 12 11. Toledo 12 12. Kent State 12 13. Northern Illinois 13 PASS DEFENSE G 1. Northern Illinois 13 2. Bowling Green 12 3. Miami 12 4. Ohio 12 5. Toledo 12 6. Ball State 14 7. Akron 12 9. Kent State 12 10. Temple 12 11. Buffalo 14 12. Western Michigan 13 13. Central Michigan 13 14. Miami 12 25. Central Michigan 13 6. Kent State 12	472 386 404 411 461 339 381 300 312 Att 338 354 297 356 347 454 356 49 475 No 46 52 54 49 47 54 54 54 66	306 228 232 274 265 187 229 165 176 Cmp 208 206 185 212 227 260 226 178 211 247 306 257 299 • Yard 1956 2360 2103 1938 2118 1956	6 14 14 9 12 13 8 11 12 Int 6 15 6 12 10 16 9 8 10 11 8 13 8 14 45.6 42.0 45.6 37.0 45.6 37.0 45.6 37.0 45.6 37.0 45.0 46.0 47 48 48 49 40 40 40 40 40 40 40 40 40 40 40 40 40	64.8 59.1 57.4 66.7 57.5 55.2 60.1 55.0 56.4 Pct. 61.5 58.2 62.3 59.6 65.4 57.3 63.5 59.7 63.2 65.8 57.2 62.9 pcf. 66.6 62.9 pcf. 66.6 62.9 pcf. 67.0 68.0 68.0 68.0 68.0 68.0 68.0 68.0 68	3326 2795 2778 2709 2615 2435 2254 2036 2130 Yds 2094 2170 2246 2292 2437 2873 2525 2547 2598 2665 3293 3313 3734 PR 123 328 68 104 132 175	7.0 7.2 6.9 6.6 5.7 7.2 5.9 6.8 6.8 Avg 6.2 6.1 7.6 6.4 7.0 6.3 7.1 7.4 7.9 Avg 2.7 Avg 2.7 3.4 3.4	25 21 20 24 10 22 13 14 13 13 21 16 24 17 26 27 15 14 18 21 25 TB 5 7 1 1 4 6 3 3 3 3 7	237.6 232.9 231.5 225.8 217.9 202.9 187.8 169.7 163.8 Yds/G 161.1 180.8 187.2 191.0 203.1 205.2 210.4 212.2 216.5 222.1 235.2 254.8 287.2 Net/P 37.7 36.4 36.0 35.8 34.6 33.7	1. Ball State	2583 1738 1778 1519 2767 1982 1858 1542 1608 2226 1755 1297 1142 Rush 1786 1951 1891 2282 2140 1991 2144 2500 2246 2422 2356	3612 3767 3232 3831 2036 2778 3326 2795 2709 2130 2254 2615 2435 Pass 2094 2170 2292 2873 2437 2665 2598 3233 2246 2525 3293 2547	925 964 917 893 827 839 958 778 818 813 756 837 752 Plys 775 816 819 951 829 899 807 926 756 860 961 748	6195 5505 5010 5350 4803 4760 5184 4337 4317 4356 4009 3912 3577 Yards 3880 4121 4183 5155 4577 4656 4742 45139 4746 4771 5715 4903	6.7 5.7 5.5 6.0 5.8 5.7 5.4 5.3 5.4 4.7 5.0 5.1 5.1 5.1 5.2 5.9 5.5 5.2 6.3 6.3 6.3 6.3 6.3 6.3 6.3 6.3 6.3 6.3	g T 2 2 3 3 3 3 3 4 4 4 4 4 5 5 5 5 5	59 47 40 47 41 43 52 30 43 35 31 20 34 TD 6 5 8 8 3 6 6 6 0 0 0 6 9 9 5 5	442.5 423.5 417.5 411.5 400.2 396.7 370.3 361.4 359.8 335.1 326.0 298.1 Yds/G 298.5 343.4 348.6 368.2 381.4 388.0 395.2 395.3 395.5 397.6 408.2 408.6

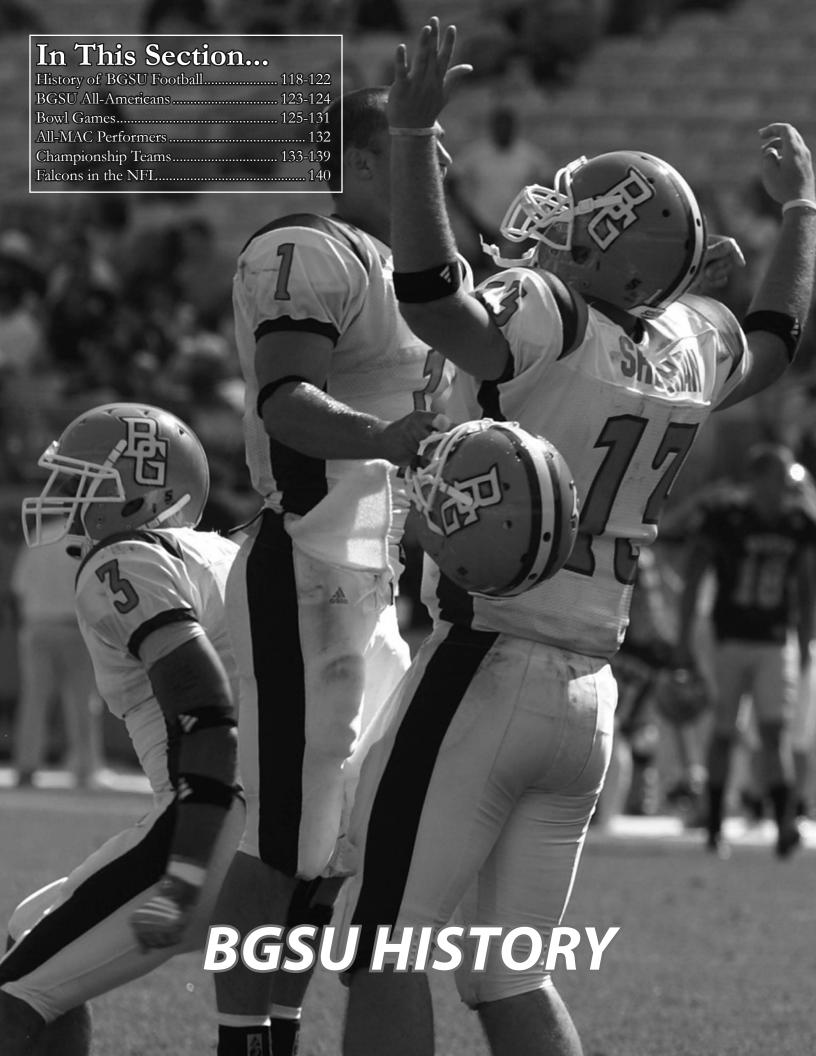
-115-




2008 REVIEW • MAC INDIVIDUAL STATS

RUSHINGG	Att	Yds	Avg	TD	Long	Yds/G
			_		_	
1. LEWIS, MiQuale, BSU14	322	1736	5.4	22	64	124.0
2. EDELMAN, Julian, KSU	215	1370	6.4	13	58	114.2
3. STARKS, James, UB	272	1333	4.9	16	66	111.1
4. KENNEDY, Dennis, UA 12	239	1321	5.5	17	73	110.1
5. JARVIS, Eugene, KSU 9	165	801	4.9	9	50	89.0
6. WEST, Brandon, WMU12	204	1026	5.0	8	51	85.5
7. WILLIAMS, Morgan, UT12	169	1010	6.0	6	86	84.2
8. COLLINS, DaJuane, UT10	127	700	5.5	5	49	70.0
9. MERRIWEATHER, T, MIA 10	140	547	3.9	4	24	54.7
10.HARNISH, Chand, NIU10	118	539	4.6	4	32	53.9
PASSING AVG/GAME G	Att	Cmp	Int Po	t Yd	ls TD	Avg/G
		-				O.
1. HILLER, Tim, WMU13	522	339	10 64			286.5
2. DAVIS, Nate, BSU14	401	258	8 64	.3 35	91 26	256.5
3. LeFEVOUR, Dan, CMU11	376	251	6 66	.8 27	84 21	253.1
	417					
4. SCHMITT, Andy, EMU11		261				240.4
5. WILLY, Drew, UB14	468	304	6 65	.0 33	04 25	236.0
6. JACQUEMAIN, C, UA12	399	231	14 57	.9 27	48 20	229.0
7. SHEEHAN, Tyler, BG12	400	267	9 66		10 20	217.5
8. DiMICHELE, Adam, TU 9	231	134	6 58	.0 19	11 18	212.3
9. JACKSON, Boo, OU12	306	185	12 60	.5 23	55 19	196.2
10.OPELT, Aaron, UT12	376	225	7 59	.8 21	76 12	181.3
TOTAL OFFENSEG	Rush	1 Pass	Play	s Total	l Yds/C	3
1. LeFEVOUR, Dan, CMU11	592	2784	544	3376	306.9	
2. HILLER, Tim, WMU13	2		560		286.7	
3. DAVIS, Nate, BSU14	312	3591	467	3903	278.8	
4. EDELMAN, Julian, KSU12	1370	1820	490	3190	265.8	
7.5						
5. SCHMITT, Andy, EMU11	171	2644	474	2815	255.9	
6. SHEEHAN, Tyler, BG12	237	2610	505	2847	237.2	
7. JACQUEMAIN, C, UA 12	46	2748	454	2794	232.8	
8. WILLY, Drew, UB14	-115	3304	533	3189	227.8	
9. JACKSON, Boo, OU12	333	2355	406	2688	224.0	
					444.0	
10.DiMICHELE, Adam, TU	91	1911	292		222.4	
10.DiMICHELE, Adam, TU 9	91	1911	292	2002	222.4	. D. / G
				2002	222.4	C Rec/G
10.DiMICHELE, Adam, TU 9 RECEPTIONS/GAMEG	91 Rec	1911 Yds	292 TD	2002 Long	222.4 Avg/C	
10.DiMICHELE, Adam, TU	91 Rec 104	1911 Yds 1276	292 TD 7	2002 Long 50	222.4 Avg/C 12.3	8.00
10.DiMICHELE, Adam, TU	91 Rec 104 104	1911 Yds 1276 1402	292 TD 7 13	2002 Long 50 68	222.4 Avg/C 12.3 13.5	8.00 7.43
10.DiMICHELE, Adam, TU	91 Rec 104	1911 Yds 1276	292 TD 7	2002 Long 50	222.4 Avg/C 12.3	8.00
10.DiMICHELE, Adam, TU	91 Rec 104 104 88	1911 Yds 1276 1402 943	292 TD 7 13	2002 Long 50 68 42	222.4 Avg/C 12.3 13.5 10.7	8.00 7.43 7.33
10.DiMICHELE, Adam, TU	91 Rec 104 104 88 93	1911 Yds 1276 1402 943 998	292 TD 7 13 3 7	2002 Long 50 68 42 93	222.4 Avg/C 12.3 13.5 10.7 10.7	8.00 7.43 7.33 7.15
10.DiMICHELE, Adam, TU	91 Rec 104 104 88 93 78	1911 Yds 1276 1402 943 998 779	292 TD 7 13 3 7	2002 Long 50 68 42 93 39	222.4 Avg/C 12.3 13.5 10.7 10.7 10.0	8.00 7.43 7.33 7.15 6.50
10.DiMICHELE, Adam, TU	91 Rec 104 104 88 93	1911 Yds 1276 1402 943 998	292 TD 7 13 3 7	2002 Long 50 68 42 93	222.4 Avg/C 12.3 13.5 10.7 10.7	8.00 7.43 7.33 7.15
10.DiMICHELE, Adam, TU	91 Rec 104 104 88 93 78 75	1911 Yds 1276 1402 943 998 779 760	292 TD 7 13 3 7 1 6	2002 Long 50 68 42 93 39 53	222.4 Avg/C 12.3 13.5 10.7 10.7 10.0 10.1	8.00 7.43 7.33 7.15 6.50 6.25
10.DiMICHELE, Adam, TU	91 Rec 104 104 88 93 78 75	1911 Yds 1276 1402 943 998 779 760 781	292 TD 7 13 3 7 1 6 8	2002 Long 50 68 42 93 39 53 45	222.4 Avg/C 12.3 13.5 10.7 10.7 10.0 10.1 11.0	8.00 7.43 7.33 7.15 6.50 6.25 5.92
10.DiMICHELE, Adam, TU	91 Rec 104 104 88 93 78 75 71 64	1911 Yds 1276 1402 943 998 779 760 781 785	292 TD 7 13 3 7 1 6 8 4	2002 Long 50 68 42 93 39 53 45 60	222.4 Avg/C 12.3 13.5 10.7 10.7 10.0 10.1 11.0 12.3	8.00 7.43 7.33 7.15 6.50 6.25 5.92 5.33
10.DiMICHELE, Adam, TU	91 Rec 104 104 88 93 78 75	1911 Yds 1276 1402 943 998 779 760 781	292 TD 7 13 3 7 1 6 8	2002 Long 50 68 42 93 39 53 45	222.4 Avg/C 12.3 13.5 10.7 10.7 10.0 10.1 11.0	8.00 7.43 7.33 7.15 6.50 6.25 5.92
10.DiMICHELE, Adam, TU	91 Rec 104 104 88 93 78 75 71 64	1911 Yds 1276 1402 943 998 779 760 781 785	292 TD 7 13 3 7 1 6 8 4 6	2002 Long 50 68 42 93 39 53 45 60	222.4 Avg/C 12.3 13.5 10.7 10.7 10.0 10.1 11.0 12.3	8.00 7.43 7.33 7.15 6.50 6.25 5.92 5.33
10.DiMICHELE, Adam, TU	91 Rec 104 104 88 93 78 75 71 64 63	1911 Yds 1276 1402 943 998 779 760 781 785 865	292 TD 7 13 3 7 1 6 8 4 6	2002 Long 50 68 42 93 39 53 45 60 44 50	222.4 Avg/C 12.3 13.5 10.7 10.0 10.1 11.0 12.3 13.7 12.1	8.00 7.43 7.33 7.15 6.50 6.25 5.92 5.33 5.25 4.92
10.DiMICHELE, Adam, TU	91 Rec 104 104 88 93 78 75 71 64 63	1911 Yds 1276 1402 943 998 779 760 781 785 865	292 TD 7 13 3 7 1 6 8 4 6	2002 Long 50 68 42 93 39 53 45 60 44 50	222.4 Avg/C 12.3 13.5 10.7 10.0 10.1 11.0 12.3 13.7 12.1	8.00 7.43 7.33 7.15 6.50 6.25 5.92 5.33 5.25 4.92
10.DiMICHELE, Adam, TU	91 Rec 104 104 88 93 78 75 71 64 63 59 Rec	1911 Yds 1276 1402 943 998 779 760 781 785 865 712	292 TD 7 13 3 7 1 6 8 4 6 6 TD	2002 Long 50 68 42 93 39 53 45 60 44 50 Long	222.4 Avg/C 12.3 13.5 10.7 10.7 10.0 10.1 11.0 12.3 13.7 12.1 Avg/C	8.00 7.43 7.33 7.15 6.50 6.25 5.92 5.33 5.25 4.92
10.DiMICHELE, Adam, TU	91 Rec 104 104 88 93 78 75 71 64 63 59 Rec 104	1911 Yds 1276 1402 943 998 779 760 781 785 865 712 Yds 1402	292 TD 7 13 3 7 1 6 8 4 6 6 TD 13	2002 Long 50 68 42 93 39 53 45 60 44 50 Long 68	222.4 3 Avg/C 12.3 13.5 10.7 10.0 10.1 11.0 12.3 13.7 12.1 3 Avg/C 13.5	8.00 7.43 7.33 7.15 6.50 6.25 5.92 5.33 5.25 4.92 CYds/G
10.DiMICHELE, Adam, TU	91 Rec 104 104 88 93 78 75 71 64 63 59 Rec	1911 Yds 1276 1402 943 998 779 760 781 785 865 712	292 TD 7 13 3 7 1 6 8 4 6 6 TD	2002 Long 50 68 42 93 39 53 45 60 44 50 Long	222.4 Avg/C 12.3 13.5 10.7 10.7 10.0 10.1 11.0 12.3 13.7 12.1 Avg/C	8.00 7.43 7.33 7.15 6.50 6.25 5.92 5.33 5.25 4.92
10.DiMICHELE, Adam, TU	91 Rec 104 104 88 93 78 75 71 64 63 59 Rec 104	1911 Yds 1276 1402 943 998 779 760 781 785 865 712 Yds 1402 1276	292 TD 7 13 3 7 1 6 8 4 6 6 TD 13	2002 Long 50 68 42 93 39 53 45 60 44 50 Long 68	222.4 3 Avg/C 12.3 13.5 10.7 10.0 10.1 11.0 12.3 13.7 12.1 3 Avg/C 13.5 12.3	8.00 7.43 7.33 7.15 6.50 6.25 5.92 5.33 5.25 4.92 CYds/G 100.1 98.2
10.DiMICHELE, Adam, TU	91 Rec 104 104 88 93 78 75 71 64 63 59 Rec 104 104 88	1911 Yds 1276 1402 943 998 779 760 781 785 865 712 Yds 1402 1276 943	292 TD 7 13 3 7 1 6 8 4 6 6 TD 13 7 3	2002 Long 50 68 42 93 39 53 45 60 44 50 Long 68 50 42	222.4 2 Avg/C 12.3 13.5 10.7 10.0 10.1 11.0 12.3 13.7 12.1 2 Avg/C 13.5 12.3 10.7	8.00 7.43 7.33 7.15 6.50 6.25 5.92 5.33 5.25 4.92 CYds/G 100.1 98.2 78.6
10.DiMICHELE, Adam, TU	91 Rec 104 104 88 93 78 75 71 64 63 59 Rec 104 104 88 93	1911 Yds 1276 1402 943 998 779 760 781 785 865 712 Yds 1402 1276 943 998	292 TD 7 13 3 7 1 6 8 4 6 6 TD 13 7 3 7	2002 Long 50 68 42 93 39 53 45 60 44 50 Long 68 50 42 93	222.4 (Avg/C 12.3 13.5 10.7 10.0 10.1 11.0 12.3 13.7 12.1 (Avg/C 13.5 12.3 10.7 10.7 10.7 10.7	8.00 7.43 7.33 7.15 6.50 6.25 5.92 5.33 5.25 4.92 CYds/G 100.1 98.2 78.6 76.8
10.DiMICHELE, Adam, TU	91 Rec 104 104 88 93 78 75 71 64 63 59 Rec 104 104 88	1911 Yds 1276 1402 943 998 779 760 781 785 865 712 Yds 1402 1276 943	292 TD 7 13 3 7 1 6 8 4 6 6 TD 13 7 3	2002 Long 50 68 42 93 39 53 45 60 44 50 Long 68 50 42	222.4 2 Avg/C 12.3 13.5 10.7 10.0 10.1 11.0 12.3 13.7 12.1 2 Avg/C 13.5 12.3 10.7	8.00 7.43 7.33 7.15 6.50 6.25 5.92 5.33 5.25 4.92 CYds/G 100.1 98.2 78.6
10.DiMICHELE, Adam, TU	91 Rec 104 104 88 93 78 75 71 64 63 59 Rec 104 104 88 93	1911 Yds 1276 1402 943 998 779 760 781 785 865 712 Yds 1402 1276 943 998	292 TD 7 13 3 7 1 6 8 4 6 6 TD 13 7 3 7	2002 Long 50 68 42 93 39 53 45 60 44 50 Long 68 50 42 93 44	222.4 2 Avg/C 12.3 13.5 10.7 10.0 10.1 11.0 12.3 13.7 12.1 2 Avg/C 13.5 10.7 10.0 10.1 11.0 12.3 13.7 12.1	8.00 7.43 7.33 7.15 6.50 6.25 5.92 5.33 5.25 4.92 CYds/G 100.1 98.2 78.6 76.8
10.DiMICHELE, Adam, TU	91 Rec 104 104 88 93 75 71 64 63 59 Rec 104 104 88 83 63 64	Yds 1276 1402 943 998 779 760 781 785 865 712 Yds 1402 1276 943 998 865 785	292 TD 7 13 3 7 1 6 8 4 6 6 TD 13 7 3 7 6 4	2002 Long 50 68 42 93 39 53 45 60 44 50 Long 68 50 42 93 44 60	222.4 2 Avg/C 12.3 13.5 10.7 10.0 10.1 11.0 12.3 13.7 12.1 2 Avg/C 13.5 10.7 10.0 10.1 11.0 12.3 13.7 12.1	8.00 7.43 7.33 7.15 6.50 6.25 5.92 5.33 5.25 4.92 CYds/G 100.1 98.2 78.6 76.8 72.1 65.4
10.DiMICHELE, Adam, TU	91 Rec 104 104 88 93 78 75 71 64 63 59 Rec 104 104 88 93 63 64 71	Yds 1276 1402 943 998 779 760 781 785 865 712 Yds 1402 1276 943 998 865 785	292 TD 7 13 3 7 1 6 8 4 6 6 TD 13 7 6 4 8	2002 Long 50 68 42 93 39 53 45 60 44 50 Long 68 42 93 44 60 45	222.4 (Avg/C 12.3 13.5 10.7 10.0 10.1 11.0 12.3 13.7 12.1 (Avg/C 13.5 12.3 10.7 10.7 13.7 12.3 11.0	8.00 7.43 7.33 7.15 6.50 6.25 5.92 5.33 5.25 4.92 CYds/G 100.1 98.2 78.6 76.8 72.1 65.4 65.1
10.DiMICHELE, Adam, TU	91 Rec 104 104 88 93 75 71 64 63 59 Rec 104 104 88 83 63 64	Yds 1276 1402 943 998 779 760 781 785 865 712 Yds 1402 1276 943 998 865 785	292 TD 7 13 3 7 1 6 8 4 6 6 TD 13 7 3 7 6 4	2002 Long 50 68 42 93 39 53 45 60 44 50 Long 68 50 42 93 44 60	222.4 2 Avg/C 12.3 13.5 10.7 10.0 10.1 11.0 12.3 13.7 12.1 2 Avg/C 13.5 10.7 10.0 10.1 11.0 12.3 13.7 12.1	8.00 7.43 7.33 7.15 6.50 6.25 5.92 5.33 5.25 4.92 CYds/G 100.1 98.2 78.6 76.8 72.1 65.4
10.DiMICHELE, Adam, TU	91 Rec 104 88 93 75 71 64 63 59 Rec 104 104 88 93 63 64 71 78	Yds 1276 1402 943 998 779 7600 781 785 865 712 Yds 1402 1276 943 998 865 785 781	292 TD 7 13 3 7 1 6 8 4 6 6 TD 13 7 6 4 8 1	2002 Long 50 68 42 93 39 55 45 60 44 50 Long 68 42 93 44 60 45 39	222.4 2 Avg/C 12.3 13.5 10.7 10.0 10.1 11.0 12.3 13.7 12.1 2 Avg/C 13.5 10.7 10.7 13.5 10.7 10.7 10.7 10.7 10.7 10.7 10.7	8.00 7.43 7.33 7.15 6.50 6.25 5.92 5.33 5.25 4.92 CYds/G 100.1 98.2 78.6 76.8 72.1 65.4 65.1 64.9
10.DiMICHELE, Adam, TU	91 Rec 104 88 93 75 71 64 63 59 Rec 104 104 88 93 63 64 71 78 75	Yds 1276 1402 943 998 779 7600 781 785 865 712 Yds 1402 1276 943 998 865 781 779	292 TD 7 13 3 7 1 6 8 4 6 6 TD 13 7 6 4 8 1 6	2002 Long 50 68 42 93 39 45 60 44 50 Long 68 80 42 93 44 60 45 39 53	222.4 2 Avg/C 12.3 13.5 10.7 10.0 10.1 11.0 12.3 13.7 12.1 2 Avg/C 13.5 10.7 10.7 10.0 10.1 11.0 10.1 10.1 10.1 10.1 10.1 10.1 10.1	8.00 7.43 7.33 7.15 6.50 6.25 5.92 5.33 5.25 4.92 CYds/G 100.1 98.2 78.6 76.8 72.1 65.4 65.1 64.9 63.3
10.DiMICHELE, Adam, TU	91 Rec 104 88 93 75 71 64 63 59 Rec 104 104 88 93 63 64 71 78	Yds 1276 1402 943 998 779 7600 781 785 865 712 Yds 1402 1276 943 998 865 785 781	292 TD 7 13 3 7 1 6 8 4 6 6 TD 13 7 6 4 8 1	2002 Long 50 68 42 93 39 55 45 60 44 50 Long 68 42 93 44 60 45 39	222.4 2 Avg/C 12.3 13.5 10.7 10.0 10.1 11.0 12.3 13.7 12.1 2 Avg/C 13.5 10.7 10.7 13.5 10.7 10.7 10.7 10.7 10.7 10.7 10.7	8.00 7.43 7.33 7.15 6.50 6.25 5.92 5.33 5.25 4.92 CYds/G 100.1 98.2 78.6 76.8 72.1 65.4 65.1 64.9
10.DiMICHELE, Adam, TU	91 Rec 104 88 93 78 75 71 64 63 59 Rec 104 104 88 93 63 64 71 78 75 47	Yds 1276 1402 943 998 779 760 781 785 865 712 Yds 1402 1276 943 998 865 785 781 779 760 678	292 TD 7 13 3 7 1 6 8 4 6 6 TD 13 7 6 4 8 1 6 7	2002 Long 50 68 42 93 39 45 60 44 50 Long 68 50 42 93 44 44 50 53 49	222.4 2 Avg/C 12.3 13.5 10.7 10.0 10.1 11.0 12.3 13.7 12.1 2 Avg/C 13.5 10.7 10.7 10.7 10.1 14.4	8.00 7.43 7.33 7.15 6.50 6.25 5.92 5.33 5.25 4.92 CYds/G 100.1 98.2 78.6 76.8 72.1 65.4 65.1 64.9 63.3 61.6
10.DiMICHELE, Adam, TU	91 Rec 104 88 93 78 75 71 64 63 59 Rec 104 104 88 93 63 64 71 78 75 47	1911 Yds 1276 1402 943 998 779 760 781 1402 1276 943 998 865 785 781 779 760 678	292 TD 7 13 3 7 1 6 8 4 6 6 TD 13 7 3 7 6 4 8 1 6 7 PR	2002 Long 50 68 42 93 39 53 45 60 44 50 Long 68 50 42 93 44 60 45 39 53 49 KR	222.4 2 Avg/C 12.3 13.5 10.7 10.0 10.1 11.0 12.3 13.7 12.1 2 Avg/C 13.5 10.7 10.7 10.0 10.1 14.4 Yds	8.00 7.43 7.33 7.15 6.50 6.25 5.92 5.33 5.25 4.92 CYds/G 100.1 98.2 78.6 76.8 72.1 65.4 65.1 64.9 63.3 61.6 Avg/G
10.DiMICHELE, Adam, TU	91 Rec 104 88 93 78 75 71 64 63 59 Rec 104 104 88 93 63 64 71 78 75 47	Yds 1276 1402 943 998 779 760 781 785 865 712 Yds 1402 1276 943 998 865 785 781 779 760 678	292 TD 7 13 3 7 1 6 8 4 6 6 TD 13 7 6 4 8 1 6 7	2002 Long 50 68 42 93 39 45 60 44 50 Long 68 50 42 93 44 44 50 53 49	222.4 2 Avg/C 12.3 13.5 10.7 10.0 10.1 11.0 12.3 13.7 12.1 2 Avg/C 13.5 10.7 10.7 10.7 10.1 14.4	8.00 7.43 7.33 7.15 6.50 6.25 5.92 5.33 5.25 4.92 CYds/G 100.1 98.2 78.6 76.8 72.1 65.4 65.1 64.9 63.3 61.6
10.DiMICHELE, Adam, TU	91 Rec 104 104 88 93 75 71 64 63 59 Rec 104 104 88 93 63 64 71 78 75 47 Rush	1911 Yds 1276 1402 943 998 779 760 781 785 865 712 Yds 1402 1276 943 998 865 785 781 779 760 678 Rev 998	292 TD 7 13 3 7 1 6 8 4 6 6 TD 13 7 6 4 8 1 6 7 PR 410	2002 Long 50 68 42 93 39 53 45 60 44 50 Long 68 50 42 93 44 60 45 39 53 49 KR 791	222.4 (Avg/C 12.3 13.5 10.7 10.0 10.1 11.0 12.3 13.7 12.1 (Avg/C 13.5 12.3 10.7 10.7 13.7 12.3 11.0 10.0 10.1 14.4 Yds 2315	8.00 7.43 7.33 7.15 6.50 6.25 5.92 5.33 5.25 4.92 CYds/G 100.1 98.2 78.6 76.8 72.1 65.4 65.1 64.9 63.3 61.6 Avg/G 178.1
10.DiMICHELE, Adam, TU	91 Rec 104 104 88 93 75 71 64 63 59 Rec 104 104 88 93 63 64 71 78 75 47 Rush 116 1026	1911 Yds 1276 1402 943 998 779 760 781 785 865 712 Yds 1402 1276 943 998 865 781 779 760 678 Rev 998 280	292 TD 7 13 3 7 1 6 8 4 6 6 TD 13 7 6 4 8 1 6 7 PR 410 0	2002 Long 50 68 42 93 39 53 45 60 44 50 Long 68 42 93 44 60 45 39 53 49 KR 791 637	222.4 (Avg/C 12.3 13.5 10.7 10.0 10.1 11.0 12.3 13.7 12.1 (Avg/C 13.5 10.7 10.7 13.7 12.3 10.7 10.7 13.7 12.3 11.0 10.0 10.1 14.4 Yds 2315 1943	8.00 7.43 7.33 7.15 6.50 6.25 5.92 5.33 5.25 4.92 CYds/G 100.1 98.2 78.6 76.8 72.1 65.4 65.1 64.9 63.3 61.6 Avg/G 178.1 161.9
10.DiMICHELE, Adam, TU	91 Rec 104 104 88 93 75 71 64 63 59 Rec 104 104 104 88 87 75 47 Rusi 116 1026 1736	1911 Yds 1276 1402 943 998 779 760 781 785 865 712 Yds 1402 1276 943 998 865 781 779 760 678 1 Rev 998 280 325	292 TD 7 13 3 7 1 6 8 4 6 6 TD 13 7 6 4 8 1 6 7 PR 410	2002 Long 50 68 42 93 39 53 45 60 44 50 Long 68 42 93 44 60 45 39 49 KR 791 637 17	222.4 (Avg/C 12.3 13.5 10.7 10.0 10.1 11.0 12.3 13.7 12.1 (Avg/C 13.5 10.7 10.7 13.7 12.3 11.0 10.0 10.1 14.4 Yds 2315 1943 2078	8.00 7.43 7.33 7.15 6.50 6.25 5.92 5.33 5.25 4.92 CYds/G 100.1 98.2 78.6 76.8 72.1 65.4 65.1 64.9 63.3 61.6 Avg/G 178.1
10.DiMICHELE, Adam, TU	91 Rec 104 104 88 93 75 71 64 63 59 Rec 104 104 88 93 63 64 71 78 75 47 Rush 116 1026	1911 Yds 1276 1402 943 998 779 760 781 785 865 712 Yds 1402 1276 943 998 865 781 779 760 678 Rev 998 280	292 TD 7 13 3 7 1 6 8 4 6 6 TD 13 7 6 4 8 1 6 7 PR 410 0	2002 Long 50 68 42 93 39 53 45 60 44 50 Long 68 42 93 44 60 45 39 53 49 KR 791 637	222.4 (Avg/C 12.3 13.5 10.7 10.0 10.1 11.0 12.3 13.7 12.1 (Avg/C 13.5 10.7 10.7 13.7 12.3 10.7 10.7 13.7 12.3 11.0 10.0 10.1 14.4 Yds 2315 1943	8.00 7.43 7.33 7.15 6.50 6.25 5.92 5.33 5.25 4.92 CYds/G 100.1 98.2 78.6 76.8 72.1 65.4 65.1 64.9 63.3 61.6 Avg/G 178.1 161.9
10.DiMICHELE, Adam, TU	91 Rec 104 104 88 93 75 71 64 63 59 Rec 104 104 88 893 63 64 71 78 75 47 Rusl 116 1026 1736 1333	1911 Yds 1276 1402 943 998 779 7600 781 785 865 712 Yds 1402 1276 943 998 865 781 779 760 678 1 Rev 998 280 325 361	292 TD 7 13 3 7 1 6 8 4 6 6 TD 13 7 6 4 8 1 6 7 PR 410 0 0 0	2002 Long 50 68 42 93 39 53 45 60 44 50 Long 68 42 93 44 60 45 39 49 KR 791 637 17 0	222.4 (Avg/C 12.3 13.5 10.7 10.0 10.1 11.0 12.3 13.7 12.1 (Avg/C 13.5 12.3 10.7 10.7 13.7 12.3 11.0 10.0 10.1 14.4 Yds 2315 1943 2078 1694	8.00 7.43 7.33 7.15 6.50 6.25 5.92 5.33 5.25 4.92 CYds/G 100.1 98.2 78.6 76.8 72.1 65.4 65.1 64.9 63.3 61.6 Avg/G 178.1 161.9 148.4 141.2
10.DiMICHELE, Adam, TU	91 Rec 104 104 88 93 75 71 64 63 59 Rec 104 104 88 893 63 64 71 78 75 47 Rush 116 1026 1736 1333 1321	1911 Yds 1276 1402 943 998 779 7600 7811 785 865 712 Yds 1402 1276 943 998 865 781 779 760 678 1 Rev 998 280 325 361 314	292 TD 7 13 3 7 1 6 8 4 6 6 TD 13 7 6 4 8 1 6 7 PR 410 0 0 0 0	2002 Long 50 68 42 93 39 53 45 60 44 50 Long 68 50 42 93 44 60 45 39 53 49 KR 791 637 17 0 0	222.4 (Avg/C 12.3 13.5 10.7 10.0 10.1 11.0 12.3 13.7 12.1 (Avg/C 13.5 12.3 10.7 10.7 13.7 12.3 11.0 10.0 10.1 14.4 Yds 2315 1943 2078 1694 1635	8.00 7.43 7.33 7.15 6.50 6.25 5.92 5.33 5.25 4.92 CYds/G 100.1 98.2 78.6 76.8 72.1 65.4 65.1 64.9 63.3 61.6 Avg/G 178.1 161.9 148.4 141.2 136.2
10.DiMICHELE, Adam, TU	91 Rec 104 104 88 93 75 71 64 63 59 Rec 104 104 88 93 63 64 71 78 75 47 Rush 116 1026 1736 1333 1321 529	1911 Yds 1276 1402 943 998 779 7600 7811 785 865 712 Yds 1402 1276 943 998 865 781 779 760 678 1 Rev 998 280 325 361 314 290	292 TD 7 13 3 7 1 6 8 4 6 6 TD 13 7 6 4 8 1 6 7 PR 410 0 0 0 0 10	2002 Long 50 68 42 93 39 55 60 44 50 Long 68 82 42 93 44 60 45 39 53 49 KR 791 637 17 0 0 618	222.4 (Avg/C 12.3 13.5 10.7 10.0 10.1 11.0 12.3 13.7 12.1 (Avg/C 13.5 12.3 10.7 10.7 13.7 12.3 11.0 10.0 10.1 14.4 Yds 2315 1943 2078 1694 1635 1447	8.00 7.43 7.33 7.15 6.50 6.25 5.92 5.33 5.25 4.92 CYds/G 100.1 98.2 78.6 76.8 72.1 65.4 65.1 64.9 63.3 61.6 Avg/G 178.1 161.9 148.4 141.2 136.2 131.5
10.DiMICHELE, Adam, TU	91 Rec 104 104 88 93 75 71 64 63 59 Rec 104 104 88 893 63 64 71 78 75 47 Rush 116 1026 1736 1333 1321	1911 Yds 1276 1402 943 998 779 7600 7811 785 865 712 Yds 1402 1276 943 998 865 781 779 760 678 1 Rev 998 280 325 361 314	292 TD 7 13 3 7 1 6 8 4 6 6 TD 13 7 6 4 8 1 6 7 PR 410 0 0 0 0	2002 Long 50 68 42 93 39 53 45 60 44 50 Long 68 50 42 93 44 60 45 39 53 49 KR 791 637 17 0 0	222.4 (Avg/C 12.3 13.5 10.7 10.0 10.1 11.0 12.3 13.7 12.1 (Avg/C 13.5 12.3 10.7 10.7 13.7 12.3 11.0 10.0 10.1 14.4 Yds 2315 1943 2078 1694 1635	8.00 7.43 7.33 7.15 6.50 6.25 5.92 5.33 5.25 4.92 CYds/G 100.1 98.2 78.6 76.8 72.1 65.4 65.1 64.9 63.3 61.6 Avg/G 178.1 161.9 148.4 141.2 136.2
10.DiMICHELE, Adam, TU	91 Rec 104 104 88 93 75 71 64 63 59 Rec 104 104 88 93 63 64 71 78 75 47 Rush 116 1026 1736 1333 1321 529	1911 Yds 1276 1402 943 998 779 7600 7811 785 865 712 Yds 1402 1276 943 998 865 781 779 760 678 1 Rev 998 280 325 361 314 290	292 TD 7 13 3 7 1 6 8 4 6 6 TD 13 7 6 4 8 1 6 7 PR 410 0 0 0 0 10	2002 Long 50 68 42 93 39 55 60 44 50 Long 68 82 42 93 44 60 45 39 53 49 KR 791 637 17 0 0 618	222.4 (Avg/C 12.3 13.5 10.7 10.0 10.1 11.0 12.3 13.7 12.1 (Avg/C 13.5 12.3 10.7 10.7 13.7 12.3 11.0 10.0 10.1 14.4 Yds 2315 1943 2078 1694 1635 1447	8.00 7.43 7.33 7.15 6.50 6.25 5.92 5.33 5.25 4.92 CYds/G 100.1 98.2 78.6 76.8 72.1 65.4 65.1 64.9 63.3 61.6 Avg/G 178.1 161.9 148.4 141.2 136.2 131.5

_						
INTERCEPTIONSG	Int	Yds	TD	Long	Int/	G
1. LAINHART, Brian, KSU12	6	42	0	27	0.50	
2. BAKER, Sean, BSU14	6	46	1	40	0.43	
3. HERBERT, T., UT12	4	134	1	100	0.33	
LEWIS, Kenny, BG12	4	22	0	22	0.33	
5. DELMAS, Louis, WMU13	4	98	1	47	0.31	
6. MITCHELL, M., OU11	3	61	0	43	0.27	
7. JARRETT, Jaiqua, TU12	3	57	0	42	0.25	
WILSON, Robbie, MIA12	3	23	0	23	0.25	
SCHULTERS, Jama, TU12	3	23	0	19	0.25	
MAHONE, P.J, BG12	3	22	0	17	0.25	
PUNT RETURN AVGG	Ret	Yds	TD	Long	Avo	
1. BROWN, Antonio, CMU13	20	410	1	75	20.5	
2. HILL, B.J, BSU14	18	229	0	72	12.7	
3. GREEN, Delano, TU12	20	219	0	50	10.9	
4. HARRIS, Eugene, MIA12	20	183	2	63	9.1	
5. PARTRIDGE, C, BG12	19	172	0	73	9.1	
6. JULIEN, S., WMU12	21	130	0	19	6.2	
VICE DETUDN AVC	Dot	Vdo	TD	Lono	A	
KICK RETURN AVG	Ret 23	Yds 720	TD	Long 92	31.3	
2. WILLIAMS, Bryan, UA	21	609	0	50	29.0	
3. FLINTALL, L.J, OU	13	368	1	97	28.3	
4. GARRETT, Chris, OU	23	618	1	97	26.9	
5. WOODS, Dustin,MIA11	17	436	0	44	25.6	
6. LEWIS, Kenny, BG12	23	561	0	62	24.4	
7. WINCHESTER, A., WMU 13	19	446	0	57	23.5	
8. WEST, Brandon, WMU12	28	637	0	53	22.8	
9. WELCH, Corey, EMU12	26	562	0	35	21.6	
10.BAYES, Shawn, KSU12	31	668	0	35	21.5	
NIN THIN IC	ъ.	¥7.1				
PUNTING	Punts		Lon 74	gAvg		
1. RICHARDSON, J., MIA	52 45	2360 1956	62	45.4 43.5		
3. ARMER, Ben, WMU	50	2032	57	40.6		
4. IOVINELLI, Nick, BG	47	1900	79	40.4		
5. WATHNE, Jeff, TU	65	2623	57	40.4		
6. HARTMANN, Brett, CMU3	51	2040	65	40.0		
7. RINEHART, Matt, KSU12	45	1799	55	40.0		
8. DITTBENNER, A., NIU	41	1605	54	39.1		
9. FARDON, Peter, UB14	65	2540	57	39.1		
10.CLAUS, Bill,UT12	49	1902	62	38.8		
SCORING	TD	VDT	EC	2VD	Dao	Dto /C
SCORING	TD 22	XPT 0	FG 0	2XP 0	Pts 132	Pts/G 9.4
2. KENNEDY, Dennis, UA	18	0	0	2	110	9.2
3. STARKS, James, UB	17	0	0	0	102	8.5
4. McGARVEY, Ian, BSU14	0	63	16	0	111	7.9
5. IVELJIC, Igor,UA12	0	38	18	0	92	7.7
6. AGUILA, Andrew, CMU13	0	44	16	0	92	7.1
7. PARSEGHIAN, N., MIA	0	23	20	0	83	6.9
8. JARVIS, Eugene, KSU9	10	0	0	2	62	6.9
9. SALERNO, Mike, NIU	0	34	18	0	88	6.8
10.EDELMAN, Julian, KSU12	13	0	0	2	80	6.7
SACKSG	Solo	Ast	Yds	Total	Avg	·/G
1. BRIGGS, Diyral, BG12	9	1	62	9.5	0.79	
2. ZOMBO, Frank, CMU	6	6	45	9.0	0.69	
3. ENGLISH, Larry, NIU	7	2	57	8.0	0.62	
4. GALETTE, Junior, TU	7	1	58	7.5	0.75	
5. BRASKA, Justin, WMU	6	1	50	6.5	0.50	
WILLIAMS, Sam, CMU	6	1	34	6.5	0.50	
BICE, Brandon, NIU13	6	1	33	6.5	0.50	
8. MEEKS, Kenny, BSU14	5	2	43	6.0	0.43	3
9. OHRMAN, Brad, EMU 12	6	0	39	6.0	0.50)
10.HOGAN, Kevin, KSU12	5	0	43	5.0	0.42	2







Scott Mruczkowski and Mike Thaler celebrate the Falcons' 28-24 Motor City Bowl win over Northwestern in 2003. It marked the first-time in MAC history that a league school ever faced a Big Ten opponent in the post-season.

Since Frederick G. Beyerman, an instructor in the physical education department and the first athletic director, announced in July, 1919 that Bowling Green State Normal College would field an intercollegiate football team, a rich tradition has developed.

From that very first team, to the first squad to go unbeaten in 1928, to the first perfect record of the 1959 national college division champions, to, most recently, back-to-back seasons of nationally ranked division IA football.

From former head coach Warren Steller, to Max Minnich, the first BGSU player to be drafted by a professional team, to Fred Durig, the first All-America selection, to legendary head coach Doyt Perry, to Paul Miles, the only football player ever to have his jersey retired, to Dave Preston, the career rushing leader, to record-setting quarterback Brian McClure, to head coach Dave Clawson, the Bowling Green State University football program has a tradition as rich as any in the Mid-American Conference, and many programs nationally.

Since 19 of the 30 males enrolled at Normal College banded together to form that first team, many different people, players, and games have combined to mold the lore of football at BGSU.

The following paragraphs will touch on many of the people and games which carved the Falcon football history.

The program got off to a rocky start losing its first seven games played.

Franklin Skibbie scored the first touchdown with BG's only points in the 10-6 loss to Findlay in the 1920 season opener.


That team would post a 7-0 win over Kent State Normal College (Kent State) in the season finale to record the first win.

The 1921 squad was the first to win a conference title capturing the Northwest Conference championship with wins over Defiance, Findlay, and Toledo. BG posted a shutout of Findlay, scoring a school-record 151 points in one of the most talked-about games in school history. In the season opener against Kent State, played behind what is now Ridge Street School, the Falcons played possibly the quietest game in school history when all fans were prohibited from making noise because of an illness in the neighborhood.

The following season, BG held its first homecoming game on Nov. 4, 1922, which was played at the Fairgrounds. Bowling Green and Toledo battled to a 6-6 deadlock.

After having a different coach in each of its first five seasons, Warren Steller was selected to coach the 1924 squad, the beginning of a very successful 11-year tenure, the second-longest in school history. Steller was the first BGSU head coach to have an assistant when Paul Landis was hired in 1925.

Led by Chet Chapman, the first BG player to earn first team All-Ohio honors, the 1928



Brian McClure is one of only two players in MAC history (both from BG) to earn league MVP honors twice.

team posted the first unbeaten record while allowing just 18 points in seven games.


In 1936, the federal government offered to help Bowling Green financially in the construction of a new football stadium and the Trustees accepted the offer. University Stadium was dedicated on Oct. 23, 1937 and served as the home of Falcon football until 1966 when Doyt L. Perry Stadium was built. University Stadium was located in what is now the center of campus directly west of Jerome Library.



1919 - First BGSU Football Team

Seated (l to r): Claitus Stough, Lester Stough, Tom Noyes, Lawrence Johnson, Dallas Lawrence, Kenton Moore, Ralph Schaller, head coach John Stitt. Middle row (l to r): Herbert Gillespie, Dallas March, Robert Vail, Orville Raberding, Dale Treese (Capt.), Ivan Lake, Gurney Fry. Standing (l to r): Charles Clucas, Royal Chamberlain, Clive Treece, Frank Clarke, Herbert Troyer.





Urban Meyer served as head coach for the Falcons in 2001 and 2002 and guided BGSU to a 17-6 record and a No. 16 ranking in the ESPN/USA Today Coaches Poll in 2002.

In 1941, Robert Whittaker was named the head coach at Bowling Green after compiling an 11-year record of 89-19-2 at Sandusky High School. Whittaker's first of his 14 teams (the longest tenure in school history) tied Case Western Reserve for the Ohio Conference title and was thought to be one of the best teams ever, scoring 173 while allowing just 40.

After back-to-back losing seasons in 1953 and 1954, Doyt Perry began his legendary career as the Falcon head coach in 1955 and made an immediate impact. BG posted a 7-1-1 record, scoring 224 points while allowing only 53. This came on the heels of a 2-7 record the previous season.


Perry, whose teams never lost more than two games in any of his 10 seasons, led his 1959 squad to the first perfect record in school history at 9-0-0. In the process, the

Falcons were named the mythical small college national champions by the Washington, D.C. Touchdown Club.

BG's closest game that season was a Mid-American Conference victory at Ohio University by a 13-9 count to wrap up the perfect season and national honor.

The following season, BG came within one game of repeating as national champions losing only a 14-7 decision to OU at home as the Bobcats claimed top national honors.

In 1961, Bowling Green played in its first bowl game, the Mercy Bowl at the Los Angeles Coliseum. The game against Fresno State was played to raise money to help defray the expenses of the families of 16 members of the Cal Poly San Luis Obispo football team who perished in a plane crash shortly after takeoff



One of the most significant wins in school history was the 17-13 victory over 18th-ranked Purdue in 1972. A fourth quarter field goal by Don Taylor was the difference for Coach Don Neblen and his Falcons.


from Toledo Express Airport after a 1960 game against BG.

The game netted \$170,000 for the memorial fund.

The arrival of a skinny, much-heralded quarterback from Ravenna, Ohio in 1982 signaled the beginning of an 11-year period in which the Falcons would make four bowl appearances.

The quarterback was Brian McClure and all he would do in the next four seasons was lead the Falcons to a 34-12 record, a 19-1 record at home, two bowl games, and become only the second quarterback in NCAA history to pass for over 10,000 yards.


He became the starter in the third game of his freshman season, and despite missing the last two games of the regular season, he became the first freshman to be named a first-team allleague quarterback.



On Oct. 24 and 25, 2003, ESPN's College Gameday made its home south of Doyt L. Perry Stadium. That marked the first time in MAC history that the nation's most watched college football pre-game show visited a league venue.

-119-





Paul Miles is second on the BG career rushing list with 3,238 yards while he is also the only football player to have his number retired. At the time of his graduation, he was only the third running back in NCAA history to rush for 1,000 yards in three consecutive seasons.

He would rewrite the BG and MAC record books before his career was over, setting five NCAA records as well. McClure still holds numerous school and MAC records.

In 1991, Gary Blackney was tabbed as the 14th head football coach, and much like the arrival of McClure, he made an immediate impact on the program.

In his first season, he took a team which compiled a 3-5-2 mark the previous season and molded them into an 11-1 squad, going undefeated in the MAC while winning the program's first bowl game.

The following season was more of the same as the Falcons were again perfect in league play and a win over Nevada in the first Las Vegas Bowl made it back-to-back bowl victories. The 1993 squad would extend the conference winning streak to a league-record 19 games while going unbeaten in the first 22 MAC games of Blackney's tenure.

Urban Meyer took over the reins of the Falcon program in 2001 and engineered the top turnaround in Division IA. The Falcons opened the Meyer era with an impressive road win at Missouri and followed that up with wins over Buffalo and Temple, surpassing their victory total of the previous year.

BGSU posted its first winning season since 1994 when it reeled off three straight wins to end the season. The Falcons' 43-42 victory at Northwestern made them the first MAC team to ever defeat three teams from BCS conferences in a single season. The Falcons ended the season six days later with a 56-21 pasting of MAC Champion Toledo.

In 2002, BGSU roared to an 8-0 start including wins over Missouri and Kansas and were ranked in both the AP and Coaches polls at the same time for the first time in school history.

Meyer's offensive coordinator, Gregg Brandon, took over as head coach in December, 2002, and guided the Falcons to their first-ever MAC West title and Motor City Bowl Championship and finished ranked in the top 25 (No. 23) in both major polls at the end of a season for the first-time in school history.


One player who links Blackney, Meyer and Brandon was All-American quarterback Josh Harris. The Westerville, Ohio native came to BGSU with the intention of sitting out the 2000 season as a redshirt, but was pressed into duty when injuries decimated the Falcon backfield.

Serving as a running back and kick returner for the bulk of the season, Harris showed signs of greatness in glimpses and even started his first career game on ESPN against Toledo.

Meyer took over the program the following season and inserted Harris into the starting lineup for good in the ninth game of the



Coach Gregg Brandon and assistant coach Dennis Springer celebrate the Falcons' 27-26 win over No. 16 Purdue.



The Mid-American Conference title won by the 1991 team was the first of two consecutive championships. The 1991 team won all eight of its MAC games, the first of what would turn into a league-record 19-game winning streak.

season and watched his team win 11 straight games over the next two seasons and earn its first national ranking since 1985.

The Motor City Bowl MVP guided the Falcons to a 6-1 record in three seasons as a starter against BCS competition.

The 2003 season gave BGSU its highest national profile and elevated the program to new heights. Longtime Falcon fans have viewed the program's 1972 win over the Boilermakers as one of the biggest in BGSU history.

Well, lightning strikes twice. While Purdue entered the day with a No. 16 national ranking and visions of BCS aspirations dancing in their heads, the Falcons were able to keep it close and the Falcons converted twice on fourth down, capped by a 32-yard miracle pass-and-catch from Harris to Charles Sharon with 2:08 remaining to post a 27-26 win.



Charles Sharon hauls in this 32-yard touchdown pass with 2:08 left in BGSU's upset win over Purdue in 2003.





All-American quarterback Josh Harris takes a 48-yard TD pass from Cole Magner in the Falcons' 2003 win over Toledo. Harris was responsible for more than 100 TDs during his career.

The Falcons were back into the national spotlight with a No. 23 ranking by the AP and a showdown with undefeated and No. 12 Northern Illinois showed so much promise that ESPN's College Gameday made Bowling Green its home for the weekend. For the first time in 20 years, Doyt Perry Stadium was sold out and the game was shown on ESPN2.

All-American Janssen Patton set an NCAA record by picking off three passes in a game for the third time in his career and Harris directed the BGSU offense flawlessly as the Falcons prevailed 34-18 in just the second-ever regular season meeting between two nationally-ranked MAC schools. The Falcons would spend the next seven weeks in both national polls and were ranked 24th in the





All-American quarterback Omar Jacobs set an NCAA record by throwing 41 TD passes with just four interceptions in 2004. He was named MVP of the 2004 GMAC Bowl as BGSU defeated Memphis, 52-35.

final BCS standings.

In what would be the most meaningful game in the history of the BGSU/Toledo rivalry, a national TV audience and another sellout crowd would witness the first meeting in which the two schools played the final game of the regular season for an outright championship.


The Falcons rallied in the fourth quarter in front of a second home sellout crowd to post a 31-23 win over arch rival Toledo. That would secure the Falcons' first-ever MAC Championship game appearance at home against No. 12 Miami.

In the MAC's first-ever battle with the Big Ten in post-season play, Harris earned MVP honors completing a bowl record 38 passes as the Falcons posted a 28-24 win over

Northwestern. The victory allowed the Falcons to finish a season in both the AP and Coaches polls for the first time in school history.

In 2004, BGSU once again enjoyed the national

Lee Corso (left) and Kirk Herbstreit were part of the ESPN team which broadcast the 2003 MAC Championship game from Doyt Perry Stadium.



Third-team All-MAC QB Tyler Sheehan continued the BGSU tradition of great MAC quarterbacks in 2007, throwing for 3,264 yards and 23 TDs in his first year as a starting QB.

spotlight when they opened the season on the road at Oklahoma in a game that was televised by ABC. While the Falcons fell 40-24 to a team which would play for the national title, a new era was ushered in that day.

Sophomore quarterback Omar Jacobs, in his first collegiate start, would hold his own that day with Heisman Trophy winner Jason White. Jacobs would go on to earn All-American honors and MAC Offensive Player of the Year recognition after throwing for a national best 41 TD passes. He completed 309-of-462 passes for a BGSU record 4,002 yards.

Following a 1-2 start, BGSU erupted for a 70-16 victory at Temple, won their next seven games, and were ranked by both AP and ESPN for the third straight year.

BGSU would earn its second straight bowl berth and played Memphis in the GMAC Bowl. In its first game ever against a Conference USA opponent, Jacobs would throw for five TDs and 365 yards and the Falcon defense would limit the Tigers to seven points in the second half as BGSU won 52-35. The Falcons were one of a MAC record five teams selected to participate in a post-season contest.



BGSU HISTORY • YEAR-BY-YEAR RECORDS


BGSU began the 2005 season ranked 23rd by Sports Illustrated and Jacobs was featured in ESPN The Magazine.

In 2007, the Falcons were picked to finish fifth in the Mid-American Conference East preseason polls, but following a 32-31 win over Minnesota to open the season, the Falcons rolled to a MAC East co-Division Championship, going 6-2, and advancing to their third bowl appearence in five seasons, finishing 2007 with an 8-5 record.

Like 2007, in 2008 the Falcons opened the season with a bang, downing No. 25 Pittsburgh, 27-17, the Falcons' first win over a ranked team since 2003. The same season the Orange and Brown hosted Minnesota, the first time in school history that a Big Ten team ventured into Doyt Perry Stadium. BGSU finished the 2008 season with a 6-6 record, ushering in a new era with the hiring of Dave Clawson on Dec. 12, 2008.



Kenny Lewis and the Falcons upset No. 25 Pittsburgh to begin the 2008 season.



Erik White was the Las Vegas Bowl MVP in 1992.

YearRecord	19657-2-0 (5-1 MAC)
19190-3-0	Mid-American
19201-4-0	Conference Champions
19213-1-1	19666-3-0 (4-2 MAC, 3rd)
Northwest	19676-4-0 (2-4 MAC, 5th)
Conference Champions	19686-3-1 (3-2-1 MAC, 3rd)
19224-2-1	19696-4-0 (4-1 MAC, 2nd)
Northwest	
	19702-6-1 (1-4 MAC, 5th)
Conference Champions	19716-4-0 (4-1 MAC, 2nd)
19233-5-0	1972 6-3-1 (3-1-1 MAC, 2nd)
19243-4-0	19737-3-0 (2-3 MAC, 3rd)
19253-1-3	19746-4-1 (2-3 MAC, 5th)
Northwest	19758-3-0 (4-2 MAC, 3rd)
Conference Champions	19766-5-0 (4-3 MAC, 5th)
19264-3-1	19775-7-0 (4-3 MAC, 5th)
19275-1-1	19784-7-0 (3-5 MAC, 5th)
19285-0-2	19794-7-0 (3-5 MAC, 8th)
Northwest	19804-7-0 (4-4 MAC, 6th)
Conference Champions	19815-5-1 (5-3-1 MAC, 4th)
19294-2-1	19827-5-0 (7-2, MAC)
Northwest	Mid-American
Conference Champions	Conference Champions
19306-0-2	19838-3-0 (7-2 MAC, 2nd)
19313-1-4	19848-3-0 (7-2 MAC, 2nd)
19323-3-1	198511-1-0 (9-0 MAC)
19332-3-2	Mid-American
19342-3-2	Conference Champions
19351-6-0	19865-6-0 (5-3 MAC, 2nd)
19364-2-3	19875-6-0 (5-3 MAC, 2nd)
19373-4-1	19882-8-1 (1-6-1 MAC, 8th)
19383-2-3	19895-6-0 (5-3 MAC, 5th)
19396-1-1	19903-5-2 (2-4-2 MAC, 6th)
19403-4-1	199111-1-0 (8-0 MAC)
19417-1-1	Mid-American
19426-2-1	Conference Champions
19435-3-1	California Raisin Bowl Champions
19445-3-0	199210-2-0 (8-0 MAC)
19454-3-0	Mid-American
19465-3-0	Conference Champions
19475-5-0	Las Vegas Bowl Champions
19488-0-1	19936-3-2 (5-1-2 MAC, 3rd)
19494-5-0	19949-2-0 (7-1 MAC, 2nd)
19503-4-2	19955-6-0 (3-5 MAC, 6th)
19514-4-1	19964-7-0 (3-5 MAC, 6th)
19527-2-0 (2-2 MAC, 4th)	19973-8-0 (3-5 MAC, 4th*)
	\
19531-8-0 (0-4 MAC, 7th)	19985-6-0 (5-3 MAC, 3rd*)
19542-7-0 (0-6, MAC, 8th)	19995-6-0 (3-5 MAC, 5th*)
19557-1-1 (4-1-1 MAC, 2nd)	20002-9-0 (2-6 MAC, T-6th*)
19568-0-1 (5-0-1 MAC)	20018-3-0 (5-3 MAC, T-2nd*)
Mid-American	2002 9-3-0 (6-2 MAC, 3rd#)
Conference Champions	200311-3-0 (7-1 MAC, 1st#)
19576-1-2 (3-1-2 MAC, 3rd)	MAC West Champions
19587-2-0 (4-2 MAC, 3rd)	Motor City Bowl Champions
19599-0-0 (6-0 MAC)	2004 9-3-0 (6-2 MAC, 3rd#)
Mid-American	GMAC Bowl Champions
Conference Champions	2005 6-5-0 (5-3 MAC, T-1st*)
National College	20064-8-0 (3-5 MAC, T-3rd*)
Division Champions	2007 8-5-0 (6-2 MAC, T-1st*)
19608-1-0 (5-1 MAC, 2nd)	MAC East Champions
19618-2-0 (5-1 MAC)	GMAC Bowl Appearence
Mid-American	20086-6-0 (4-4 MAC, T-2nd*)
	2000
Conference Champions	C C ACCI:
19627-1-1 (5-0-1 MAC)	Conference Affiliation
Mid-American	Northwest Conference (1921-31)
Conference Champions	Ohio Conference (1933-41)
1	Mid-American Conference (1952-pr.)
YearRecord	* East Division
19638-2-0 (4-2 MAC, 3rd)	# West Division
1964 9-1-0 (5-1 MAC)	
Mid-American	# West Division
Conference Champions	




BGSU HISTORY • ALL-AMERICANS



Fred Durig, FB 1952 College Division




James Ladd, E 1953 College Division



Jack Hecker, E 1955 College Division



Jack Giroux, FB 1956 College Division



Tim Murnen, G 1957 College Division



Bernie Casey, HB 1959 College Division



Bob Zimpfer, T 1959 College Division



Mike Weger, DB 1965 Division I AP 3rd Team



Dave Preston, HB 1975 Division I Churchman's 2nd Team



Mark Miller, QB 1977 Division I Football News Argosy



Andre Young, DT 1982 Division I-AA 1st Team



Martin Bayless, DB 1983 Division I-A AP 3rd Team



Cris Shale, P 1990 Division I-A AFCA 1st Team Football News 1st Team AP 1st Team UPI 2nd Team Sporting News 2nd Team



Brian Leaver, PK 1994 Division I-A Football News 1st Team AP 1st Team



Brandon Hicks, NG
2001
Division I-A
Sporting News
4th Team
MAC Defensive Player of
the Year



Janssen Patton, CB 2003 Division I-A CNNSL.com 3rd Team Collegefootballnews.com Honorable Mention



Josh Harris, QB 2003 Division I-A Collegefootballnews.com Honorable Mention



Omar Jacobs, QB 2004 MAC Offensive POY Division I-A CNNSI.com Honorable Mention



Chris Bullock, RB 2006 Sporting News Freshman All-American, Third Team



BGSU HISTORY • ALL-AMERICANS

BASEBALL

1970-John Knox, 2B 1977-Larry Owen, C 1978-Chuck Black, 2B 1994-Rob Kallage, DH 1997-Andy Smith, P 1998-Jeff Hundley, P 2002-Kelly Hunt, 1B 2002-Corey Loomis, 2B 2003-Kelly Hunt, 1B 2005-Nolan Reimold, OF

MEN'S BASKETBALL

1945-Wyndol Gray

1946-Don Otten 1949-Mac Otten 1950-Charlie Share 1954-Al Bianchi 1954-Jim Gerber 1960-Jim Darrow 1963-Nate Thurmond 1964-Howard Komives 1968-Walt Piatkowski 1973-Cornelius Cash 1977-Tommy Harris 1984-David Jenkins 1997-Antonio Daniels 2001-Keith McLeod

MEN'S CROSS COUNTRY

1968-Sid Sink 1969-Sid Sink, team 1970-Sid Sink, team 1971-Dave Wottle, team 1972-Craig McDonald, team 1974-Tim Zumbaugh

FOOTBALL

1952-Fred Durig, FB 1953-James Ladd, E 1955-Jack Hecker, E 1956-Jack Giroux, FB 1957-Tim Murnan, G 1959-Bernie Casev, HB 1959-Bob Zimpfer, T 1965-Mike Weger, DB 1975-Dave Preston, HB 1977-Mark Miller, QB 1982-Andre Young, DT 1983-Martin Bayless, DB 1990-Cris Shale, P 1994-Brian Leaver, PK 2001-Brandon Hicks, NG 2003-Janssen Patton, CB 2003-Josh Harris, QB 2004-Omar Jacobs, QB

MEN'S GOLF

1973-Ken Walters 1974-Ken Walters

GYMNASTICS 1999-Marny Oestreng

ICE HOCKEY

1978-Ken Morrow 1982-George McPhee 1982-Brian MacLellan 1982-Brian Hills 1983-Brian Hills 1984-Dan Kane 1984-Garry Galley 1986-Gary Kruzich 1986-Jamie Wansbrough 1987-Gary Kruzich 1988-Nelson Emerson 1988-Scott Paluch 1989-Greg Parks 1990-Nelson Emerson 1990-Rob Blake 1994-Jeff Wells 1995-Brian Holzinger 1995-Kelly Perrault

LACROSSE

1967-Pete Farrell 1967-Ed Hendrick 1968-Pete Farrell 1969-Pete Farrell 1969-Chuck Winters 1969-John Dohms 1970-John Brizendine 1970-Ioe Zimmerman 1970-Bill Burch 1970-John Dohms 1971-John Brizendine 1972-Laddie Horvl 1972-Lauri Turevon 1973-Mike Wilcox 1973-Bob Decker 1974-Mike Wilcox 1974-Vern Zabek 1975-Mike Wilcox 1976-Jeff Woloshyn 1979-Tom McNicholas

MEN'S SOCCER

1972-Dave Dyminski, B 1973-Dave Dyminski, B 1974-Bud Lewis, MF 1979-Dennis Mepham, F 1982-Neil Ridgway, MF 1983-Neil Ridgway, MF 1987-Jon Felton, B 1992-Rob Martella, F 1996-Steve Klein, MF 1997-Scott Vallow, G 1998-Scott Vallow, G

SOFTBALL

1988-Amy Lienhardt 2005-Gina Rango 2006-Gina Rango

MEN'S SWIMMING

1957-Ralph Eakins 1958-Ralph Eakins 1959-Ray Martin (twice) 1959-Hanry Reest 1960-Gary LaPrise (twice) 1960-Henry Reest 1960-Ray Martin 1960-Barry Walsh 1962-Gary LaPrise

WOMEN'S

SWIMMING

1977-Leslie Heuman 1977-Holly Oberlin 1977-Barb Simmons 1977-Lee Wellington 1980-Lesllie Heuman 1980-Holly Oberlin 1980-Debbie Dourlain 1980-Cathy Bujorian 1991-Josie McCulloch 1993-Josie McCulloch 1994-Josie McCulloch

W. SYNCH. SWIMMING

1978-Connie Cooper 1978-Marilyn Humphrey 1978-Margo Humphrey 1978-Mary Heitman

1960-Bernie Casev

MEN'S TRACK

1964-Ken Bryant 1965-Henry Williams (twice) 1966-Bob Clasen 1966-Ralph Canady 1966-Tom Wright 1966-Henry Williams (three times) 1969-Sid Sink 1970-Sid Sink 1970-Dave Wottle 1971-Sid Sink (three times) 1972-Sid Sink (twice) 1972-Ted Farver 1972-Craig Macdonald 1972-Dave Wottle (three times) 1973-Dave Wottle (twice) 1973-Bruce Vermilyea 1973-Ted Farver 1973-Rick Schnittker 1973-Craig Macdonald 1974-Ron Weber 1979-John Anich 1979-Ivor Emmaneul 1979-Kevin Rvan 1979-Bob Lunn 1980-Kevin Ryan (twice) 1981-Dave Agosta 1981-Chuck Pullom 1981-Terry Reedus (twice) 1981-Jeff Brown (twice)

1981-John Anich 1981-Steve Housley 1982-Terry Reedus 1993-Todd Black 1993-Reed Parks

1994-Scott Thompson (twice) 1997-Rah'Sheen Clay

WOMEN'S TRACK

1976-Deb Romsek 1976-Jenny Gill 1978-Pam Koeth 1988-Beth Manson 1989-Beth Manson 1994-Nikki Lessig 1995-Nikki Lessig 1995-Emily Cokinos 1998-Huina Han (twice) 1998-Emily Cokinos 1999-Stephanie Heldt 2001-Stephanie Heldt

CoSIDA ACADEMIC ALL-AMERICANS 2008-09 Christine Chiricosta (Tennis)

Hayley Wiemer (Softball) Allison Vallas (Softball) 2006-07 Matt Lefeld (M. Basketball) Jessica Guinness (Swimming) 2005-06 Mike Thaler (Football) Ali Shingler (W. Soccer) 2004-05 Burke Badenhop (Baseball) 2003-04 Craig Jarrett (Football) D'Arcy McConvey (Ice Hockey) Stefanie Wenzel (W. Basketball) 2000-01 Jen Jarjosa (Swimming) 1999-2000 Erin Zwinck (Softball) Tv Fowler (M. Soccer) 1998-99 Jacki Raterman (W. Basketball) 1997-98 Ryan Gabel (M. Tennis) 1996-97 Joe Burch (Soccer) Ryan Gabel (M. Tennis) Mike Johnson (Hockey) 1995-96 Joe Burch (Soccer) Bill Burgei (Baseball) Ryan Gabel (M. Tennis) Kristin Gaddis (W. Cr. Country/Track) 1994-95 Kathy Holland (Softball) Brian Holzinger (Hockey) 1993-94 Bob Dudley (Football) Talita Scott (W. Basketball) 1992-93 Bob Dudley (Football) Kathy Holland (Softball) Wendy Marsh (Gymnastics)# Talita Scott (W. Basketball) 1991-92 Angelo Libertucci (Hockey) Wayne Mueller (M. Golf) 1990-91 Pat Jackson (Football) 1989-90 Pat Jackson (Football) Linda Popovich (Volleyball)* Pat Jackson (Football) Alan Leggett (Hockey) Linda Popovich (Volleyball) 1987-88 Alan Leggett (Hockey) Amy Lienhardt (Softball) Steve Martenet (M. Basketball) Linda Popovich (Volleyball) 1986-87 Stephanie Coe (W.BB) Mike Otten (Football) Amy Warner (W. Track and Field) 1984-85 John Maroli (Baseball) Jill Therriault (Softball) Greg Engler (Baseball) 1983-84 Tim Hack (Hockey) John Maroli (Baseball) Amy Wright (Softball) 1982-83 Tim Hack (Hockey) Brian Hills (Hockey) John Maroli (Baseball) Chris Tuttle (W. Basketball) Scott Waak (Baseball) 1980-81 Dave Litzenberg (Baseball) 1979-80 Joe Faine (Basketball) 1976-77 Dave Preston (Football) 1975-76 John Boles (Football) John Russell (Football) 1974-75 John Boles (Football) Joe Meyer (Baseball) Gary Haas (Baseball) 1973-74 1972-73 Gary Haas (Baseball) 1969-70 Lawrence Kelly (Football) Bruce Rasor (Baseball) Al Hairston (M. Basketball)

*1990 Walter Byers Scholarship Winner (top female scholar-athlete in nation)



BGSU BOWL GAME HISTORY

1961 - Mercy Bowl (Los Angeles, Calif.) Fresno State 36, Bowling Green 6

1982 - California Bowl (Fresno, Calif.) Fresno State 29, Bowling Green 28

1985 - California Bowl (Fresno, Calif.) Fresno State 51, Bowling Green 7

1991 - California Raisin Bowl (Fresno, Calif.) Bowling Green 28, Fresno State 21

1992 - Las Vegas Bowl (Las Vegas, Nev.) Bowling Green 35, Nevada 34

2003 - Motor City Bowl (Detroit, Mich.) Bowling Green 28, Northwestern 24

2004 - GMAC Bowl (Mobile, Ala.) Bowling Green 52, Memphis 35

2007 - GMAC Bowl (Mobile, Ala.) Tulsa 63, Bowling Green 7

1961 MERCY BOWL

Fresno State 36, BGSU 6 Nov. 23, 1961 - Los Angeles Coliseum - 33,146

Bowling Green	0	6	0	0	-	6
Fresno State	3	7	20	6	-	36

FS - Masich 29 field goal, 12:57, 1st qtr.

BG - Bell 2 run (kick failed), 14:57, 2nd qtr.

 $\ensuremath{\mathsf{FS}}$ - Barrett 45 pass from Carter (Masich kick), 5:09, 2nd qtr.

FS - Seifert 1 run (Masich kick), 7:08, 3rd qtr.

FS - Barrett 23 pass from Carter (Masich kick), 8:56, 3rd qtr.

FS - Carter 4 run (Masich kick), 14:08, 3rd qtr.

FS - Carter 8 run (Masich kick), 12:47, 4th qtr.

Individual Leaders

Rushing

BG - Hepner 13-42, Bell 7-28; FS - Carter 7-32

Passing

BG - Potts 9-17-2-155; FS - Carter 14-28-1-248, Anabo 8-13-0-120

Receiving

BG - L. Smith 3-69, R. Reynolds 2-50; FS - Barrett 6-161, Houser 6-71

Team Statistics	BG	FS
First Downs	17	23
Rushing Yards	111	100
Passing Yardage	208	368
Completions/Attempts/Int		22/43/1
Punts	4/34.0	4/32.0
Fumbles/Lost	5/3	1/0
Penalties/Yards	4/20	7/75

In a one-time game to help defray the expenses (burial and medical) of families of the 16 members of the Cal Poly San Luis Obispo football team who perished in a plane crash, Oct. 29, 1960, shortly after takeoff from Toledo Express Airport, Bowling Green and Fresno State, the undefeated champion of the California Collegiate Athletic Association, met at the historic Los Angeles Memorial Coliseum.

Playing before its largest crowd in school history, the Falcons, six-point favorites, were guilty, uncharacteristically, of six turnovers, which was

the difference in the game. BG's defense, which was ranked fourth in the nation, yielded 468 yards, 196 more than it had given up to any opponent during the season. Quarterbacks Beau Carter and Jon Anabo were thorns in BG's side all day passing for 368 yards and two touchdowns. Carter ran for two scores, also.

BG scored its only points early in the second stanza on the two-yard run by Ray Bell which was set up on a long pass play between Larry Smith and quarterback Jim Potts.

BG fumbled on its next two possessions with FSU turning the second miscue into a touchdown on a long pass play. Bowling Green did have a pass dropped in the end zone as the first half ended which would have given them the lead. Fresno State then scored 1:44 apart midway through the third period to put the game away, the second score set up by a fumbled snap on an attempted punt. The contest netted \$170,000 for the memorial fund which aided the survivors and the relatives of the victims of the plane crash. Cal Poly SLO had played at Bowling Green the afternoon before the crash.

1982 CALIFORNIA BOWL

Fresno State 29, BGSU 28

Dec. 18, 1982 - Bulldog Stadium - 30,000

Bowling Green	0	14	14	0	-	28
Fresno State	0	0	7	22	-	29

BG - Otten 4 run (Youssef kick), 11:17, 2nd qtr.

BG - Meek 1 pass from McClure (Youssef kick), 2:47, 2nd qtr.

BG - Potts 5 pass from McClure (Youssef kick), 8:47, 3rd qtr.

FS - Paige 11 pass from Tedford (Darrow kick), 7:25, 3rd qtr.

BG - Potts 6 fumble receovery (Youssef kick), :42, 3rd qtr.

FS - Paige 4 run (Darrow kick), 12:11, 4th qtr.

FS - Paige 27 pass from Tedford (Tedford-Carter pass), 3:16, 4th qtr.

FS - Wesson 2 pass from Tedford (Darrow kick), :11, 4th qtr.

Individual Leaders

Rushing

BG - Otten 31-136; FS - Thomas 5-48, Carter 6-41

Passing

BG - McClure 22-32-1-246; FS - Tedford 31-50-4-373

Receiving

BG - Otten 11-76, Meek 4-55, Taylor 3-74; FS - Paige 15-246

TI C. C. C.	BG	FS
Team Statistics	BG	FS
First Downs	17	27
Rushes/Yards	44/126	24/80
Passing Yardage	246	373
Completions/Attempts/Int.	22/32/1	31/50/4
Punts	7/39.9	2/39.5
Fumbles/Lost	2/0	4/3
Time of Possession	35:40	24:20

After a full week of events leading up to the meeting with the Pacific Coast Athletic Association champion Fresno State, the Falcons entered the game against the Bulldogs a two-touchdown underdog.

The Falcons also had to contend with a partisan sea of red squeezed into Bulldog Stadium, the home of Fresno State.

But, the Falcons drew first blood converting a Jac Tomasello interception on the final play of the first quarter into the first touchdown of the game, a Chip Otten four-yard run capping a 48-yard drive. The Falcons took a 14-0 lead to the locker room after driving 73 yards on their next possession. Sophomore quarterback Brian McClure connected with John Meek on the scoring play.

BG looked to be in the driver's seat after McClure connected with Shawn




Potts from five yards out in the third stanza. But, Fresno State answered BG's score with their first of the contest later in the quarter.

Bowling Green came right back as Potts picked up a fumble by receiver Greg Taylor at the five-yard line and ran it in to put the Falcons back up by three touchdowns.

With Fresno State pinned back on its own 20-yard line and facing a third-and-ten, a Falcon stop might have put the final nail in the Fresno State coffin. But, FSU gained 15 yards on the third-down play and the comeback was on.

With future NFL receiver Stephone Paige running and catching a pass for a touchdown, FSU closed to within six points with three minutes left. BG used up just 1:05 of the clock on its next possession and FSU moved 45 yards in eight plays with Jeff Tedford finding Vince Wesson over the middle with 11 seconds left. Scott Darrow's PAT was the deciding point.

BG gained just 26 yards on nine plays in the fourth quarter while FSU gained 220 of its 453 yards in the final 15 minutes.



This third quarter fumble recovery by Stu Tolle set up the third Falcon touchdown giving the Falcons a 21-0 lead over Fresno State in the 1982 California Bowl.

1985 CALIFORNIA BOWL

Fresno State 51, BGSU 7 Dec. 14, 1985 - Bulldog Stadium - 32,554

Bowling Green	0	0	0	7	-	7
Fresno State	7	16	14	14	_	51

FS - Williams 10 run (Belli kick), 9:29, 1st qtr.

FS - Mosley 1 run (Belli kick), 8:02, 2nd qtr.

FS - Taylor 33 pass from Sweeney (Belli kick), 6:59, 2nd qtr.

FS - Safety, McClure tackled in end zone, 4:39, 2nd qtr.

FS - Taylor 53 pass from Sweeney (Belli kick), 10:08, 3rd qtr.

FS - Skipper 29 run (Belli kick), 3:09, 3rd qtr.

BG - Davis 18 run (Silvi kick), 14:28, 4th qtr.

FS - Baker 40 pass from Sweeney (Belli kick), 8:56, 4th qtr.

FS - Skipper 13 run (Belli kick), 5:57, 4th qtr.

Individual Leaders

Rushing

BG - Davis 7-78, Story 9-41; FS - J. Williams 18-94, Skipper 7-77 Passing

BG - McClure 22-42-3-254; FS - Sweeney 9-19-1-185

Receiving

BG - Schmelzle 7-84, Meehan 7-65; FS - Taylor 2-86, Baker 2-49

Team Statistics BG	FS
First Downs	15
Rushes/Yards36/89	48/225
Passing Yardage	194
Completions/Attempts/Int	10/20/1
Punts	7/47.4
Fumbles/Lost6/5	2/1
Time of Possession	27:51

The tone for what was expected to be one of the most evenly-matched California Bowls, came earlier in the week when BGSU head coach Denny Stolz told the team before their Wednesday practice he would be leaving after the bowl game to accept the head coaching job at San Diego State.

An indication of what was ahead for the Falcons in the game came early in the first quarter when, trailing 7-0, they drove to the Bulldog one-yard line where they fumbled the ball away in the end zone, the first of five on the day and the same number they had committed in the first 11 games of the season. Fresno State would score the next 37 points before BG would hit paydirt.



Wide receiver Mark Szlachcic (#84) had 11 receptions, two for touchdowns, for a school-record 189 yards in the 1991 California Bowl.

1991 CALIFORNIA RAISIN

BOWL

BGSU 28, Fresno State 21

Dec. 14, 1991 - Bulldog Stadium - 34,877

Bowling Green	14	7	0	7	-	28
Fresno State	7	7	0	7	-	21

BG - Landman 5 pass from Smith (Leaver kick), 9:01, 1st qtr.

BG - Szlachcic 29 pass from White (Leaver kick), 7:19, 1st qtr.

FS - Barsotti 3 run (Mahoney kick), 2:27, 1st qtr.

BG - Szlachcic 9 pass from White (Leaver kick), 12:39, 2nd qtr.

FS - Daigle 57 run (Mahoney kick), 11:17, 2nd qtr.

BG - Smith 1 run (Leaver kick), 13:15, 4th qtr.

FS - Thompson 5 pass from Barsotti (Mahoney kick), 9:11, 4th qtr.

Individual Leaders

Rushing

BG - Jackson 16-59, Smith 13-46; FS - Neal 14-78, Daigle 8-77

Passing

BG - White 18-30-2-263; FS - Barsotti 25-36-1-286 Receiving



BG - Szlachcic 11-189, Redd 2-47; FS - Rivers 6-84	, Winans 3-66	
Team Statistics	BG	FS
First Downs	22	24
Rushes/Yards	39/115	42/198
Passing Yardage	268	286
Completions/Attempts/Int.	19/31/1	25/36/1
Punts	4/31.5	3/32.0
Fumbles/Lost	2/1	2/2
Time of Possession	30:46	29:14

Not even being a double-digit underdog against Fresno State could keep the Falcons from completing its storybook season under first-year head coach Gary Blackney.

And the script for this game was all Hollywood.

The first quarter would have led the fans to believe it might take 40 or 50 points to win the game as the Falcons scored touchdowns on their first two possessions and the Bulldogs would get one of those back before the quarter was over.

The scoring continued early in the second stanza as BG's Erik White and Mark Szlachcic hooked up for a second time. But, FSU came right back on their next possession with Anthony Daigle running 57 yards to cut the deficit in half going to the lockerroom.

The defenses took over in the third quarter, each allowing just 65 yards total offense. Late in the quarter, FSU placekicker Derek Mahoney missed a 26-yard field goal, the most significant scoring opportunity of the quarter.

BG scored early in the final stanza moving 80 yards after the missed field goal to build another 14-point lead.

FSU came right back to score, driving 71 yards as quarterback Mark Barsotti completed five-of-six passes, connecting with tight end Marty Thompson from five yards out.

After three changes of possession, FSU started the final drive of the game from their one-yard line, after an interception, with 2:29 remaining.

FSU used its last time out with 24 seconds left and the Bulldogs just nine yards away from the needed touchdown. After a running play for six yards and two incomplete passes, the final play of the game would determine the outcome with three seconds left.

The BG defense rose to the occasion covering all FSU receivers and Barsotti threw incomplete with BG linebacker Kevin O'Brien pressuring. It was BG's first bowl win.

BG won its 11th game making Blackney one of only three coaches in NCAA history to win 11 games in their first season as a head coach.

1992 LAS VEGAS BOWL

BGSU 35, Nevada 34

Dec. 18, 1992 - Sam Boyd Silver Bowl - 15,476

Bowling Green	14	14	0	7	-	35
Nevada	3	0	21	10	-	34

BG - Smith 10 pass from White (Leaver kick), 11:27, 1st qtr.

N - Terelak 30 field goal, 8:22, first qtr.

BG - Jackson 4 run (Leaver kick), 2:28, 1st qtr.

BG - White 8 pass from Smith (Leaver kick), 7:54, 2nd qtr.

BG - Jackson 17 run (Leaver kick), 4:46, 2nd qtr.

N - Senior 5 pass from Vargas (Terelak kick), 8:13, 3rd qtr.

N - Holmes 5 run (Terelak kick), 5:32, 3rd qtr.

N - Matter 3 pass from Vargas (Terelak kick), 3:46, 3rd qtr.

N - Reeves 3 run (Terelak kick), 12:41, 4th qtr.

N - Terelak 19 field goal, 7:13, 4th qtr.

BG - Hankins 3 pass from White (Leaver kick), :22, 4th qtr.

Individual Leaders

Rushing

BG - Jackson 22-113, Smith 12-27; NV - Holmes 18-62

Passing

BG - White 24-40-0-245; NV - Vargas 24-40-0-283

Receiving

BG - Smith 7-68, Szlachcic 5-51, McElroy 3-49; NV - Reeves 8-92, King 5-88, Senior 6-84

Team Statistics	BG	NV
First Downs	25	21
Rushes/Yards	41/157	35/94
Passing Yardage	253	344
Completions/Attempts/Int.	25/41/0	29/49/0
Punts	5/23.2	4/16.7
Fumbles/Lost	0/0	3/2
Time of Possession	33:35	26:25

In the inaugural Las Vegas Bowl, which replaced the California Bowl, the Falcons faced the high-powered offense of the University of Nevada.

In a game in which the punting game took center stage, the Falcons won the first half and Nevada the second half, but a late BG touchdown proved to be the difference.

The Falcons scored on their first four possessions to grab a 28-3 halftime lead. BG had 267 first-half yards to just 116 for the Wolfpack as they had an 18-6 edge in first downs.


In the second half, it was Nevada quarterback Chris Vargas' turn. He had engineered six Nevada comeback victories in three years coming off the bench, including an NCAA-record 35-point comeback against Weber State

Nevada scored three touchdowns in the third quarter with punts of five and seven yards by BG setting up the first two scores. The Wolfpack's third score was set up by a high snap from center on a BG punt.

Nevada finally took the lead with 12:41 left in the game and looked to possibly put the game away with a field goal with 7:13 left, ending their run of 31 unanswered points.


Bowling Green then moved to the Nevada six-yard line before turning the ball over on downs. After holding the Wolfpack to one first down, Nevada punter Steve Lester had the center snap go through his hands setting up the Falcons at the Wolfpack 15-yard line with 1:45 remaining.

A 12-yard Erik White to Mark Szlachcic connection on first down put the Falcons on the three-yard line. After two runs and a pass did not net any yardage, White found Dave Hankins alone in the back of the end zone on fourth down with 22 seconds left. Placekicker Brian Leaver made the PAT for the winning points and BG's second consecutive bowl win.



Zeb Jackson gave BGSU a 28-7 lead against Nevada.





2003 MOTOR CITY BOWL

BGSU 28, Northwestern 24 Dec. 26, 2003 - Ford Field - 51,286

Northwestern	7	3	7	7	-	24
Bowling Green	0	7	7	14	-	28

NU - Herron 40 yd run (Huffman kick), 7:52, 1st qtr.

NU - Huffman 31 yd field goal, 13:12, 2nd qtr.

BG - Harris 4 yd run (Suisham kick), 7:57, 2nd qtr.

NU - Wright 77 yd run (Huffman kick), 14:14, 3rd qtr.

BG - Magner 7 yd pass from Harris (Suisham kick), 9:10, 3rd qtr.

BG - Sanders 11 yd pass from Harris (Suisham kick), 11:32, 4th qtr.

NU - Herron 2 yd run (Huffman kick), 10:01, 4th qtr.

BG - Magner 3 yd pass from Harris (Suisham kick), 4:06, 4th qtr.

Individual Leaders

Rushing

BG - Harris 21-68, Pope 11-23, Lane 2-1; NU Wright 21-237, Herron 12-80, Basanez 10-41, Jenkins 2-5

Passing

BG - Harris 38-50-3-386, Magner 0-1-0-0; NU Basanez 7-15-0-58 Receiving

BG - Magner 12-97, Sharon 7-93, Sanders 5-74, Hawkins 3-36, Pope 3-25, McGrady 3-25, Lane 3-17, Jarrett 2-19; NU - Philmore 3-43, Wright 2-11, Jordan 1-6, Kunle 1--2

Team Statistics	NU	BG
First Downs	16	30
Rushes/Yards	357	88
Passing Yardage	58	386
Completions/Attempts/Int.	7/15/0	38/51/3
Punts	5-172	3-138
Fumbles/Lost	2/2	0/0
Time of Possession	25:52	34:08

Northwestern took away Bowling Green's running game. So Josh Harris beat the Wildcats through the air. Harris passed for 386 yards and three touchdowns to lead Bowling Green to a 28-24 victory over Northwestern in the Motor City Bowl. It was the first postseason meeting ever between schools from the MAC and Big Ten.

Bowling Green took the lead for good on Harris' 3-yard touchdown pass to Cole Magner with 4:06 left. Harris, who also ran for a TD, set a Motor City Bowl and BGSU record for completions with 38 in 50 attempts. It also marked the third fourth-quarter rally for BGSU against a Big Ten squad (Northwestern in 2001 and Purdue in 2003). Magner also set a game record for catches, finishing with 12 for 97 yards and two touchdowns.

Jason Wright ran for 237 yards on 21 carries and finished with 336 all-purpose yards for Northwestern. He had a 77-yard TD run - the second-longest run in Motor City Bowl history - to give the Wildcats a 17-7 lead early in the third quarter and an 88-yard kickoff return early in the fourth to set up Noah Herron's 2-yard touchdown run that made it 24-21.

Bowling Green used two 80-yard scoring drives to take a 21-17 lead early in the fourth. Harris threw a 7-yard TD pass to Magner, and put the Falcons on top with an 11-yarder to Steve Sanders.

Northwestern opened the scoring on Herron's 40-yard fourth-down run in the first quarter, and made it 10-0 on Brian Huffman's 31-yard field goal. Bowling Green answered with a 67-yard drive, capped by Harris' 4-yard run.



Bowling Green quarterback Josh Harris (left) was named co-MVP of the 2003 Motor City Bowl after leading the Falcons to a 28-24 comeback win over Northwestern, giving the MAC its first-ever postseason win over a Big Ten foe. Harris set a Motor City Bowl record by completing 38-of-50 passes for 386 yards and three TDs. Harris finished his career with 7,503 yards passing, 2,473 yards rushing and 104 TDs responsible for. Falcon head coach Gregg Brandon (right) led all NCAA IA first-year head coaches in victories by leading the Falcons to an 11-3 record.





2004 GMAC BOWL

BGSU 52, Memphis 35

Dec. 22, 2004 - Ladd Peebles Stadium - 24,000 (Est.)

Memphis	7	21	0	7	-	35
Bowling Green	21	14	7	10	-	52

BG - Pope 1 yd run (Suisham kick), 10:24, 1st qtr.

BG - Sharon 18 yd pass from Jacobs (Suisham kick), 9:37, 1st qtr.

UM - Doucette 42 yd pass from Wimprine (Gostkowski kick), 6:51, 1st qtr.

BG - Sharon 36 yd pass from Jacobs (Suisham kick), 4:39, 1st qtr.

UM - Kelley 60 yd pass from Wimprine (Gostkowski kick, 14:43, 2nd gtr.

BG - Sanders 31 yd pass from Jacobs (Suisham kick), 9:54, 2nd qtr.

UM - Avery 38 yd pass from Wimprine (Gostkowski kick), 6:41, 2nd qtr.

UM - Williams 31 yd run (Gostkowski kick), 3:37, 2nd qtr.

BG - Sanders 17 yd pass from Jacobs (Suisham kick), :37, 2nd qtr.

BG-Pope 13 yd pass from Jacobs (Suisham kick), 3:18, 3rd qtr.

BG-Suisham 37 yd field goal, 14:09, 4th qtr.

BG-Pope 1 yd run (Suisham kick), 8:01, 4th qtr.

UM-Doucette 14 yd pass from Wimprine (Gotskowski kick), 3:48, 4th qtr.

Individual Leaders

Rushing

BG - Pope 28-151, Lane 5-36; UM- Williams 18-120

Passing

BG - Jacobs 26-44-1 365; UM-Wimprine 26-39-1 324

Receiving

BG - Sanders 7-123, Sharon 5-117, Magner 9-68, Hawkins 2-25, McGrady 2-19, Pope 1-13; UM - Kelley 4-108, Doucette 2-56, Avery 3-51, Gideon 6-38.

Team Statistics	UM	BG
First Downs	21	29
Rushes/Yards	27/90	43/193
Passing Yardage	324	365
Completions/Attempts/Int.		26/44/1
Punts		4/127
Fumbles/Lost	2/1	1/1
Time of Possession	26:37	33:23

Omar Jacobs went from Bowling Green's question mark to the Mid-American Conference's latest star quarterback. Jacobs capped a marvelous sophomore season by passing for 365 yards and five touchdowns to lead the Falcons to a 52-35 victory over Memphis in the GMAC Bowl.

The Falcons (9-3) turned a shootout into a blowout after leading 35-28 at halftime to win their fourth consecutive bowl game. Jacobs got them started with four first-half touchdown passes - two apiece to Charles Sharon and Steve Sanders helped carry them the rest of the way. Pope ran 28 times for 151 yards and a pair of 1-yard touchdowns. He also caught a 13-yard pass for the only score of the third quarter. The Tigers (8-4), playing in back-to-back bowl games for the first time, couldn't keep up with the nation's No. 4 offense, which totaled 558 total yards.

Jacobs, whose 41 touchdown passes led the nation and set a Mid-American Conference record, completed 26-of-44 passes with an interception to earn Most Valuable Player honors.

At halftime, the teams seemed poised to take aim at the 2001 GMAC Bowl, the highest scoring bowl game in history with 125 combined points for Marshall and East Carolina. The offenses stopped themselves early in the third quarter. Jacobs threw only his fourth interception of the season to give the Tigers the ball at Bowling Green's 41. Memphis tried to go for it on fourth down but was twice penalized for having 12 men on the field. Bowling Green made it 42-28 on the ensuing possession with Pope slipping underneath for a 13-yard touchdown catch on third-and-7. The Tigers then squandered another trip across midfield when a scrambling Wimprine fumbled the ball and Bowling Green's Mike Thaler recovered 31 yards behind the line of scrimmage to set up a field goal. Even the weather worked in the offenses' favor, however, with a driving rainstorm subsiding a few minutes before kickoff to clear the way for Jacobs and Wimprine to go to work. They took full advantage. Jacobs capped his four-touchdown half with a 17-yarder to Sanders, who reached over defensive back Cameron Essex in the end zone with 37 seconds left.

Not surprisingly, it was a night for offensive records. Jacobs set the MAC record with his 41st overall touchdown rushing or passing in the first quarter, adding four more. He also joined Ben Roethlisberger and Byron Leftwich as the league's only 4,000-yard passers. The Falcons also set the MAC record for scoring average in a season.



The Falcons enjoy the post-game celebration following their 52-35 victory over Memphis in the 2004 GMAC Bowl. Game MVP Omar Jacobs threw a bowl-record five TD tosses.



2007 GMAC BOWL

BGSU 7, Tulsa 63

Jan. 6, 2008 - Ladd Peebles Stadium

BGSU	0	0	7	0	-	7
Tulsa	21	14	14	14	-	63

TLS - Adams 1 yard run (Tracy kick) 3:57, 1st

TLS - Johnson 13 yard pass from Smith (Tracy kick) 0:25, 1st

TLS - Whitmore 19 yard run (Tracy kick) 0:09, 1st

TLS - Grooms 4 yard pass from Adams (Tracy kick) 0:56, 2nd

TLS - Adams 19 yard pass from Smith (Tracy kick) 3:22, 2nd

TLS - Johnson 14 yard pass from Smith (Tracy kick) 2:11, 3rd

BG - Williams 78 yard kickoff return (Vrvilo kick) 3rd

TLS - Smith 2 yard run (Tracy kick) 3:45, 3rd

TLS - Clay 3 yard pass from Smith (Tracy kick) 3:00, 4th

TLS - Whitmore 6 yard pass from Smith (Tracy kick) 4:30, 4th

	BG	TLS
First Downs	13	34
Rushing	34-46	39-238
Passing	183	324
Total Plays-Yards	61-229	86-562
Fumbles: NoLost	4-4	0-0
Penalties: NoYards	4-37	3-25
Punts: NoYards	5-38.6	5-42.0
Kickoff Returns: NoYards	10-221	2-46
Punt Returns: NoYards	2-0	0-0
Time of Poss.	31:05	28:55

Leaders

Rushing	Att.	Yds.	TD	Long
T. Adams (Tulsa)	17	112	1	15
T. Sheehan (BGSU)	7	21	0	23
Passing	Comp.	Att.	Yds.	TD
P. Smith (Tulsa)	27	45	312	5
T. Sheehan (BGSU)	14	19	141	0
Receiving	No.	Yds.	TD	Long
J. Meyer (Tulsa)	5	97	0	26
F. Barnes (BGSU)	5	71	0	32

Hurricane Paul Smith and the nation's top-rated offense turned a little charity into a lot of history in the GMAC Bowl.

Smith had his NCAA-record 14th consecutive 300-yard passing game, and Tulsa converted four fumble recoveries into first-half touchdowns on the way to a 63-7 win over Bowling Green in the 2007 GMAC Bowl.

With all that help, the Golden Hurricane (10-4) ran up a 35-0 halftime lead and capped coach Todd Graham's first season by reaching 10 wins for the first time since 1991.

Smith passed for 312 yards and five touchdowns. He broke the record of 13 300-yard efforts in a row he shared with BYU's Ty Detmer, whose streak stretched over the 1989 and 1990 seasons.

He and Tarrion Adams joined Houston's David Klingler and Chuck Weatherspoon as the NCAA's only 5,000-yard passing and 1,000-yard rushing tandems.

Tulsa outgained Bowling Green (8-5) 562-229 in total yards.

Adams scored touchdowns running, passing and receiving before halftime and ran for 112 yards. Trae Johnson caught two scoring passes.

Bowling Green, which had won four consecutive bowl games, lost three fumbles in its own territory in the first quarter and never recovered.

Quarterback Tyler Sheehan was helped off the field with a left ankle injury with 24 seconds left in the first half and didn't return. Sheehan passed for 141 yards and ran for another 21.

Still throwing the ball despite the large lead late in the fourth quarter, the Golden Hurricanes became the first team in NCAA history to have a 5,000-yard passer, 1,000-yard rusher and three 1,000-yard receivers. Smith came in needing 247 yards along with 45 yards receiving from Charles Clay, who reached the milestone with several catches midway through the fourth quarter and finished with 11 for 69 yards.

The Mid-American Conference had won five of six GMAC Bowls before the Falcons' fall.

Down 42-0, Bowling Green got on the board when Roger Williams scored on a 78-yard kick return early in the third quarter for the Falcons' only points. It was the first kickoff return for a touchdown in the history of the GMAC Bowl.

Despite the loss the 2007 season was a very impressive one for the Orange and Brown, who finished the year with an 8-5 record, matching Central Michigan for the most overall wins in the conference.

The Falcons, who were picked to finish fifth in the East Division, finished MAC play with a 6-2 record, finishing in a three-way tie for tops among the East



Roger Williams scores on a 78 yard kickoff return, the first-ever kickoff return for a touchdown in the history of the GMAC Bowl.



FALCON BOWL-GAME RECORDS

INDIVIDUAL RECORDS	
RUSHING	44 CL: O
	e vs. Memphis, 2004; Zeb Jackson, vs. Nevada, 1992
Long	
PASSING	
	50, Josh Harris, vs. Northwestern, 2003
	38, Josh Harris, vs. Northwestern, 2003
	3, Brian McClure, vs. Fresno State, 1985
	LeRoy Smith, vs. Nevada, 1992 (to QB Erik White)
	mith, vs. Fresno State, 1991 (to TE Brent Landman)
	760, Josh Harris, vs. Northwestern, 2003 (38/50)
	42, Jim Potts to Larry Smith, vs. Fresno State, 1961
_	
RECEIVING	12 C-1- Marin N
	2, Steve Sanders, vs. Memphis, 2004
	2, Cole Magner vs. Northwestern, 2003
	2, Mark Szlachcic, vs. Fresno State, 1991
	25.0, Roger Reynolds, vs. Fresno State, 1961 2/50)
recovered and ran ball into end zone	Simpleted pass to Greg Taylor, who fulfibled, & Too
SCORING	40 PV P
	3, P.J. Pope, vs. Memphis, 2004
	7, Shaun Suisham, vs. Memphis, 2004
	,,,,,
PUNTING	
	7, Jim Phelps, vs. Fresno State, 1982
	279, Jim Phelps, vs. Fresno State, 1982
Long	51, Jim Phelps, vs. Fresno State, 1982
TOTAL OFFENSE	
	71, Josh Harris, vs. Northwestern, 2003
Yards	454, Josh Harris, vs. Northwestern, 2003
KICK RETURNS	
	2, Charles Sharon, vs. Northwestern, 2003
Punt Return Varde	2, Charles Sharon, vs. Northwestern, 2003
11vg. pci i K	
* minimum 2 returns	
INTERCEPTIONS	2 Martin Rayloss vo Essans State 1002
	2, Martin Bayless, vs. Fresno State, 1982
	23, Arch Tunnell, vs. Fresno State, 1961 (1/23)
_	· · · · · · · · · · · · · · · · · · ·
FUMBLES Europles Forced	2, Keon Newson vs. Northwestern, 2003
i unides l'otecu	2, ixcon rewson vs. morunwestern, 2003
TEAM RECORDS	
POINTS	FA 35 11 200
Points. Game	52. vs. Memphis, 2004

Points, Game Points, Half ..

Points, Quarter

FIRST DOWNS	
First Downs	30, vs. Northwestern, 200
FD Rushing	
FD Passing	
FD Penalty	
RUSHING	
Rushing Attempts	44 via Europea State 100
Net Beelder Verde	44, Vs. Fresho State, 198
Net Rushing Yards	193, vs. Mempnis, 200
PASSING	
Attempts	51, vs. Northwestern, 200
Completions	38, vs. Northwestern, 200
Most Interceptions	3 vs. Northwestern, 200
	3, vs. Fresno State, 198
Fewest Interceptions	
Yards	
Tardo	
TOTAL OFFENSE	
Plays	
Yards	
Average per play	6.4, vs. Memphis, 200
PENALTIES	
Most Penalties	11 vs. Fresno State, 198
Most Penalty Yards	
Fewest Penalties	
Fewest Penalty Yards	
rewest renaity raids	14, vs. Mempins, 200
INTERCEPTIONS	
Most Interceptions	
Most Return Yards	24, vs. Fresno State, 198
Fewest Interceptions	0, vs. Nevada, 199
Fewest Return Yards	
PUNTING	
Punts	7 vs. Erospo Stato 108
Yards	
Avg	46.0, vs. Northwestern, 200
PUNT RETURNS	
Returns	2, vs. Northwestern, 200
Yards	
Avg	
	1210, 101 110 110
KICKOFF RETURNS	
KOR	10 vs. Tulsa, 200
Yards	
	22.1, vs. Tulsa, 2007 (10/221
YardsAvg	
Yards Avg TIME OF POSSESSION	
YardsAvg	



.......... 52, vs. Memphis, 2004 . 35 (1st), vs. Memphis, 2004 . 21 (1st), vs. Memphis, 2004

ATTENDANCE

ATTENDANCE 51,286, vs. Northwestern, 2003 36, 932 vs. Tulsa, 2007 34, 877, vs. Fresno State, 1991 33,145, vs. Fresno State, 1961 32, 554, vs. Fresno State, 1985



BGSU HISTORY • ALL-MAC PERFORMERS

First Team ALL-MAC Selections
Fred Durig (HB)
1953
1954Jack Hecker (E)
1955Jack Hecker (E)Kenneth Russell (T)
Fred Koch (T)
1956Kenneth Russell (T)
Tim Murnen (G)
Jack Giroux (FB)
1957Tim Murnen (G)
Larry Baker (T)
Bob Zimpfer (T)
Tom Colaner (E)
1959Ron Blackledge (E)
Bob Zimpfer (I)Bob Colburn (QB)
Bernie Casey (HB)
1960Jerry Croft (T)
Jerry Colaner (G)
1961Dick Newsome (G)
1962Bob Reynolds (T)
Ed Bettridge (C)
Asa Elsea (K)
1963 Jay Cunningham (HB)
1964Jay Cunningham (HB)
Jerry Jones (T)
Stew Williams (FB)
Heath Wingate (C)
Jamie Rivers (E)
Joe Souliere (HB)
Stew Williams (FB)Heath Wingate (C)
1966Jamie Rivers (E)
Dick Wagoner (DB)
1967Charles Burley (LB)
1968 Eddie Jones (SE)
Bob Zimpfer (FL)
Phil Villapiano (DE)
1971Paul Miles (TB)
John Czerwinski (T)
Dennis Maupin (C) 1972
John Czerwinski (T)
Fred Sturt (G)
Tom Hall (DT)
1973Paul Miles (TB)Phil Polak (FB)
1974Dave Preston (RB)
1975Steve Studer (C)
1976John Obrock (I) 1978Jeff Groth (FL)
Mike Wright (QB)
1979John Spengler (PK)
1980
Bryant Jones (RB)
Jim Phelps (P)
1982Martin Bayless (DB)
Mark Emans (LB)Brian McClure (QB)
Jim Phelps (P)
Shawn Potts (WR)
Andre Young (DT) 1983Martin Bayless (DB)
Mark Emans (LB)
Brian McClure (QB)


	Iim Phelos (P)
1984	Brian McClure (QB)
	Mark Dowdell (TE)
4005	
1985	Stan Hunter (WR)
	Mike Estep (OG)
	Domand White (QD)
	Melvin Marchall (DB)
	Greg A. Johnson (P)
1986	Paul Schweitzer (LB)
	John Hunter (LB)
	Greg A. Johnson (P)
1987	Joe Foley (DE)
	John Hunter (LB)
1988	Kyle Kramer (DB)
1989	Kon Heard (WK)
1000	Cris Snale (P)
1990	Terry Wilcon (DB)
	Mark Rose (DI)
1991	
1992	. Mark Szalchcic (WR)
	Joe Wyse (OL)
	Erik White (OB)
	Kevin O'Brien (OLB)
	Artie Mangham (ILB)
1993	Joe Wyse (OL)
	Zeb Jackson (RB)
	Rameir Martin (WR)
	Vince Palko (ILB)
	Bob Dudley (DL)
	Clint Frazier (DL)
1994	Ronnie Redd (WR)
	01 10 1 (0.5)
	Chad Bukey (OL)
	Chad Bukey (OL) Ryan Henry (QB)
	Chad Bukey (OL) Ryan Henry (QB) Brian Leaver (PK)
	Chad Bukey (OL) Ryan Henry (QB) Brian Leaver (PK) Vince Palko (LB)
	Chad Bukey (OL) Ryan Henry (QB) Brian Leaver (PK) Vince Palko (LB) Greg Cepek (DL) George Johnson (DB)
1995	Chad Bukey (OL) Ryan Henry (QB) Brian Leaver (PK) Vince Palko (LB) Greg Cepek (DL) George Johnson (DB) Chad Bukey (OL)
1995	Chad Bukey (OL) Ryan Henry (QB) Brian Leaver (PK) Vince Palko (LB) Greg Cepek (DL) George Johnson (DB) Chad Bukey (OL) Derek Schorejs (PK)
1995	
1995	
1995	
1995	
1995	
1995	
1995	
1995	
1995	
1995	
1995	
1995	
1995	
1995	
1995	
1995	
1995	
1995	
1995	
1995	
1995	
1995	
1995	
1995	
1995	
1995	
1995	
1995	
1995	
1995	
1995	

	Dance Hopman (HD)
	Kuss Hepner (Hb)
	Jerry Dianiska (FB)
1960	Bob Bird (T)
	L' D- tt- (OD)
	Jim Potts (QB)
	Don Lisbon (HB)
1961	Bob Reynolds (T)
	Russ Hepner (HB)
	Roger Reynolds (HB)
	Roger Reynolds (11D)
	Lou Youskievicz (C)
1962	Jay Cunningham (HB)
1963	T C (E)
1905	10m Sims (E)
	Bill Violet (G)
	Jim Wisser (FR)
40.44	Jili Wisser (i b)
1966	
	Henry Orr (T)
	Pages Salamide (C)
	Roger Schiller (G)
	Joe Siesel (LB)
	Joe Sounere (S)
1967	Joe Green (MG)
	Dennis Zolciak (LB)
40.00	Dennis Zoiciak (ED)
1968	Larry Watson (C)
	Tom Standring (E)
	Davis Bosse (T)
	Dave Reese (1)
	Dennis Zolciak (LB)
	Jerry Macnovina (HB)
1969	Carl Battershell (T)
	Dave Finley (G)
	Vern Wireman (QB)
	Tom Lloyd (T)
	Pob Cimmons (LD)
•••••	DOD SIMILIONS (LD)
1970	Bob Simmons (LB)
	Tom Merlitti (LB)
	Lawrence Kelly (S)
1971	Jerry Fields (FB)
	Fred Sturt (G)
	Lauren Mondon (DT)
	Larran Meador (D1)
	Julius Livas (DB)
1972	John Villapiano (LB)
	Myron Wilson (DB)
	Greg Meczka (TE)
1973	Roger Wallace (SE)
	John Jacoust (T)
	Kevin Taylor (DE)
	Tom Hall (DT)
1974	Storio Studer (C)
1774	D II II (C)
	Dave Kulik (G)
	Gene Jones (T)
	Zitt Thompson (DD)
1975	Dan Saleet (FB)
	Dave Preston (TB)
	Cons Isaas (OT)
	Gene Jones (O1)
	Dave Brown (MG)
	Sherrill Jackson (DB)
1076	1 CC C 1 (CE)
1976	
	Mark Miller (OB)
	Alex Prosak (D1)
	Greg Kampe (DB)
1977	
	Jack Williams (DT)
	Doug Smith (OG)
1978	
1979	Bob Harris (OT)
	1 m ross (DE)
1980	Martin Bayless (DB)
1981	Pat Kennedy (DE)
	Jac Tomasello (DB)
	Craig Valentine (DT)
4008	Grang valendine (D1)
1982	Greg King (OG)
	Chin Otton (TD)
	Cinp Otten (1B)
	Greg Taylor (WR)
1983	Stan Hunter (W/P)
	weivin marshall (DB)
1984	Greg King (OG)
1984	Greg King (OG)
1984	Greg King (OG) Shawn Simms (DE)
1984	Greg King (OG) Shawn Simms (DE)


Troy Dawson (LB)
Greg A. Johnson (P)
1985Greg Meehan (WR)
Eric Helgesen (C)
Paul Silvi (PK)
Vince Villanucci (DL)
1986Mark Nelson (OT)
Joe Foley (LB)
Kyle Kramer (DB) 1987Rich Dackin (QB)
Mike Otten (RB)
Ray Redd (DB)
1988
Reggie Thornton (WR)
1990Pat Jackson (TE)
Duane Crenshaw (LB)
1991
Paul Harris (DL)
1992Brad Long (TE)LeRoy Smith (RB)
Bob Dudley (DL)
Ken Burress (DB)
1993Lee Boyer (OLB)
Trevor Stover (TE)
Jason Peters (OL)
1996
1997Damron Hamilton (WR)
1998Kurt Gerling (WR)
Andy Pollock (P)
1999Rob Fehrman (OL)Joe O'Neill (LB)
2000
2001 Khary Campbell (LB)
2002 Dennis Wendel (OL)
Janssen Patton (CB)
2003Josh Harris (QB
2004Scott Mruczkowski (OL) Kory Lichtensteiger (OL)
Shaun Suisham (K)
P.J. Pope (RB)
Daniel Sayles (LB), Hon Mention. 2005Charles Sharon (WR)
Derrick Markray (OL)
Terrill Mayberry (DB)
2006 Tound White 4 D
2007P.J. Mahone (DB)
2007P.J. Mahone (DB)Drew Nystrom (OL)
2007P.J. Mahone (DB)Drew Nystrom (OL) Third Team ALL-MAC Selections
2007P.J. Mahone (DB) Drew Nystrom (OL) Third Team ALL-MAC Selections 2007Tyler Sheehan (QB)
2006
2007
2007

...Chuck Ramsey (G)






1956 Team (8-0-1 Overall, 5-0-1 MAC)
Seated (I-r): John Galyas, Dick Bruck, Joe DeLuca, Don Nehlen, Kenny Russell, Harold Peek, Jack Giroux, Dan Hurst, Larry Kent, Tim Murnen, Karl Koepfer, Carlos Jackson. 2nd row: Jim Dreher, Vic DeOrio, Bob Morrill, Dale Pittman, Greg Mee, Jim Young, Frank D'Eramo, Larry Baker, Ed Janeway, Jerry Milazewski, Bill Page, Mahlon Rouch, Ray Bennett, Jim Derr, Bob Ramlow, Brian Lewis, Bill Spencer, Don Cole. 3rd row: Larry Kelly, Pat Collins, Bill Lyons, Sturgal Russell, Jay Knierim, Jim Cordiak, Ray Reese, Max Schindler, Bob Vannett, Norm Salminen, John Valentine, Dan Zunk, Don McFayden, Joe Bates, Dale Huston, Eddie Mack, Freddie Churchill. Not Pictured: Charles Perry; Doyt Perry, head coach; Bob Gibson, assistant coach; Bill Gunlock, assistant coach; Bob Dudley, assistant coach; Bruce Bellard, assistant coach; Forrest Creason, assistant coach.




1959 Team (9-0-0 overall, 6-0-0 MAC) - National College Division Champions

Front Row (I-r): Bob Gibson, assistant coach; Chuck Ramsey, Ken Whalen, Al Hoover, Tom Colaner, Bob Zimpfer, Bob Colburn, Jerry Roberts, Dan Roberds, Dave McClain, Doyt Perry, head coach. 2nd row: Bob Dudley, assistant coach; Al Junior, John Ruper, Jerry Dianiska, Glenn Fitch, Joe Spilewski, Ron Blackledge, Jim Grant, Lou Youskievicz, Russ Hepner, Seb LaSpina, graduate assistant. 3rd row: Jim Ruehl, assistant coach; Jim Andrews, Ron Isgro, Jerry Colaner, Bob Bird, Ralph White, Dick Vura, Clarence Mason, Bernie Casey, Chuck Comer, Glenn Sharp, head equipment manager. 4th row: Dick Young, assistant coach; Jack Harbaugh, Arch Tunnell, Ed Travis, Ed Phillips, Dave Radlinski, Bob Reublin, Roger Klicman, Fred Elliott, Ken Fink, Al Studer, Steve Morton, student manager. 5th row: Jim Young, assistant coach; Mervin Ward, Al Kebl, Milt Levy, Jay Loescher, Wayne Mauk, Don Meister, Dick Hunt, Angelo Privitera, Joe Nussbaum, Jim Potts, Bill McKelvey, student manager. 6th row: Bill Mallory, assistant coach; Ray Kwiatkowski, Lloyd Dempsey, Dick Newsome, Chuck Pratt, Ron Williams, Karl Anderson, Jerry Croft, Jay Hershey, Larry Smith, John Galyas, graduate assistant.






1961 Team (8-2-0 overall, 6-1-0 MAC)
Front row (I-r): Don Meister, Russ Hepner, Jim Potts, Ken Fink, Angelo Privitera, Larry Smith, Ray Kwiatkowski, Arch Tunnell, Joe Nussbaum, Al Junior, Dick Newsome, Jerry Croft. 2nd row: Lou Youskievicz, Don Lisbon, Tom Hogrefe, Bert Kennedy, Al Studer, Bob Fearnside, Karl Anderson, Ed Bettridge, Asa Elsea, Ray Bell, Jay Dorsey. 3rd row: Larry Stebleton, Frank Hedges, Roger Reynolds, Tony Ruggiero, Walt Armour, Jim Wasserman, Terry Hartshorn, Doug Parrish, Gary Sherman, Bill Violet, Joe Grant. 4th row: Robert Crofchek, Robert Blue, Keith Sommer, John Doyle, John Haschak, Dick King, Larry Cook, Wayne Smith, Fred Koester, Earl Whiteside. 5th row: Bill Keller, Gary Whitaker, Ron Krueger, Moe Ankney, Fred Phillis, Ken Burke, Dick King, Jerry Ward, Bob Reynolds, Barry Weaver, Willis Jones. 6th row: Jim Ruehl, assistant coach; Mike Malmisur, graduate assistant; Dave McClain, graduate assistant; Dick Young, assistant coach; Bill Mallory, assistant coach; Doyt Perry, head coach; Bob Dudley, assistant coach; Bob Gibson, assistant coach; Tom Jennell, graduate assistant; Glenn Sharp, equipment manager; Al Sawdy, head trainer; Myron Carson.




1962 Team (7-1-1 overall, 5-0-1 MAC)
Front row (I-r): Asa Elsea, Tony Ruggiero, Roger Reynolds, Don Lisbon, Bill Keller, Tom Hogrefe, Gary Sherman, Bob Fearnside, Bob Reynolds, Bob Crofcheck, Jim Wasserman, Frank Hedges, Bert Kennedy. 2nd row: Bill Violet, Barry Weaver, Bill Ruiter, Ron Eaton, Fred Phillis, Ed Bettridge, Ken Burke, Mike Witte, Willis Jones, Bob Blue, Ray Bell, Fred Koester. 3rd row: Tony Trent, John Moyer, Ken Hockman, Jerry Harris, Moe Ankney, John Haschak, Tom Sims, Larry Cook, Jerry Ward, Mike Jenks, Paul Polen, Phil Baldwin. 4th row: Jay Cunningham, Wayne Smith, John Doyle, John Larson, Earl Scott, Ron Nestich, Lynn Robinson, Dave Seline, Jay Dorsey, Norm Limpert, Tom Reicosky, Steve Huzicko. 5th row: Bill Kren, Ken Gray, Truman Martin, Jim Wisser, Keith Hamilton, Bill Regnier, Mel Foels, Jim Jones, Earl Whiteside, Guy McCombs, Tony Lawrence, Gary Whitaker. 6th row: Wayne Ambrose, graduate assistant; Angelo Privitera, graduate assistant; Archie Tunnell, graduate assistant; Dick Young, assistant coach; Doyt Perry, head coach; Jim Ruehl, assistant coach; Bill Mallory, assistant coach; Bob Dudley, assistant coach; Bob Gibson, assistant coach; Ron Isgro, graduate assistant; Glenn Sharp, equipment manager; Dale Googins, assistant trainer.






1964 Team (9-1-0 overall, 5-1-0 MAC)
Front row (I-r): Tom Sims, Ken Hockman, Jerry Harris, Mel Foels, Lynn Robinson, Dave Seline, Norm Limpert, Jay Cunningham, John Larson, Tom Reicosky, Jerry Ward, Jim Wisser, Tony Trent, Jim Jones, Tony Lawrence. 2nd row: Russ Jacques, Joe Seisel, Jim Porowski, Heath Wingate, Joe Souliere, Frank Slessman, Dave Cramner, Dick Wagoner, Ray Feilitz, Jim Goings, Dwight Wallace, Mike Pricer, Tom Donohue, Tom Mako, Jerry Jones, Morris Williamson. 3rd row: Bill Bonezzi, Jerry Hunter, Jim Nolting, Bob White, Bob Hughes, John Jennings, Jim Grant, Bill Toth, Bob Heider, Frank Harpold, Bob Pratt, Tom Wright, Tony Fire, Lynn Baker, Bruce Burdick. 4th row: Tim Witte, Al McQuigg, Steward Williams, Phil Moses, Frank Williams, Henry Orr, Jamie Rivers, Bill Earhart, Mike Weger, Jim Violet, Nick Norman, Fritz Snider, Ed Helminger, Tom O'Leary, Paul Rolf, John Sohn. 5th row: Al Gibbs, graduate assistant; Ron Chismar, assistant coach; Chuck Pratt, graduate assistant; Bill Mallory, assistant coach; Bob Gibson, assistant coach; Doyt Perry, head coach; Bob Dudley, assistant coach; Jim Ruehl, assistant coach; Dick Young, assistant coach; Bill Violet, assistant coach; Jim Perry, graduate assistant; Willis Woods, graduate assistant. 6th row: Bill Jones, Charlie Crandall, Ken Kopke, Steve Thomas, Al Sawdy, Head Trainer; Dr. Henry Votsburger, team doctor; Glenn Sharp, equipment manager; Don Woods, John Banks.



1965 Team (7-2-0 overall, 5-1-0 MAC) - Co-Champions with Miami


Front row (1-r): Jerry, Jones, Tony Fire, Paul Rolf, Nick Norman, Tom O'Leary, John Jennings, Jim Violet, Bill Earhart, Dwight Wallace, Jim Grant, Bob Pratt, Ton Wright, Ed Helmlinger, Lynn Baker, Fritz Snider. 2nd row: Bob Wolfe, Joe Pearce, Joe Souliere, Joe Siesel, Heath Wingate, Henry Orr, Ray Fielitz, Jim Porowski, John Sohn, Charles Burley, Melvin Williams, Dick Wagoner, Dave Cramner, Larry Bresko, Jim Korpowski. 3rd row: Russ Jacques, Tom Mako, Frank Harpold, Mike Weger, Jim Perry, Bob Hannon, Dick Waring, Bob Heider, Tom Donohue, Paul Garrett, Ernie George, Phil Hapner, Dave Seiter, Frank Giganti. 4th row: Bob White, Jamie Rivers, Stew Williams, Al McQuigg, Tim Witte, Larry Smith, Dave Carpenter, John Shartle, John Gregory, Tom Luettke, Jerry Hunter, Bruce Burdick, Virgil Parker, Bill Becker, Chet Boyer, Roger Schmidt. 5th row: Don Woods, student manager; Ed Montgomery, student manager; John Banks, student manager; Glenn Sharp, equipment manager; Mel Foels, graduate assistant; Elliott Uzelac, assistant coach; Bill Violet, assistant coach; Fred Phillis, graduate assistant; Dick Young, assistant coach; Bob Colburn, graduate assistant; Tom Reicosky, assistant coach; Bob Dudley, assistant coach; Tom Kisselle, assistant coach; James Ruehl, assistant coach; Don Nehlen, assistant coach; Bob Gibson, head coach.





1982 Team (7-5-0 overall, 7-2-0 MAC) - California Bowl II Participant Front row (1-1): Greg Taylor, Chip Otten, Steve Swan, Larry Stratton, Dave Hagaman, Kevin Browning, Bryant Jones, Andre Young, Terry Gyetvai, Tom Glendening, Shawn Potts, Jim Schumann,


Front row (1-r): Greg Taylor, Chip Ötten, Steve Swan, Larry Stratton, Dave Hagaman, Kevin Browning, Bryant Jones, Andre Young, Terry Gyetvai, Tom Glendening, Shawn Potts, Jim Schumann, Rick Deutsch. 2nd row: Dean Hall, Mark Emans, Clarence Abernathy, John Meek, Jac Tomasello, Eric Barnard, Bruce Bangert, Greg King, Joe Prchlik, David Miller, John Downing, Randy Rowe, Dayne Palsgrove. 3rd row: Stan Brue, Charles Alcorn, Mark White, Ray Rockwell, Andy Stark, Stu Tolle, Don Gregoire, Tony Graham, Martin Bayless, Broderick Knight, Lamont Wagner, Bryan Meek, Jim Frericks. 4th row: Gene Hoffman, Mark Miller, Dan Schriner, Jim Gresbach, Gehad Youssef, Scott Mroczkowski, Ken Babich, Norm Recla, Vic Cales, Shawn Simms, Ted Shingleton, Scott Norris, Mike Welch, Steve Truchly. 5th row: Jim Phelps, Chris Neal, Paul Richards, Brian Johnson, Jim Riemland, Steve Schroeder, Trent Tate, Mark Rader, Harold Moore, Mark Dowdell, Kevin Talley, Pat O'Gara, Chris Hartman, Mike Foor, Vince Villanucci. 6th row: Darryl Story, Bill Kuhlman, Tim Lane, Doug Carrico, Mike Estep, Tom Dunn, Troy Dawson, Steve Bok, George Schmelzle, Andre Fullwood, Andre Jackson, Lawrence Lewis, Brian McClure, Glenn Shupe, Jerry Bayless. 7th row: Bill Jones, head trainer; Kurt McClurg, Judy Imhoff, Todd Music, Mark Stoessner, Vickie Graham, Rob Hassan, Dave Bittner, Doni Jones, Melvin Marshall, Stan Hunter, Joe Sharp, equipment manager; Randy Jones, Bruce Sanborn, Steve Iwanicki, Dan Ries, Dan Reiner. 8th row: Greg Polnasek, graduate assistant; Pete Riesen, assistant coach; Wayne Moses, assistant coach; Tim McConnell, assistant coach; Gerry Solomon, assistant coach; Denny Stolz, head coach; Scott Seeliger, assistant coach; Jim Heacock, assistant coach; Steve Devine, assistant coach; Kit Cartwright, assistant coach; Mark Smith, graduate assistant.



1985 Team (11-1-0 overall, 9-0-0 MAC) - California Bowl V Participant


Front Row (1-r): Gerald Bayless, Bill Kuhlman, George Schmelzle, Rick Mitchell, Sean Dykes, Mike Foor, Vince Villanucci, Brian McClure, Troy Dawson, Dan Schriner, Mike Estep, Greg Meehan, Chris Hartman, Norm Recia. 2nd row: Mark Polivka, Will Cox, Stan Hunter, Chris Neal, Joe Boxley, Bernard White, Doug Carrico, Rick Neiman, Stan Brue, John Kaplan, Dave Bittner, Paul Schweitzer, Andre Jackson, Melvin Marshall, Darryl Story. 3rd row: Mark Nelson, Dean Rutan, Joe Foley, Neal Mahoney, Jack Coppess, Mike Otten, Ray Redd, Rick Howard, Erik Johnson, Greg Johnson, John Hunter, Keith Best, Robert Rogers, Greg Studrawa, Chris Plescia. 4th row: Andre Vaughn, Eric Williams, Phil Walker, Michael Jackson, Tony Parker, Boh Adelsperger, Rod King, Mike Murray, Eric Helgesen, Mike Joyce, Doug Bitler, Ken Schriner, Bill McClure, Paul Silvi, Greg A. Johnson. 5th row: David Haynes, Fred Turner, Dean Bryson, Tony McCorvey, Derrick Gant, Mark Bongers, Lesley Harris, Jeff Sandru, Mike McGee, Ken Rankin, Eric Smith, Dennis Schiets, Tom Pope, Bill Whan, Ron Todd. 6th row: Phil Moser, Ronald Heard, Reggie Thornton, Derrick Carr, Jeff Davis, Ron Austin, David Kinzie, Pat Clarksean, Wayne Wright, Howard Copeland, Calvin Whitfield, Tom Bonham, Jerry Brocks, Ray Southard. 7th row: Kurt Barto, Assistant Trainer Chris Smalley, Terry Slattery, Steve Pritchard, Dave Kriceri, Kyle Kramer, Jason Zeller, Scott Beckley, Larry Lambright, Shawn Zimmerman, Ron Viscounte, Colby Latimer, Tom Addie, Anthony Bell, Mark Sparger. 8th row: Bill Jones, head trainer; Mike Messaros, assistant trainer; Dave Ferkens, Ron Dunn, Bruce Sanborn, Jay Stelzer, Jim Carozza, Dave Wadley, Joe Sharp, equipment manager; Dayne Palsgrove, graduate assistant; Brian Rock, graduate assistant. 9th row: Scott Duncan, assistant coach; Mark Miller, assistant coach; Jon Moke, assistant coach; Denny Stolz, head coach; Ray McCartney, graduate assistant; Reggie Oliver, assistant coach; Ed Schmidt, assistant coach; Mark Smith, assistant coach; Jan Quarless, assistant coach; Denny Stolz,





1991 Team (11-1-0 overall, 8-0-0 MAC) - California Raisin Bowl Champions


Front row (I-r): Nick Sims, D.J. Ogilvie, Brett Landman, Matt Kregel, Steve Wilbourne, Mark Ross, Paul Harris, Joe Brechun, Todd Powell. 2nd row: Brian Riffle, student trainer, Annette Davidson, assistant trainer, Derek Tefft, student trainer, Brian Sherman, Matt Zelina, Terry Wilson, Pat Gucciardo, Todd Currence, Scott Lindsay, Mike Calcagno, Rachel Zay, student trainer, Hugh Hendrix, student trainer, 3rd row: Chris Henwood, Artie Mangham, Paul Seeley, Dave Bielinski, Mark Szlachcic, Jerry Beattie, Kevin O'Brien, Erik White, Pat Dutson, Pete Kowalski, Brian Nartker, Mike Haack, Bill Jones, head trainer. 4th row: LeRoy Smith, Ken Burress, Carlos Brooks, Nick Eppert, Tony Parnell, Steve Bosko, Joe Castellano, Jeff Rottinghaus, Bill Strazinsky, Dave Hankins, Tony Lee, Chris Beier. 5th row: Lisa Grey, student equipment manager, Brett Price, Rocco Oddo, graduate assistant coach, Scott Seeliger, assistant head coach, Michael Faragalli, assistant coach, Jack Bush, assistant coach, Joey Batson, strength and conditioning coach, Gary Blackney, head coach, Bob Ligashesky, assistant coach, Tony Pusateri, assistant coach, Tom Passinault, graduate assistant coach, Bob Babich, assistant coach, Paul Ferraro, assistant coach, Bruce Cunningham, graduate assistant coach, Terry Malone, assistant coach, Bob Babich, assistant coach, Bruce Cunningham, graduate assistant coach, Terry Malone, assistant coach, Bruce Sudent equipment manager, did now: Daryle Reitz, Jeff Jones, student equipment manager, did now: Daryle Reitz, Jeff Jones, student equipment manager, did now: Daryle Reitz, Jeff Jones, student equipment manager, Bruce Pallone, Sudent equipment manager, Bruce Pal



1992 Team (10-2-0 overall, 8-0-0 MAC) - Las Vegas Bowl Champions It row (1-1): Mark Szlachcie, Ken Burress, Carlos Brooks, Chris Henwood, Kevin O'Brien, Steve Bosko, Mike Haack, Dave Hankins, Jeff Rottinghaus, Nick Eppert, LeRoy Smith. 2nd row: Jason Kreager, Ronnie I

Front row (I-r): Mark Szlachcic, Ken Burress, Carlos Brooks, Chris Henwood, Kevin O'Brien, Steve Bosko, Mike Haack, Dave Hankins, Jeff Rottinghaus, Nick Eppert, LeRoy Smith. 2nd row: Jason Kreager, Ronnie Redd, Rick Yisha, Joe Canzoneri, Bob Dudley, Jason Peters, Pete Kowalski, Brian Nartker, Joe Wyse, Mike Story, Brad Long, Mike Dostall, Keith Creech, Walt Regula. 3rd row: Bill DiOrio, Joe Joseph, Ken Fink, Shawn George, Jason Dolliver, Curtis Collins, Tri-Captain Dave Bielinski, Tri-Captain Artie Mangham, Tri-Captain Erik White, Paul Sadler, Clint Frazier, Norm Hammoud, Brian Borgman, Vito Cinquepalmi. 4th row: Jermaine Spivey, Brad Grava, Lee Boyer, Bill Growe, Bob Johnson, Tom Moss, Trevor Stover, Greg Cepek, Dave Bruhowzki, Chad Bukey, Bob Westerkamp, Doug Landon, Ron Thorne, Cal Bowers, Brian Leaver. 5th row: Vic James, graduate assistant; Bill Jones, head trainer, Terry Malone, assistant coach; Rocco Oddo, graduate assistant; Scott Seeliger, assistant head coach; Michael Faragalli, assistant coach; Paul Ferraro, assistant coach; Bruce Gregory, assistant coach; Tony Pusateri, assistant coach; Gary Blackney, head coach; Dean Walendzak, graduate assistant; Bruce Cunningham, assistant coach; Jack Bush, assistant coach; Bruce Gregory, assistant coach; Tony Pusateri, assistant coach; Bruce Gregory, assistant coach; Onahue, Rameir Martin, Jason Sheets, Vince Palko, Matt Foley, Kwame Boyd, Maurice Coles, Steve Ayers. 7th row: Charlie Williams, Jamie Simmons, Jason Woullard, Jon Ketron, Chache Leal, Mark Moser, Dwaylon Alexander, Derek Kidwell, Nick Martin, Jason Egger, Willie Gibson, Clyde Butler, Ben Lee, Tom Pate, Ryan Henry. 8th row: Darnell Staten, Darius Card, Steve Hartley, Travis Gibbs, Eric McGhee, Tom Breitigam, George Johnson, Derek Schoreis, Brian Stier, James Kitchen, Deon Metz, Joe Bair, Randy Hecklinski, Steve Rodriguez, Zeb Jackson. 9th row: Annette Davidson, assistant trainer; Jennifer Cielec, student trainer; Frank Yuhasz, student trainer; Mike Messaros, assistant trainer; Eric Pullins, student






2003 Team (11-3 and 7-1, MAC) MAC West and Motor City Bowl Champions

#23 Final AP Poll, #23 ESPN/USA Today Coaches Poll, #24 Final BCS Ranking


Front Row: Capt. Jovon Burkes, Daniel Sayles, Keon Newson, T.J. Carswell, Tony Hicks, Janssen Patton, Mike Malone, Jesus Yanez, Ryan Lucas, Robert Haley, Capt. Mitch Hewitt, Head Coach Gregg Brandon, Capt. Josh Harris, Jimmy Williams, Capt. Craig Jarret, Will Teague, Vardan Mkhitarian, Rick Mauer, Jeff Runnells, Jason Morton, Cole Magner, James Hawkins, Shaun Suisham. Row 2: Omar Jacobs, Jonathan Jakubowski, Jason Hollingsworth, Van Johnson, P.J. Pope, B.J. Lane, Gavin Powell, Andy Wenstrup, Andy Grubb, Bryan Gardner, Ryan Newble, Scott Mruczkowski, Andrew Hart, Cornelius McGrady IV, Todd DiBacco, Brad Williams, Jelani Jordan, Terril Mayberry, John Nicholson, Justin Martin, DeAudre Perry, Lucus Bartnick. Row 3: Derrick Lett, Nate Fry,Mike Crumpler, Ross Kollar, Jamien Johnson, Steve Navarro, Charles Sharon, Mike Thaler, Monty Cooley, Jonathan Culp, Pascal Kokke, Rob Warren, Matt Leiniger, Steve Sanders, Mitch Crossley, Josef Timchenko, Ted Piepkow, Lavelle Sharpe, Aaron Burkart, Irshad, Bannister, Joe, Dyer, Tim Arnold. Row 4: Andrew Stanford, Jack Battle, Melvin Cole, Patrick Watson, Loren Hargrove, Dan Macon, Kenneth Brantley II, Brandon Jones, Kory, Lichtensteiger, Kevin Huelsman, Will Myles, Terrell White, Victor Tolbert, Blake Shaw, John Lanning, Patrick Curran, Cameron Durham, Landon McCarroll, Virgil Robinson IV, Kyle Cutler. Row 5: Kevin Norris, Sean O'Drobinak, Jeff Perry, Jenkins Reese, Jimmy Carson, Robert Browning, Raishaun Stover, Beniy Kennedy, Byran Jackson, Devon Parks, Drew Nystrom, Edmond Massey, Gregory Hutcherson, Thomas Smith II, Nick Thurman, Matt Emans. Row 6: Head Trainer Doug Boersma, Strength & Cond. Intern Sergio Lund, Head Strength Coach Aaron Hillman, Video Coordinator Billy Crutcher, Asst. Coaches John Bowers, Dennis Springer, Mike Ward, Mick McCall, Troy Rothenbuhler, Steven Wilks, Zach Azzanni, G.A. Gary Fisher, G.A. Matt Campbell, Asst. Coach Greg Studrawa, Tim Beckman.



2004 Team (9-3, 6-2 MAC) — GMAC Bowl Champions Front Row: Shaun Suisham, Gavin Powell, Ryan Newble, Todd DiBacco, T.J. Carswell, Keon Newson, Daniel Sayles, Mike Thaler, Head Coach Gregg Brandon, Scott Mruczkowski, Jovon Burkes, C

Front Row: Shaun Suisham, Gavin Powell, Ryan Newble, Todd DiBacco, T.J. Carswell, Keon Newson, Daniel Sayles, Mike Thaler, Head Coach Gregg Brandon, Scott Mruczkowski, Jovon Burkes, Cole Magner, Cornelius McGrady, James Hawkins, Andrew Hart, Andy Grubb, Andy Wenstrup. Row 2: Steve Sanders, Jonathan Culp, Teddy Piepkow, Omar Jacobs, P.J. Pope, Monte Colley, Rob Warren, Mitchell Crossley, Aaron Burkhart, Derrick Lett, Mike Crumpler, B.J. Lane, Drew Nystrom. Row 3: Will Myles, John Nicholson, Brad Williams, Jelani Jordan, Terrill Mayberry, Steve Simonton, Jamien Johnson, Terrel White, Lavelle Sharpe, Kenneth Brantley II. Charles Sharon, Tim Arnold, Nate Fry, Donald Sprenkel. Row 4: Josef Timchenko, Kyle Cutler, Thomas Smith, Benjy Kennedy, Matt Emans, Derrick Markray, Ricky Walston, Dan Macon, John Lanning, Brandon Jones, Jon Jakubowski, Van Johnson. Row 5: Petey Hood, Bryan Jackson, Edmond Massey, Julian Shibley, Kory Lichtensteiger, Steve Navarro, Sean O'Drobinak, Devon Parks, Deaudre Perry, Patrick Watson, Kevin Huelsman, Jeff Fink, Andrew Stanford. Row 6: Sergio Lund, Strength GA, Nate Waldron, Erique Dozier, Diyral Briggs, Andre Boomer, Robert Smith, Brandon Mack, Adrian Baker, Joe Schaefer, Kyle Cox, John Haneline, Pete Winovich, Nick Davis, Josh Waldman, Aaron Kent, Asst. Coach Troy Rothenbulher. Row 7: Shawn Roche, Student Asst., Brandon Curtis, Tim Merchut, Scott Goodwin, Eric Solits, Gregg Coreno, Gregory Hutcherson, Jason Washington, Corey Partridge, Marques Parks, Anthony Turner, Michael Woods, Matt Campbell, Asst. Coach, Row 8: Trainer Annette Davidson, Head Trainer, Doug Boersma, John Bowers, Asst. Coach, Dennis Springer, Asst. Coach, Mike Ward, Asst. Coach, Acach Azzanni, Asst. Coach, Tim Beckman, Asst. Head Coach, Greg Studrawa, Asst. Coach, Aaron Hillmann, Head Strength Coach





2007 Team (8-5, 6-2 MAC, T-1st in East) - GMAC Bowl Participant

Row 1: (L-R) Pete Winovich, Curtis VanDemark, Brandon Mack, Andrew Stanford, Kyle Cutler, Loren Hargrove, Antonio Smith, Kory Lichtensteiger, Coach Gregg Brandon, Sean O'Drobinak, Corey Partridge, Pat Watson, Kevin Huelsman, Drew Nystrom, Dan Macon, Matt Emans. Row 2: Brenden Skowronski, Mason Lowery, Aaron Kent, Brandon Curtis, Nick Davis, Joe Schaefer, Jeff Fink, Adrian Baker, Marques Parks, Nate Waldron, Erique Dozier, John Haneline, Sinisa Vrvilo, Richard Spellman, Darius Smith, Brock Werling, Row 3: Josh Dodge, Benjy Kennedy (mgr), Chris Wright, Jimmy Scheidler, Cody Basler, PJ Mahone, Michael Ream, Tony Hunter, Chris Bullock, Garth Hartung, Eric Ransom, Orlando Barrow, Tyler Sheehan, Freddie Barnes, Ryan Crow, Jerrell Parks, Joe Schreuder. Row 4: Nick Byer, Darrion Carter, Josh Scheidler, Roger Williams, Jarett Buckosh, Brady Minturn, Matt Norsic, Anthonhy Turner, Jermiah Kelley, Calvin Wiley, Jahmal Brown, Freddie Walker, Preston Burrell, Andrew Johnson, Darren Branch, Ryan Ricbau. Row 5: Dr. Noftz, Dan Massaro, Jerrson Davis, Tarell Lewis, Craig Rutherford, Nick Iovinelli, Jerett Sanderson, Michael Badowsky, Carlos Tipton, Kevin Alvarado, Angelo Magnone, Zach Akenberger, Scott Lewis, Ben Bojicic, Scott Albert, Greg Brabenec. Row 6: Doug Boersma, Giovanni Fillari, Derrick Williams, Calvin Marshall, Mark Wooldridge, Willie Geter, Tyrone Pronty, Aaron Davis, Ray Hutson, Adrian Hodges, Nate Brown, Chris Scheidt, Eugene Fells, Lewis Parks, Nick Ricke, Kevin Zilch Row 7: Dr. Marlowe, Dr. Barker, Anthony Glaud, Jacob Hardwick, Zach Charles, Alfred Tomlinson, Anthony Mosely, Kenny Lewis, Keston Cheatham, Tyler Donahue, Nick Torresso, Steven Dunlap, Jason Rice, Neal Dahlman, Brandon Jackson, Derek Brighton, Dave Ebersbach. Row 8: Scott Estep, Annette Davidson, Ken Kowalski, Rick Court, Aaron Hillmann, Troy Rothenbuhler, Mike Ward, John Hunter, Deion Melvin, Steve Bird, Doug Phillips, Adam Salon, Matt Campbell, Mick McCall, Brad Wilson, Adam Gonzaga.



BGSU HISTORY • PLAYERS IN THE NFL

	lear .	Name	Drafted By	Round	Other Teams (Yrs. Played)
	949	Max Minnich	Los Angeles	10th	
1	.950	Jack Woodland	Cleveland	24th	Erie (Penn.) Bears
		Bob Schnelker	Cleveland	29th	Philadelphia, NY Giants, Minnesota, Pittsburgh (1953-62)
	.953	Fred Durig	San Francisco	16th	
	956	Jack Hecker	Cleveland	9th	
1	957	Kent Russell	Detroit	6th	(1957-59)
1	958	Karl Koepfer	Detroit	8th	
		John Murnen	Baltimore	19th	
1	960	Bob Zimpfer	Denver	1st	
1	961	Bernie Casey	San Francisco	1st	Los Angeles (1961-68)
			NY Titans (AFL)	9th	
		Bob Reublin	NY Giants	19th	
		Clarence Mason	Green Bay	16th	
		Ralph White	Baltimore	11th	
		*	Houston (AFL)	9th	
		Jack Harbaugh	Buffalo (AFL)	25th	
		Bob Bird	Houston (AFL)	11th	
1	962	Karl Anderson	Detroit	11th	
		Jerry Croft	Baltimore	5th	
		<i>J</i> - <i>J</i>	Buffalo (AFL)	11th	
		Robert Fearnside	Los Angeles	13th	
1	963	Gary Sherman	Cleveland	19th	
1	705	Gary onerman	Boston (AFL)	21st	
		Bob Reynolds	St. Louis	2nd	Boston (1963-75)
		Don Lisbon	San Francisco	3rd	
1	964			10th	(1963-67)
1	904	Tony Lawrence	St. Louis		
1	0.65	I Cil	Boston (AFL)	21st	(10(5 (7)
	965	Jay Cunningham	Boston (AFL)	13th	(1965-67)
1	966	Jerry Jones	Atlanta	2nd	New Orleans (1966-68)
		т г	Denver (AFL)	7th	
		Tony Fire	Cleveland	11th	
		Heath Wingate	Washington	13th	
		D.11 E. 1	Boston (AFL)	4th	
		Bill Earhart	Buffalo (AFL)	17th	
1	967	Mike Weger	Detroit	9th	San Diego, Houston (1967-78)
		Stew Williams	Green Bay	6th	
		Dick Wagoner	Minnesota	17th	
		Jamie Rivers	St. Louis	5th	NY Jets, Houston (1968-76)
	969	Richard Perrin	NY Giants	13th	
1	.970	Dave Polak	Baltimore	13th	
		Honester Davidson	Cleveland	8th	
		Tom Lloyd	St. Louis	5th	
1	.971	Phil Villapiano	Oakland	2nd	Buffalo (1971-83)
1	.973	John Czerwinski	NY Jets	16th	
		Fred Sturt	St. Louis	3rd	Washington, New England, New Orleans (1972-82)
1	974	Tony Bell	Baltimore	4th	
		Paul Miles	Baltimore	8th	Memphis (WFL)
		Myron Wilson	Detroit		
			Detroit	16th	
		Phil Polak	Philadelphia	16th 10th	
					Memphis (WFL)
1		Phil Polak	Philadelphia	10th	Memphis (WFL)
1	976	Phil Polak Roger Wallace	Philadelphia St. Louis	10th 12th	Memphis (WFL)
1	.976 .977	Phil Polak Roger Wallace Greg Meczka	Philadelphia St. Louis San Diego	10th 12th 15th	Memphis (WFL) Denver (NFL), Denver (USFL), (1977-84)
		Phil Polak Roger Wallace Greg Meczka Gene Jones	Philadelphia St. Louis San Diego New Orleans	10th 12th 15th 16th	
1	977	Phil Polak Roger Wallace Greg Meczka Gene Jones Dave Preston	Philadelphia St. Louis San Diego New Orleans New England	10th 12th 15th 16th 12th 3rd	Denver (NFL), Denver (USFL), (1977-84) Green Bay, KC, Oakland, Michigan (USFL), (1978-83)
	.977 .978	Phil Polak Roger Wallace Greg Meczka Gene Jones Dave Preston Mark Miller Jack Williams	Philadelphia St. Louis San Diego New Orleans New England Cleveland St. Louis	10th 12th 15th 16th 12th 3rd 6th	Denver (NFL), Denver (USFL), (1977-84)
	977	Phil Polak Roger Wallace Greg Meczka Gene Jones Dave Preston Mark Miller Jack Williams Jeff Groth	Philadelphia St. Louis San Diego New Orleans New England Cleveland St. Louis Miami	10th 12th 15th 16th 12th 3rd 6th 8th	Denver (NFL), Denver (USFL), (1977-84) Green Bay, KC, Oakland, Michigan (USFL), (1978-83) Ottawa (CFL), (1978-86)
1	977 978 979	Phil Polak Roger Wallace Greg Meczka Gene Jones Dave Preston Mark Miller Jack Williams Jeff Groth Dirk Abernathy	Philadelphia St. Louis San Diego New Orleans New England Cleveland St. Louis Miami Oakland	10th 12th 15th 16th 12th 3rd 6th 8th 12th	Denver (NFL), Denver (USFL), (1977-84) Green Bay, KC, Oakland, Michigan (USFL), (1978-83) Ottawa (CFL), (1978-86)
	977 978 979 980	Phil Polak Roger Wallace Greg Meczka Gene Jones Dave Preston Mark Miller Jack Williams Jeff Groth Dirk Abernathy Bob Harris	Philadelphia St. Louis San Diego New Orleans New England Cleveland St. Louis Miami Oakland Philadelphia	10th 12th 15th 16th 12th 3rd 6th 8th 12th 9th	Denver (NFL), Denver (USFL), (1977-84) Green Bay, KC, Oakland, Michigan (USFL), (1978-83) Ottawa (CFL), (1978-86) Houston, New Orleans (1979-86)
1	977 978 979 980 983	Phil Polak Roger Wallace Greg Meczka Gene Jones Dave Preston Mark Miller Jack Williams Jeff Groth Dirk Abernathy Bob Harris Andre Young	Philadelphia St. Louis San Diego New Orleans New England Cleveland St. Louis Miami Oakland Philadelphia Cincinnati	10th 12th 15th 16th 12th 3rd 6th 8th 12th 9th	Denver (NFL), Denver (USFL), (1977-84) Green Bay, KC, Oakland, Michigan (USFL), (1978-83) Ottawa (CFL), (1978-86) Houston, New Orleans (1979-86) Denver (USFL), Calgary (CFL), Green Bay (1983-86)
1	977 978 979 980	Phil Polak Roger Wallace Greg Meczka Gene Jones Dave Preston Mark Miller Jack Williams Jeff Groth Dirk Abernathy Bob Harris Andre Young Martin Bayless	Philadelphia St. Louis San Diego New Orleans New England Cleveland St. Louis Miami Oakland Philadelphia Cincinnati St. Louis	10th 12th 15th 16th 12th 3rd 6th 8th 12th 9th 12th 4th	Denver (NFL), Denver (USFL), (1977-84) Green Bay, KC, Oakland, Michigan (USFL), (1978-83) Ottawa (CFL), (1978-86) Houston, New Orleans (1979-86)
1	977 978 979 980 983 984	Phil Polak Roger Wallace Greg Meczka Gene Jones Dave Preston Mark Miller Jack Williams Jeff Groth Dirk Abernathy Bob Harris Andre Young Martin Bayless Mark Emans	Philadelphia St. Louis San Diego New Orleans New England Cleveland St. Louis Miami Oakland Philadelphia Cincinnati St. Louis Green Bay	10th 12th 15th 16th 12th 3rd 6th 8th 12th 9th 12th 4th 12th	Denver (NFL), Denver (USFL), (1977-84) Green Bay, KC, Oakland, Michigan (USFL), (1978-83) Ottawa (CFL), (1978-86) Houston, New Orleans (1979-86) Denver (USFL), Calgary (CFL), Green Bay (1983-86) Buffalo, San Diego, Kansas City, Washington, Kansas City (1984-96)
1 1	977 978 979 980 983 984 986	Phil Polak Roger Wallace Greg Meczka Gene Jones Dave Preston Mark Miller Jack Williams Jeff Groth Dirk Abernathy Bob Harris Andre Young Martin Bayless Mark Emans Brian McClure	Philadelphia St. Louis San Diego New Orleans New England Cleveland St. Louis Miami Oakland Philadelphia Cincinnati St. Louis Green Bay Buffalo	10th 12th 15th 16th 12th 3rd 6th 8th 12th 9th 12th 4th 12th	Denver (NFL), Denver (USFL), (1977-84) Green Bay, KC, Oakland, Michigan (USFL), (1978-83) Ottawa (CFL), (1978-86) Houston, New Orleans (1979-86) Denver (USFL), Calgary (CFL), Green Bay (1983-86) Buffalo, San Diego, Kansas City, Washington, Kansas City (1984-96) (1986-88)
1 1 1	977 978 979 980 983 984 986 989	Phil Polak Roger Wallace Greg Meczka Gene Jones Dave Preston Mark Miller Jack Williams Jeff Groth Dirk Abernathy Bob Harris Andre Young Martin Bayless Mark Emans Brian McClure Kyle Kramer	Philadelphia St. Louis San Diego New Orleans New England Cleveland St. Louis Miami Oakland Philadelphia Cincinnati St. Louis Green Bay Buffalo Cleveland	10th 12th 15th 16th 12th 3rd 6th 8th 12th 9th 12th 4th 12th 4th 12th 5th	Denver (NFL), Denver (USFL), (1977-84) Green Bay, KC, Oakland, Michigan (USFL), (1978-83) Ottawa (CFL), (1978-86) Houston, New Orleans (1979-86) Denver (USFL), Calgary (CFL), Green Bay (1983-86) Buffalo, San Diego, Kansas City, Washington, Kansas City (1984-96) (1986-88) (1989-91)
1 1 1	977 978 979 980 983 984 986	Phil Polak Roger Wallace Greg Meczka Gene Jones Dave Preston Mark Miller Jack Williams Jeff Groth Dirk Abernathy Bob Harris Andre Young Martin Bayless Mark Emans Brian McClure Kyle Kramer Reggie Thornton	Philadelphia St. Louis San Diego New Orleans New England Cleveland St. Louis Miami Oakland Philadelphia Cincinnati St. Louis Green Bay Buffalo Cleveland Minnesota	10th 12th 15th 16th 12th 3rd 6th 8th 12th 9th 12th 12th 4th 12th 12th 5th 5th	Denver (NFL), Denver (USFL), (1977-84) Green Bay, KC, Oakland, Michigan (USFL), (1978-83) Ottawa (CFL), (1978-86) Houston, New Orleans (1979-86) Denver (USFL), Calgary (CFL), Green Bay (1983-86) Buffalo, San Diego, Kansas City, Washington, Kansas City (1984-96) (1986-88) (1989-91) Indianapolis, Cincinnati, Birmingham (CFL) (1991-94)
1 1 1	977 978 979 980 983 984 986 989	Phil Polak Roger Wallace Greg Meczka Gene Jones Dave Preston Mark Miller Jack Williams Jeff Groth Dirk Abernathy Bob Harris Andre Young Martin Bayless Mark Emans Brian McClure Kyle Kramer Reggie Thornton Ronald Heard	Philadelphia St. Louis San Diego New Orleans New England Cleveland St. Louis Miami Oakland Philadelphia Cincinnati St. Louis Green Bay Buffalo Cleveland Minnesota Pittsburgh	10th 12th 15th 16th 12th 3rd 6th 8th 12th 9th 12th 4th 12th 5th 6th	Denver (NFL), Denver (USFL), (1977-84) Green Bay, KC, Oakland, Michigan (USFL), (1978-83) Ottawa (CFL), (1978-86) Houston, New Orleans (1979-86) Denver (USFL), Calgary (CFL), Green Bay (1983-86) Buffalo, San Diego, Kansas City, Washington, Kansas City (1984-96) (1986-88) (1989-91) Indianapolis, Cincinnati, Birmingham (CFL) (1991-94) San Diego, New England (1991-92)
1 1 1 1 1	977 978 979 980 983 984 986 989 990	Phil Polak Roger Wallace Greg Meczka Gene Jones Dave Preston Mark Miller Jack Williams Jeff Groth Dirk Abernathy Bob Harris Andre Young Martin Bayless Mark Emans Brian McClure Kyle Kramer Reggie Thornton Ronald Heard Derrick Carr	Philadelphia St. Louis San Diego New Orleans New England Cleveland St. Louis Miami Oakland Philadelphia Cincinnati St. Louis Green Bay Buffalo Cleveland Minnesota Pittsburgh New Orleans	10th 12th 15th 16th 12th 3rd 6th 8th 12th 9th 12th 4th 12th 5th 6th 8th	Denver (NFL), Denver (USFL), (1977-84) Green Bay, KC, Oakland, Michigan (USFL), (1978-83) Ottawa (CFL), (1978-86) Houston, New Orleans (1979-86) Denver (USFL), Calgary (CFL), Green Bay (1983-86) Buffalo, San Diego, Kansas City, Washington, Kansas City (1984-96) (1986-88) (1989-91) Indianapolis, Cincinnati, Birmingham (CFL) (1991-94) San Diego, New England (1991-92) Los Angeles Rams (1991)
1 1 1 1 1	977 978 979 980 983 984 986 989 990	Phil Polak Roger Wallace Greg Meczka Gene Jones Dave Preston Mark Miller Jack Williams Jeff Groth Dirk Abernathy Bob Harris Andre Young Martin Bayless Mark Emans Brian McClure Kyle Kramer Reggie Thornton Ronald Heard Derrick Carr Cris Shale	Philadelphia St. Louis San Diego New Orleans New England Cleveland St. Louis Miami Oakland Philadelphia Cincinnati St. Louis Green Bay Buffalo Cleveland Minnesota Pittsburgh New Orleans Washington	10th 12th 15th 16th 12th 3rd 6th 8th 12th 12th 12th 12th 5th 5th 6th 8th 10th	Denver (NFL), Denver (USFL), (1977-84) Green Bay, KC, Oakland, Michigan (USFL), (1978-83) Ottawa (CFL), (1978-86) Houston, New Orleans (1979-86) Denver (USFL), Calgary (CFL), Green Bay (1983-86) Buffalo, San Diego, Kansas City, Washington, Kansas City (1984-96) (1986-88) (1989-91) Indianapolis, Cincinnati, Birmingham (CFL) (1991-94) San Diego, New England (1991-92) Los Angeles Rams (1991) New York Jets (1994)
1 1 1 1 1 1	977 978 979 980 983 984 986 989 990	Phil Polak Roger Wallace Greg Meczka Gene Jones Dave Preston Mark Miller Jack Williams Jeff Groth Dirk Abernathy Bob Harris Andre Young Martin Bayless Mark Emans Brian McClure Kyle Kramer Reggie Thornton Ronald Heard Derrick Carr Cris Shale Charlie Williams	Philadelphia St. Louis San Diego New Orleans New England Cleveland St. Louis Miami Oakland Philadelphia Cincinnati St. Louis Green Bay Buffalo Cleveland Minnesota Pittsburgh New Orleans Washington Dallas	10th 12th 15th 16th 12th 3rd 6th 8th 12th 12th 12th 5th 6th 8th 13th 12th 13th 14th 15th 15th 15th 15th 15th 15th 15th 15	Denver (NFL), Denver (USFL), (1977-84) Green Bay, KC, Oakland, Michigan (USFL), (1978-83) Ottawa (CFL), (1978-86) Houston, New Orleans (1979-86) Denver (USFL), Calgary (CFL), Green Bay (1983-86) Buffalo, San Diego, Kansas City, Washington, Kansas City (1984-96) (1986-88) (1989-91) Indianapolis, Cincinnati, Birmingham (CFL) (1991-94) San Diego, New England (1991-92) Los Angeles Rams (1991) New York Jets (1994) (1994-2000)
1 1 1 1 1 1 1 2	977 978 979 980 983 984 986 989 990 991 994 2003	Phil Polak Roger Wallace Greg Meczka Gene Jones Dave Preston Mark Miller Jack Williams Jeff Groth Dirk Abernathy Bob Harris Andre Young Martin Bayless Mark Emans Brian McClure Kyle Kramer Reggie Thornton Ronald Heard Derrick Carr Cris Shale Charlie Williams Josh Harris	Philadelphia St. Louis San Diego New Orleans New England Cleveland St. Louis Miami Oakland Philadelphia Cincinnati St. Louis Green Bay Buffalo Cleveland Minnesota Pittsburgh New Orleans Washington Dallas Baltimore Ravens	10th 12th 15th 16th 12th 3rd 6th 8th 12th 9th 12th 4th 12th 5th 5th 6th 8th 10th 3rd 6th	Denver (NFL), Denver (USFL), (1977-84) Green Bay, KC, Oakland, Michigan (USFL), (1978-83) Ottawa (CFL), (1978-86) Houston, New Orleans (1979-86) Denver (USFL), Calgary (CFL), Green Bay (1983-86) Buffalo, San Diego, Kansas City, Washington, Kansas City (1984-96) (1986-88) (1989-91) Indianapolis, Cincinnati, Birmingham (CFL) (1991-94) San Diego, New England (1991-92) Los Angeles Rams (1991) New York Jets (1994) (1994-2000) Cleveland Browns (2004)
1 1 1 1 1 1 2 2	977 978 979 980 983 984 986 989 990 991 994 2003 2004	Phil Polak Roger Wallace Greg Meczka Gene Jones Dave Preston Mark Miller Jack Williams Jeff Groth Dirk Abernathy Bob Harris Andre Young Martin Bayless Mark Emans Brian McClure Kyle Kramer Reggie Thornton Ronald Heard Derrick Carr Cris Shale Charlie Williams Josh Harris Scott Mruczkowski	Philadelphia St. Louis San Diego New Orleans New England Cleveland St. Louis Miami Oakland Philadelphia Cincinnati St. Louis Green Bay Buffalo Cleveland Minnesota Pittsburgh New Orleans Washington Dallas Baltimore Ravens San Diego	10th 12th 15th 16th 12th 3rd 6th 8th 12th 12th 4th 12th 5th 6th 8th 10th 3rd 6th 8th	Denver (NFL), Denver (USFL), (1977-84) Green Bay, KC, Oakland, Michigan (USFL), (1978-83) Ottawa (CFL), (1978-86) Houston, New Orleans (1979-86) Denver (USFL), Calgary (CFL), Green Bay (1983-86) Buffalo, San Diego, Kansas City, Washington, Kansas City (1984-96) (1986-88) (1989-91) Indianapolis, Cincinnati, Birmingham (CFL) (1991-94) San Diego, New England (1991-92) Los Angeles Rams (1991) New York Jets (1994) (1994-2000)
1 1 1 1 1 1 2 2 2	977 978 979 980 983 984 986 989 990 991 994 2003	Phil Polak Roger Wallace Greg Meczka Gene Jones Dave Preston Mark Miller Jack Williams Jeff Groth Dirk Abernathy Bob Harris Andre Young Martin Bayless Mark Emans Brian McClure Kyle Kramer Reggie Thornton Ronald Heard Derrick Carr Cris Shale Charlie Williams Josh Harris	Philadelphia St. Louis San Diego New Orleans New England Cleveland St. Louis Miami Oakland Philadelphia Cincinnati St. Louis Green Bay Buffalo Cleveland Minnesota Pittsburgh New Orleans Washington Dallas Baltimore Ravens	10th 12th 15th 16th 12th 3rd 6th 8th 12th 9th 12th 4th 12th 5th 5th 6th 8th 10th 3rd 6th	Denver (NFL), Denver (USFL), (1977-84) Green Bay, KC, Oakland, Michigan (USFL), (1978-83) Ottawa (CFL), (1978-86) Houston, New Orleans (1979-86) Denver (USFL), Calgary (CFL), Green Bay (1983-86) Buffalo, San Diego, Kansas City, Washington, Kansas City (1984-96) (1986-88) (1989-91) Indianapolis, Cincinnati, Birmingham (CFL) (1991-94) San Diego, New England (1991-92) Los Angeles Rams (1991) New York Jets (1994) (1994-2000) Cleveland Browns (2004)

FREE AGENTS

Larry Baker - NY Titans (AFL), 1960; Gerald Bayless -Cleveland, Atlanta, 1987-88; Ed Bettridge - Cleveland, 1964; Bill Bradshaw - Baltimore, 1953; Carlos Brooks - Arizona, Barcelona (World League), 1995-97; Diyral Briggs - San Francisco 49ers, 2008, Kenneth Burke -Saskatchewan (CFL), Green Bay, 1964-65; Ken Burress - Seattle, Winnipeg (CFL) 1993-96; Khary Campbell -Dallas, 2002, New York Jets, 2003; Chester Chapman -Detroit, Charlotte (AFL), 1934; Dave Cranmer - Calgary (CFL), 1969; Duane Crenshaw - Columbus (Arena League), 1991-92; Shawn Daniels - Dallas, Ottawa (CFL), Calgary (CFL), Montreal (CFL), Saskatchewan (CFL), 1989-99; Ryan Diepenbrock - Buffalo, 2001; Doug Dorley - Cincinnati, 2000; Sean Dykes - San Diego, NY Jets, Saskatchewan (CFL), San Antonio (WLAF), 1988-92; Mike Estep - NY Jets, 1987-88; Rob Fehrman- Pittsburgh Steelers, 2001; Chris Glantzis - Detroit, 2002; Joe Green - NY Giants, Houston, 1970-74; Tom Hall - Memphis (WFL), 1974; Brandon Hicks - Indianapolis, 2002; Stan Hunter - NY Giants, NY Jets, 1986-87; John Jacquot - Memphis (WFL), 1974; George Johnson - Philadelphia, Toronto (CFL), 1995; Greg A. Johnson - Detroit, 1988; Anthony Kijanko - Memphis (WFL), 1974; Dave Kinzie - Toronto (CFL), 1989; Jim Ladd - Chicago Cardinals, 1954-56; Cole Magner - Atlanta, 2005; Bob Martin - Jacksonville (WFL), 1974; Mike McGee - New England, 1989; Greg Meehan - San Diego, Cincinnati, 1986-88; Tom Moriarty - Atlanta, Pittsburgh, Michigan (USFL), 1977-83; Mark Nelson - Kansas City, 1987; Keon Newson, St. Louis, 2005; Kevin O'Brien - Buffalo, Sacramento (CFL), Barcelona (World League), New England, Barcelona (World League), 1993-96; Mike Obrovac -Cincinnati, Green Bay, 1981-85; Joe O'Neill - Detroit, 2000; Kevin O'Neill - Detroit, 1998; Janssen Patton, Pittsburgh -2003; John Park - British Columbia (CFL), 1981-88; P.J Pope - Chicago, 2006; Shawn Potts - Cleveland, Pittsburgh, Chicago, Houston (USFL), Buffalo, 1983-86; Tim Quinn - Chicago (WFL), 1974; Robert Redd-Indianapolis, 2003; Roger Reynolds - NY Giants, 1969; Tim Ross - New England, 1981; Dan Saleet -Cleveland, 1978; Tom Saleet - NY Jets, 1978; Steve Sanders - Cleveland, 2006; Derek Schorejs - Cincinnati, Cleveland, 1999; Edmund Siminski - Buffalo (AFL), 1940; Charles Sharon - Jacksonville, 2006; Antonio Smith - Cleveland Brown, 2008, Doug Smith - Los Angeles Rams, 1978-92; John Spengler - Detroit, 1981; Shaun Suisham-Pittsburgh, 2005; Stu Tolle - Cleveland, 1985; Vince Villanucci - Buffalo, Toronto (CFL), Green Bay, 1986-87; John Villapiano - Houston (WFL), 1973; Erik White - Indianapolis, Toronto (CFL), British Columbia (CFL), 1993-96; Terry Wilson - Houston, 1992; Ryan Wingrove - Atlanta, 2002, New York Jets, 2003; Gehad Youssef - New England, Miami, 1984-86.

Earliest selection: Bernie Casey (1961), 9th player overall (National Football League team unless otherwise noted)





BOOK • INDIVIDUAL RECORDS

	HING
Most Atten	
Game	46Bryant Jones vs. Kent, 198
Season	324Dave Preston, 197
Career	830Dave Preston, 1973-7
Net Yards	
Game	225Darryl Story vs. Ball State, 198
Game/QB	158Freddie Barnes vs. Wisconsin, 200
Season	1,444Fred Durig, 195
Season/QB	830Josh Harris, 200
Career	3,423Dave Preston, 1973-7
Career/QB	2,473Josh Harris, 2000-0
Touchdowr	ns
Game	*5 Dave Preston vs. Dayton, 197
Season	20Josh Harris, 200
Career	43Josh Harris, 2000-0
Average Pe	r Carry
Season	6.7Fred Durig, 195
Career	5.7Fred Durig, 1950-5
	_
PASS Attempts	ING
Attempts	60Omar Jacobs vs. Toledo, 200
Attempts Game	60Omar Jacobs vs. Toledo, 200 494Josh Harris, 200
Attempts Game Season	60Omar Jacobs vs. Toledo, 200 494Josh Harris, 200 *1,427Brian McClure, 1982-8
Attempts Game Season Career	60
Attempts Game Season Career Completion	60Omar Jacobs vs. Toledo, 200 494Josh Harris, 200 *1,427Brian McClure, 1982-8 18 38Josh Harris vs. Northwestern, 200
Attempts Game Season Career Completion Game	60
Attempts Game Season Career Completion Game Season	60
Attempts Game Season Career Completion Game Season Career	60
Attempts Game Season Career Completion Game Season Career Yards	60
Attempts Game Season Career Completion Game Season Career Yards Game	60
Attempts Game Season Career Completior Game Season Career Yards Game Season Career Career	60
Attempts Game Season Career Completior Game Season Career Yards Game Season	60
Attempts Game Season Career Completior Game Season Career Yards Game Season Career Interception	60
Attempts Game Season Career Completion Game Season Career Yards Game Season Career Interception Game	60
Attempts Game Season Career Completion Game Season Career Yards Game Season Career Interception Game Season	60
Attempts Game Season Career Completion Game Season Career Yards Game Season Career Interception Game Season Career	60
Attempts Game Season Career Completion Game Season Career Yards Game Season Career Interception Game Season Career Touchdown	60

SCORING	

.....Ryan Henry vs. Akron,

....Omar Jacobs, 2004 (309/462)

......Omar Jacobs, 2003-05 (523/811)

.645.....Tyler Sheehan, 2006-PR (593/919)

.....1994 (13-14)

....Bill Bradshaw, 1953

.....Bill Bradshaw, 1952-54

\sim	\sim	\sim	-	•
Po-	into	Sac	***	A

Average Per Completion

Percentage

Season

Career

Season

Career

I omits occ	neu
Game	30 Dave Preston vs. Dayton, 1974
Kicker	19Carl Bachman vs. Findlay, 1921
Season	134Josh Harris, 2002
Kicker	*111Shaun Suisham, 2004
Career	284Josh Harris, 2000-03
Kicker	361Shaun Suisham, 2001-04
Touchdov	vns
Game	*5 Dave Preston vs. Dayton, 1974
	8 Orville Raberding vs. Findlay, 1921
Season	22Josh Harris, 2002
Career	47Josh Harris, 2000-03

Point Afte	r Touchdown Attempts
Game	9Al Silva vs. Ball State, 1968
	Shaun Suisham (3 times)
Season	*69Shaun Suisham, 2004
Career	226Shaun Suisham, 2001-04 (NCAA IA record 226/233)
Point Afte	r Touchdown Made
Game	9Shaun Suisham vs. Liberty, 2003
Season	*69Shaun Suisham, 2004
Consec.	69Shaun Suisham, 2004
Career	226Shaun Suisham, 2001-04
Field Goa	
Game	5Brian Leaver vs. Kent, 1994
Season	21Brian Leaver, 1994
Career	45Shaun Suisham, 2001-04 (66 att)
Consec.	*14Brian Leaver, 1993-94
REC	EIVING
Reception	
Game	14Robert Redd vs. N. Illinois, 2002
	14Corey Partridge vs. Toledo, 2006
Season	99Cole Magner, 2003
Career	232Charles Sharon, 2002-05
Yards	
Game	215Robert Redd vs. Marshall, 2001
Season	1,138Cole Magner, 2003
Career	3,450Charles Sharon, 2002-05
Touchdov	
Game	4Jeff Groth vs. Grand Valley, 1978
Season	15Charles Sharon, 2004
Career	34Charles Sharon, 2002-05
	er Reception
Season	21.7Bob Schnelker, 1949
Career	20.8Jack Hecker, 1953-55
PUN	TING
Attempts	
Game	13Max Minnich vs. Ohio, 1947
Season	80
	and Jim Phelps, 1981

Attempts	
Game	13Max Minnich vs. Ohio, 1947
Season	80Tom Lawrence, 1969
	and Jim Phelps, 1981
Career	219Jim Phelps, 1981-83
Yards	
Game	593Cris Shale
	vs. Central Michigan, 1990
Season	3,221Jim Phelps, 1981
Career	8,955Jim Phelps, 1981-83
Average	
Game	*57.5Greg Kampe
	vs. Southern Mississippi, 1975
Season	*46.8Cris Shale, 1990
Career	43.1Cris Shale, 1988-90

TOTAL OFFENSE

101	IAL OFFEINSE
Plays	
Game	72 Omar Jacobs vs. Toledo, 2004
Season	*709Josh Harris, 2002
Career	1,630Brian McClure, 1982-85
Yards	
Game	527Josh Harris vs. Northern Illinois, 2003
Season	4,643Josh Harris, 2003
Career	9,976Josh Harris, 2000-03

KIC	K RETURNS
Punt Retu	urns
Game	10Bob Harris vs. C. Michigan, 1950
Season	35Robert Redd, 2001
Career	82Charles Sharon, 2002-05
3,112	·,
Punt Retu	urn Yardage
Game	152Bob Zimpfer
	vs. Quantico Marines, 1967
Season	385Robert Redd, 2001
Career	958Bob Zimpfer, 1967-69
Kickoff F	Returns
Game	*8Reggie Thornton vs. TCU, 1988
Season	39Roger Williams, 2007
Career	65Reggie Thornton, 1986-90
Gureer	vomminim reggie moment, 1700 70
Kickoff F	Return Yardage
Game	177Reggie Thornton vs. TCU, 1988
Season	964Roger Williams, 2007
Career	1,222 Reggie Thornton, 1986-90
INT	ERCEPTIONS
Pass Inte	
Game	3Janssen Patton vs. Kent St., 2000
	vs. Western Michigan, 2003
	vs. Northern Illinois, 2003
(NCAA I	Record for most 3 INT games in a season and career)
	Carlos Brooks vs. Kent, 1992
	Martin Bayless vs. Ball State, 1983
	Jac Tomasello vs. Kent, 1981
	Shawn Simms vs. Toledo, 1981
	Arch Tunnell vs. Cal Poly SLO,1960
	Jack Harbaugh vs. Delaware, 1959
Season	12Max Minnich, 1948
Career	*27Martin Bayless, 1980-83
Yards	
Game	*127 Julius Livas vs. Miami, 1971
Season	220P.J. Mahone, 2007
Career	273
Career	2/3
0.73.7	
SIN	GLE-GAME

LEADERS

Rushing Attempts .. Bryant Jones vs. Kent, 1981 Keylan Cates vs. Ohio, 1995 Dave Preston vs. San Diego State, 1974 Dave Preston vs. Toledo, 1974 Paul Miles vs. Toledo, 1983Darryl Story vs. Ball State, 1983 Bryant Jones vs. Cent. Michigan, 1982Dave Preston vs. So. Mississippi, 1974

Net Yards Rushin	ng
225	
220	Steve Holmes vs. Kent, 1998
217	Paul Miles vs. Marshall, 1972
212	Bryant Jones vs. Kent, 1981
206	Fred Durig vs. Bradley, 1951
205	Chip Otten vs. Eastern Michigan, 1982
203	Willie Geter vs. Kent State, 2007
Rushing Touchdo	owns

5	Dave Preston vs. Dayton, 1974
4	Bernard White vs. Eastern Michigan, 1985
4	Bernard White vs. Richmond, 1984
4	Paul Miles vs. Marshall, 1972
4	Julius Livas vs. Kent, 1970
4	Fred Matthews vs. Marshall, 1968
4	Chuck Radich vs. Temple, 1966



RECORD BOOK • INDIVIDUAL GAME RECORDS

Omar Jacobs vs. Toledo, 2004
Brian McClure vs. Toledo, 1983
ch Dackin vs. Eastern Michigan, 1987
Josh Harris vs. Ohio State, 2003
Rich Dackin vs. Akron, 1989
Tyler Sheehan vs. Minnesota, 2007
Josh Harris vs. Northwestern, 2003
McClure vs. Eastern Michigan, 1983
Omar Jacobs vs. Toledo, 2004
Brian McClure vs. Toledo, 1983
Tyler Sheehan vs. Minnesota, 2007
Brian McClure vs. Ohio, 1985
Omar Jacobs vs. Wisconsin, 2005
Josh Harris vs. Northern Illinois, 2003 n McClure vs. Eastern Michigan, 1983
n McClure vs. Central Michigan, 1983
Josh Harris vs. Northwestern, 2001
Ryan Henry vs. Ball State, 1994
Omar Jacobs vs. Memphis, 2004
Omar Jacobs vs. Marshall, 2004
Omar Jacobs vs. Wisconsin, 2005
(10 att.)
Ryan Henry vs. Akron, 1994 (13-14)
yan vs. Baldwin-Wallace, 1955 (11-12)
McClure vs. C. Michigan, 1982 (9-10) yons vs. Baldwin-Wallace, 1952 (9-10)
van vs. Long Beach State, 1982 (11-13)
an vs. Long Beach State, 1702 (11 15)
Corey Partridge vs. Toledo, 2007
obert Redd vs. Northern Illinois, 2002
Cole Magner vs. Ohio State, 2003
Mark Dowdell vs. C. Michigan, 1983 Fred Matthews vs. Marshall, 1969
Robert Redd vs. Northwestern, 2001
Cole Magner vs. Northwestern, 2003
Robert Redd vs. Marshall, 2001
Mark Szlachcic vs. Fresno St., 1991
Mark Szlachcic vs. Fresno St., 1991 Jeff Groth vs. Kent, 1978
Mark Szlachcic vs. Fresno St., 1991 Jeff Groth vs. Kent, 1978 Steve Sanders vs. Ohio, 2004
Mark Szlachcic vs. Fresno St., 1991
Mark Szlachcic vs. Fresno St., 1991 Jeff Groth vs. Kent, 1978 Steve Sanders vs. Ohio, 2004 Charles Sharon vs. Ohio, 2005 Kurt Gerling vs. Akron, 1999
Mark Szlachcic vs. Fresno St., 1991
Mark Szlachcic vs. Fresno St., 1991Jeff Groth vs. Kent, 1978Steve Sanders vs. Ohio, 2004Charles Sharon vs. Ohio, 2005Kurt Gerling vs. Akron, 1999Charles Sharon vs. Kent State, 2003
Mark Szlachcic vs. Fresno St., 1991Jeff Groth vs. Kent, 1978Steve Sanders vs. Ohio, 2004Charles Sharon vs. Ohio, 2005Kurt Gerling vs. Akron, 1999Charles Sharon vs. Kent State, 2003
Mark Szlachcic vs. Fresno St., 1991Jeff Groth vs. Kent, 1978Steve Sanders vs. Ohio, 2004Charles Sharon vs. Ohio, 2005Kurt Gerling vs. Akron, 1999Charles Sharon vs. Kent State, 2003Jeff Groth vs. Grand Valley, 1978Jeff Groth vs. Grand Valley, 1978
Mark Szlachcic vs. Fresno St., 1991Jeff Groth vs. Kent, 1978Steve Sanders vs. Ohio, 2004Charles Sharon vs. Ohio, 2005Kurt Gerling vs. Akron, 1999Charles Sharon vs. Kent State, 2003Jeff Groth vs. Grand Valley, 1978Jeff Groth vs. Grand Valley, 1978Shawn Potts vs. Kent, 1999
Mark Szlachcic vs. Fresno St., 1991Jeff Groth vs. Kent, 1978Steve Sanders vs. Ohio, 2004Charles Sharon vs. Ohio, 2005Kurt Gerling vs. Akron, 1999Charles Sharon vs. Kent State, 2003Jeff Groth vs. Grand Valley, 1978Jeff Groth vs. Grand Valley, 1978Shawn Potts vs. Kent, 1999Shawn Potts vs. Kent, 1982 nce Mason vs. Western Michigan 1959
Mark Szlachcic vs. Fresno St., 1991Jeff Groth vs. Kent, 1978Steve Sanders vs. Ohio, 2004Charles Sharon vs. Ohio, 2005Kurt Gerling vs. Akron, 1999Charles Sharon vs. Kent State, 2003Sharon vs. Grand Valley, 1978Robert Redd vs. Kent, 1999Shawn Potts vs. Kent, 1982Shawn Potts vs. Kent, 1982Charles Sharon vs. Toledo, 2003
Mark Szlachcic vs. Fresno St., 1991Jeff Groth vs. Kent, 1978Steve Sanders vs. Ohio, 2004Charles Sharon vs. Ohio, 2005Kurt Gerling vs. Akron, 1999Charles Sharon vs. Kent State, 2003Jeff Groth vs. Grand Valley, 1978Jeff Groth vs. Grand Valley, 1978Shawn Potts vs. Kent, 1999Shawn Potts vs. Kent, 1982 nce Mason vs. Western Michigan 1959
Mark Szlachcic vs. Fresno St., 1991Jeff Groth vs. Kent, 1978Steve Sanders vs. Ohio, 2004Charles Sharon vs. Ohio, 2005Kurt Gerling vs. Akron, 1999Charles Sharon vs. Kent State, 2003Jeff Groth vs. Grand Valley, 1978Robert Redd vs. Kent, 1999Shawn Potts vs. Kent, 1982 nce Mason vs. Western Michigan 1959Charles Sharon vs. Toledo, 2003 ve Sanders vs. Central Michigan, 2004
Mark Szlachcic vs. Fresno St., 1991Jeff Groth vs. Kent, 1978Steve Sanders vs. Ohio, 2004Charles Sharon vs. Ohio, 2005Kurt Gerling vs. Akron, 1999Charles Sharon vs. Kent State, 2003Jeff Groth vs. Grand Valley, 1978Shawn Potts vs. Kent, 1999Shawn Potts vs. Kent, 1982 nce Mason vs. Western Michigan 1959Charles Sharon vs. Toledo, 2003 ve Sanders vs. Central Michigan, 2004
Mark Szlachcic vs. Fresno St., 1991Jeff Groth vs. Kent, 1978Steve Sanders vs. Ohio, 2004Charles Sharon vs. Ohio, 2005Kurt Gerling vs. Akron, 1999Charles Sharon vs. Kent State, 2003Jeff Groth vs. Grand Valley, 1978Jeff Groth vs. Grand Valley, 1978Shawn Potts vs. Kent, 1989Shawn Potts vs. Kent, 1982Charles Sharon vs. Toledo, 2003 ye Sanders vs. Central Michigan, 2004Dave Preston vs. Dayton, 1974 nard White vs. Eastern Michigan 1985
Mark Szlachcic vs. Fresno St., 1991Jeff Groth vs. Kent, 1978Steve Sanders vs. Ohio, 2004Charles Sharon vs. Ohio, 2005Kurt Gerling vs. Akron, 1999Charles Sharon vs. Kent State, 2003Jeff Groth vs. Grand Valley, 1978Robert Redd vs. Kent, 1999Shawn Potts vs. Kent, 1982Shawn Potts vs. Kent, 1982Charles Sharon vs. Toledo, 2003 ve Sanders vs. Central Michigan, 2004Dave Preston vs. Dayton, 1974Dave Preston vs. Dayton, 1974Dave Restern Michigan 1985Bernard White vs. Richmond, 1984
Mark Szlachcic vs. Fresno St., 1991Jeff Groth vs. Kent, 1978Steve Sanders vs. Ohio, 2004Charles Sharon vs. Ohio, 2005Kurt Gerling vs. Akron, 1999Charles Sharon vs. Kent State, 2003Jeff Groth vs. Grand Valley, 1978Shawn Potts vs. Kent, 1999Shawn Potts vs. Kent, 1982Charles Sharon vs. Toledo, 2003 ve Sanders vs. Central Michigan, 2004Dave Preston vs. Dayton, 1974Dave Preston vs. Richmond, 1984Jeff Groth vs. Grand Valley, 1978
Mark Szlachcic vs. Fresno St., 1991Jeff Groth vs. Kent, 1978Steve Sanders vs. Ohio, 2004Charles Sharon vs. Ohio, 2005Kurt Gerling vs. Akron, 1999Charles Sharon vs. Kent State, 2003Jeff Groth vs. Grand Valley, 1978Shawn Potts vs. Kent, 1999Shawn Potts vs. Kent, 1982Charles Sharon vs. Toledo, 2003Shawn Potts vs. Kent, 2003Shawn Potts vs. Kent, 1982Charles Sharon vs. Toledo, 2003Sanders vs. Central Michigan, 2004Dave Preston vs. Dayton, 1974Dave Preston vs. Dayton, 1974Bernard White vs. Eastern Michigan 1985Bernard White vs. Richmond, 1984Beff Groth vs. Grand Valley, 1978Paul Miles vs. Marshall, 1972Paul Miles vs. Marshall, 1972
Mark Szlachcic vs. Fresno St., 1991Jeff Groth vs. Kent, 1978Steve Sanders vs. Ohio, 2004Charles Sharon vs. Ohio, 2005Kurt Gerling vs. Akron, 1999Charles Sharon vs. Kent State, 2003Jeff Groth vs. Grand Valley, 1978Shawn Potts vs. Kent, 1999Shawn Potts vs. Kent, 1982Shawn Potts vs. Kent, 1982Shawn Potts vs. Kent, 2003Shawn Potts vs. Kent, 1982Shawn Potts vs. Kent, 1982Shawn Potts vs. Kent, 1982Shawn Potts vs. Kent, 1982Shawn Potts vs. Kent, 1982Dave Preston vs. Toledo, 2003Seanders vs. Central Michigan, 2004Dave Preston vs. Dayton, 1974Dave Preston vs. Dayton, 1974Dave Richmond, 1984Deff Groth vs. Grand Valley, 1978Paul Miles vs. Marshall, 1972Julius Livas vs. Kent, 1970
Mark Szlachcic vs. Fresno St., 1991Jeff Groth vs. Kent, 1978Steve Sanders vs. Ohio, 2004Charles Sharon vs. Ohio, 2005Kurt Gerling vs. Akron, 1999Charles Sharon vs. Kent State, 2003Jeff Groth vs. Grand Valley, 1978Shawn Potts vs. Kent, 1999Shawn Potts vs. Kent, 1982Charles Sharon vs. Toledo, 2003Shawn Potts vs. Kent, 2003Shawn Potts vs. Kent, 1982Charles Sharon vs. Toledo, 2003Sanders vs. Central Michigan, 2004Dave Preston vs. Dayton, 1974Dave Preston vs. Dayton, 1974Bernard White vs. Eastern Michigan 1985Bernard White vs. Richmond, 1984Beff Groth vs. Grand Valley, 1978Paul Miles vs. Marshall, 1972Paul Miles vs. Marshall, 1972
Mark Szlachcic vs. Fresno St., 1991Jeff Groth vs. Kent, 1978Steve Sanders vs. Ohio, 2004Charles Sharon vs. Ohio, 2005Kurt Gerling vs. Akron, 1999Charles Sharon vs. Kent State, 2003Jeff Groth vs. Grand Valley, 1978Robert Redd vs. Kent, 1999Shawn Potts vs. Kent, 1982Shawn Potts vs. Kent, 1982Charles Sharon vs. Toledo, 2003Sanders vs. Central Michigan, 2004Dave Preston vs. Dayton, 1974Dave Preston vs. Dayton, 1974Bernard White vs. Richmond, 1984Jeff Groth vs. Grand Valley, 1978Paul Miles vs. Marshall, 1972Julius Livas vs. Kent, 1970Fred Matthews vs. Marshall, 1968Chuck Radich vs. Temple, 1966
Mark Szlachcic vs. Fresno St., 1991Jeff Groth vs. Kent, 1978Steve Sanders vs. Ohio, 2004Charles Sharon vs. Ohio, 2005Kurt Gerling vs. Akron, 1999Charles Sharon vs. Kent State, 2003Jeff Groth vs. Grand Valley, 1978Shawn Potts vs. Kent, 1992Shawn Potts vs. Kent, 1982Charles Sharon vs. Toledo, 2003Shawn Potts vs. Kent, 1982Charles Sharon vs. Toledo, 2003Sanders vs. Central Michigan, 2004Dave Preston vs. Dayton, 1974Dave Preston vs. Dayton, 1974Dave Richmond, 1984Jeff Groth vs. Grand Valley, 1978Jeff Groth vs. Grand Valley, 1978Jeff Groth vs. Grand Valley, 1979Jeff Groth vs. Grand Valley, 1979Jeff Groth vs. Marshall, 1972Julius Livas vs. Kent, 1970Fred Matthews vs. Marshall, 1968

.. (4 passing, 1 rushing, 1 receiving)

D-: C 1
Points Scored Davis President via Devitor 1074
30
24Bernard White vs. Eastern Michigan 1985 24Bernard White vs. Richmond, 1984
24
24 Paul Miles vs. Marshall, 1972
24
24Fred Matthews vs. Marshall, 1968
24
24Criuck Radicii vs. Tempie, 1900
Points Scored By Kicking
19Carl Bachman vs. Findlay, 1921
16Brian Leaver vs. Kent, 1994
15Jason Zeller vs. Kent, 1989
14Sinisa Vrvilo vs. Akron, 2007
13Derek Schorejs vs. Temple, 1995
13
Extra Point Attempts
22
9Al Silva vs. Ball State, 1968
9 Shaun Suisham vs. Eastern Kentucky, 2003
9 Shaun Suisham vs. Liberty, 2003
,,
Extra Points Made
19Carl Bachman vs. Findlay, 1921
9 Shaun Suisham vs. Eastern Kentucky, 2003
Field Goals Made
5 Brian Leaver vs. Kent, 1994
4
3
(Most recently by Sinisa Vrvilo vs. UA, 2007)
Punt Attempts
13Max Minnich vs. Ohio, 1947
12Cris Shale vs. Central Michigan, 1990
11Jim Phelps vs. Long Beach St., 1982
11
11Tom Lawrence vs. Ohio, 1969
11Tom Lawrence vs. Utah State, 1969
11Tom Lawrence vs. Toledo, 1968
Punting Yards
593Cris Shale vs. Central Michigan, 1990
522 Andy Pollock vs. Ohio, 1996
481Cris Shale vs. Ball State, 1990
481Cris Shale vs. Ball State, 1990 472Cris Shale vs. Virginia Tech, 1990
481Cris Shale vs. Ball State, 1990
481
481
481 Cris Shale vs. Ball State, 1990 472 Cris Shale vs. Virginia Tech, 1990 460 Andy Pollock vs. Ohio State, 1997 Punting Average 57.5 57.5 Greg Kampe vs. S. Mississippi, 1975
481 Cris Shale vs. Ball State, 1990 472 Cris Shale vs. Virginia Tech, 1990 460 Andy Pollock vs. Ohio State, 1997 Punting Average 57.5 57.5 Greg Kampe vs. S. Mississippi, 1975 53.4 Cris Shale vs. Ball State, 1990
481 Cris Shale vs. Ball State, 1990 472 Cris Shale vs. Virginia Tech, 1990 460 Andy Pollock vs. Ohio State, 1997 Punting Average 57.5 57.5 Greg Kampe vs. S. Mississippi, 1975 53.4 Cris Shale vs. Ball State, 1990 53.3 Bill Bradshaw vs. Ohio, 1953
481 Cris Shale vs. Ball State, 1990 472 Cris Shale vs. Virginia Tech, 1990 460 Andy Pollock vs. Ohio State, 1997 Punting Average 57.5 57.5 Greg Kampe vs. S. Mississippi, 1975 53.4 Cris Shale vs. Ball State, 1990 53.3 Bill Bradshaw vs. Ohio, 1953 53.0 Jim Phelps vs. Toledo, 1982
481 Cris Shale vs. Ball State, 1990 472 Cris Shale vs. Virginia Tech, 1990 460 Andy Pollock vs. Ohio State, 1997 Punting Average 57.5 57.5 Greg Kampe vs. S. Mississippi, 1975 53.4 Cris Shale vs. Ball State, 1990 53.3 Bill Bradshaw vs. Ohio, 1953
481 Cris Shale vs. Ball State, 1990 472 Cris Shale vs. Virginia Tech, 1990 460 Andy Pollock vs. Ohio State, 1997 Punting Average 57.5 Greg Kampe vs. S. Mississisppi, 1975 53.4 Cris Shale vs. Ball State, 1990 53.3 Bill Bradshaw vs. Ohio, 1953 53.0 Jim Phelps vs. Toledo, 1982 52.2 Andy Pollock vs. Ohio, 1996
481 Cris Shale vs. Ball State, 1990 472 Cris Shale vs. Virginia Tech, 1990 460 Andy Pollock vs. Ohio State, 1997 Punting Average 57.5 Greg Kampe vs. S. Mississisppi, 1975 53.4 Cris Shale vs. Ball State, 1990 53.3 Bill Bradshaw vs. Ohio, 1953 53.0 Jim Phelps vs. Toledo, 1982 52.2 Andy Pollock vs. Ohio, 1996 Plays
481 Cris Shale vs. Ball State, 1990 472 Cris Shale vs. Virginia Tech, 1990 460 Andy Pollock vs. Ohio State, 1997 Punting Average 57.5 Greg Kampe vs. S. Mississippi, 1975 53.4 Cris Shale vs. Ball State, 1990 53.3 Bill Bradshaw vs. Ohio, 1953 53.0 Jim Phelps vs. Toledo, 1982 52.2 Andy Pollock vs. Ohio, 1996 Plays 72 Omar Jacobs vs. Toledo, 2004
481 Cris Shale vs. Ball State, 1990 472 Cris Shale vs. Virginia Tech, 1990 460 Andy Pollock vs. Ohio State, 1997 Punting Average 57.5 Greg Kampe vs. S. Mississippi, 1975 53.4 Cris Shale vs. Ball State, 1990 53.3 Bill Bradshaw vs. Ohio, 1953 53.0 Jim Phelps vs. Toledo, 1982 52.2 Andy Pollock vs. Ohio, 1996 Plays 72 Omar Jacobs vs. Toledo, 2004 71 Josh Harris vs. Northwestern, 2003
481 Cris Shale vs. Ball State, 1990 472 Cris Shale vs. Virginia Tech, 1990 460 Andy Pollock vs. Ohio State, 1997 Punting Average 57.5 Greg Kampe vs. S. Mississippi, 1975 53.4 Cris Shale vs. Ball State, 1990 53.3 Bill Bradshaw vs. Ohio, 1953 53.0 Jim Phelps vs. Toledo, 1982 52.2 Andy Pollock vs. Ohio, 1996 Plays 72 Omar Jacobs vs. Toledo, 2004 71 Josh Harris vs. Northwestern, 2003 69 Brian McClure vs. Toledo, 1983
481
481 Cris Shale vs. Ball State, 1990 472 Cris Shale vs. Virginia Tech, 1990 460 Andy Pollock vs. Ohio State, 1997 Punting Average 57.5 Greg Kampe vs. S. Mississisppi, 1975 53.4 Cris Shale vs. Ball State, 1990 53.0 Jim Phelps vs. Toledo, 1982 52.2 Andy Pollock vs. Ohio, 1996 Plays 72 Omar Jacobs vs. Toledo, 2004 71 Josh Harris vs. Northwestern, 2003 69 Brian McClure vs. Toledo, 1983 67 Josh Harris vs. Miami (2), 2003 63 Tyler Sheehan vs. Michigan State, 2007
481 Cris Shale vs. Ball State, 1990 472 Cris Shale vs. Virginia Tech, 1990 460 Andy Pollock vs. Ohio State, 1997 Punting Average 57.5 Greg Kampe vs. S. Mississippi, 1975 53.4 Cris Shale vs. Ball State, 1990 53.3 Bill Bradshaw vs. Ohio, 1953 53.0 Jim Phelps vs. Toledo, 1982 52.2 Andy Pollock vs. Ohio, 1996 Plays 72 Omar Jacobs vs. Toledo, 2004 71 Josh Harris vs. Northwestern, 2003 69 Brian McClure vs. Toledo, 1983 67 Josh Harris vs. Miami (2), 2003 63 Tyler Sheehan vs. Michigan State, 2007 62 Josh Harris vs. Ohio State, 2003
481 Cris Shale vs. Ball State, 1990 472 Cris Shale vs. Virginia Tech, 1990 460 Andy Pollock vs. Ohio State, 1997 Punting Average 57.5 Greg Kampe vs. S. Mississippi, 1975 53.4 Cris Shale vs. Ball State, 1990 53.3 Bill Bradshaw vs. Ohio, 1953 53.0 Jim Phelps vs. Toledo, 1982 52.2 Andy Pollock vs. Ohio, 1996 Plays 72 Omar Jacobs vs. Toledo, 2004 71 Josh Harris vs. Northwestern, 2003 69 Brian McClure vs. Toledo, 1983 67 Josh Harris vs. Michigan State, 2007 62 Josh Harris vs. Ohio State, 2003 60 Josh Harris vs. Northern Illinois, 2003
481 Cris Shale vs. Ball State, 1990 472 Cris Shale vs. Virginia Tech, 1990 460 Andy Pollock vs. Ohio State, 1997 Punting Average 57.5 Greg Kampe vs. S. Mississippi, 1975 53.4 Cris Shale vs. Ball State, 1990 53.3 Bill Bradshaw vs. Ohio, 1953 53.0 Jim Phelps vs. Toledo, 1982 52.2 Andy Pollock vs. Ohio, 1996 Plays 72 Omar Jacobs vs. Toledo, 2004 71 Josh Harris vs. Northwestern, 2003 69 Brian McClure vs. Toledo, 1983 67 Josh Harris vs. Miami (2), 2003 63 Tyler Sheehan vs. Michigan State, 2007 62 Josh Harris vs. Northern Illinois, 2003 60 Josh Harris vs. Northern Illinois, 2003 60 Rich Dackin vs. Eastern Michigan, 1987
481 Cris Shale vs. Ball State, 1990 472 Cris Shale vs. Virginia Tech, 1990 460 Andy Pollock vs. Ohio State, 1997 Punting Average 57.5 Greg Kampe vs. S. Mississippi, 1975 53.4 Cris Shale vs. Ball State, 1990 53.3 Bill Bradshaw vs. Ohio, 1953 53.0 Jim Phelps vs. Toledo, 1982 52.2 Andy Pollock vs. Ohio, 1996 Plays 72 Omar Jacobs vs. Toledo, 2004 71 Josh Harris vs. Northwestern, 2003 69 Brian McClure vs. Toledo, 1983 67 Josh Harris vs. Michigan State, 2007 62 Josh Harris vs. Ohio State, 2003 60 Josh Harris vs. Northern Illinois, 2003
481 Cris Shale vs. Ball State, 1990 472 Cris Shale vs. Virginia Tech, 1990 460 Andy Pollock vs. Ohio State, 1997 Punting Average 57.5 Greg Kampe vs. S. Mississisppi, 1975 53.4 Cris Shale vs. Ball State, 1990 53.3 Bill Bradshaw vs. Ohio, 1953 53.0 Jim Phelps vs. Toledo, 1982 52.2 Andy Pollock vs. Ohio, 1996 Plays Omar Jacobs vs. Toledo, 2004 71 Josh Harris vs. Northwestern, 2003 69 Brian McClure vs. Toledo, 1983 67 Josh Harris vs. Miami (2), 2003 63 Tyler Sheehan vs. Michigan State, 2007 62 Josh Harris vs. Northern Illinois, 2003 60 Josh Harris vs. Northern Illinois, 2003 60 Rich Dackin vs. Eastern Michigan, 1987 60 Brian McClure vs. Central Michigan, 1983
481 Cris Shale vs. Ball State, 1990 472 Cris Shale vs. Virginia Tech, 1990 460 Andy Pollock vs. Ohio State, 1997 Punting Average 57.5 57.5 Greg Kampe vs. S. Mississippi, 1975 53.4 Cris Shale vs. Ball State, 1990 53.0 Jim Phelps vs. Toledo, 1982 52.2 Andy Pollock vs. Ohio, 1996 Plays Omar Jacobs vs. Toledo, 2004 71 Josh Harris vs. Northwestern, 2003 69 Brian McClure vs. Toledo, 1983 67 Josh Harris vs. Miami (2), 2003 63 Tyler Sheehan vs. Michigan State, 2007 62 Josh Harris vs. Ohio State, 2003 60 Josh Harris vs. Eastern Michigan, 1987 60 Brian McClure vs. Central Michigan, 1983 Yards Gained
481
481 Cris Shale vs. Ball State, 1990 472 Cris Shale vs. Virginia Tech, 1990 460 Andy Pollock vs. Ohio State, 1997 Punting Average 57.5 57.5 Greg Kampe vs. S. Mississippi, 1975 53.4 Cris Shale vs. Ball State, 1990 53.3 Bill Bradshaw vs. Ohio, 1953 52.2 Andy Pollock vs. Ohio, 1996 Plays Omar Jacobs vs. Toledo, 2004 71 Josh Harris vs. Northwestern, 2003 69 Brian McClure vs. Toledo, 1983 67 Josh Harris vs. Michigan State, 2007 63 Tyler Sheehan vs. Michigan State, 2003 60 Josh Harris vs. Northern Illinois, 2003 60 Rich Dackin vs. Eastern Michigan, 1987 60 Brian McClure vs. Central Michigan, 1983 Vards Gained 527 Josh Harris vs. Northwestern, 2001
481

Punt Returns	
10 Bob Harris vs. Central Michigan,	1950
7Chip Otten vs. Western Michigan,	
7Bill Pittman vs. Kent,	
7	
6 Bill Pittman vs. Marshall,	
6Bob Zimpfer vs. Utah State,	
obob Zimpter vs. Otali state,	1707
Punt Return Yards	
152Bob Zimpfer vs. Quan. Mar.,	1967
125Joe Souliere vs. Marshall,	1965
118Bob Harris vs. Central Michigan,	1950
111Courtney Davis vs. Kent,	
103Joe Souliere vs. W. Michigan,	1965
Pass Interceptions	
3 Janssen Patton vs. Kent State,	2000
3	
3	
Carlos Brooks vs. Kent State,	
3	
3Shawn Simms vs. Toledo,	
3	1981
3Arch Tunnell vs. Cal Poly SLO,	
3Jack Harbaugh vs. Delaware,	1959
Pass Interception Yards	
127 Julius Livas vs. Miami,	1971
90Rodney Lash vs. Toledo,	
83Melvin Marshall vs. Ball State,	
80Melvin Marshall vs. BYU,	
79P.J. Mahone vs. WKU,	
66Pete Schmidt vs. Findlay,	
Kickoff Returns	
8Joe Alls vs. Toledo,	
8Reggie Thornton vs. TCU,	
7Reggie Thornton vs. Penn State,	
7Roger Williams vs. Miami and BC,	
6Leon Weathersby vs. Ohio State,	
6Shawn Potts vs. Ohio,	
6Bill Pittman vs. Ohio,	
6 Eric McGhee vs. Wisconsin,	1992
Kickoff Return Yards	
181Joe Alls vs. Toledo,	2001
177Reggie Thornton vs. TCU,	
172	
168	
158 Steve Kuehl vs. Toledo,	
154	
144Leon Weathersby vs. Ohio State,	1997
138 Leon Weathersby vs. Western Mich.,	
	-///



Omar Jacobs was involved in a school record 72 plays at Toledo in 2004.

....Josh Harris vs. Northwestern, 2003

.. Omar Jacobs vs. Toledo, 2004



RECORD BOOK • INDIVIDUAL SEASON RECORDS

1,444		LEADERS
Paul Miles, 1971 LeRoy Smith, 1991 253 Bryant Jones, 1981 250 Paul Miles, 1973 Paul Miles, 1974 1,185 Paul Miles, 1974 1,185 Paul Miles, 1974 1,185 Paul Miles, 1974 1,185 Paul Miles, 1974 1,114 Dans Saleet, 1975 1,098 P.J. Pope, 2004 1,051 Bryant Jones, 1981 1,036 Bernard White, 1984 1,036 Paul Miles, 1973 1,024 Paul Miles, 1974 Paul Miles, 1974 Paul Miles, 1972 1,005 P.J. Pope, 2003 P.J. Pope, 2003 P.J. Pope, 2004 P.J. Pope, 2005 P.J. Pope, 2004 P.J. Pope, 2005 P.J. Pope, 2005 P.J. Pope, 2004 P.J. Pope, 2005 P.J. Po		Davis Proston 1074
LeRoy Smith, 1991 253		
Net Yards Rushing 1,444		
Net Yards Rushing 1,444		
Net Yards Rushing		
1,444	250	Paul Miles, 1973
1,444		
1,414	Net Yards Rushing	
1,185	1,444	Fred Durig, 1951
1,114	1,414	Dave Preston, 1974
1,114	1.185	Paul Miles, 1971
1,098	*	-
1,051		
1,036		
1,030		
1,024	*	
Rushing Touchdowns		
Rushing Touchdowns 20		
Dosh Harris, 2002	1,005	P.J. Pope, 2003
Dosh Harris, 2002		
19	Rushing Touchdowns	
18 Bernard White, 1985 15 P.J. Pope, 2004 15 Bernard White, 1984 Average Yards Per Carry Fred Durig, 1951 6.7 Willie Geter, 2006 6.6 Joe Alls, 2002 6.4 B.J. Lane, 2003 6.2 P.J. Pope, 2004 6.1 Willie Geter, 2007 5.8 Carlos Jackson, 1955 5.7 Dan Saleet, 1975 5.6 Richard Pont, 1956 5.3 P.J. Pope, 2003 5.2 Dave Windatt, 1978 Passing Attempts 494 Josh Harris, 2003 476 Tyler Sheehan, 2007 466 Brian McClure, 1983 462 Omar Jacobs, 2004 414 Brian McClure, 1984 400 Tyler Sheehan, 2008 394 Rich Dackin, 1985 Pass Completions Josh Harris, 2003 309 Omar Jacobs, 2004 400 Tyler Sheehan, 2006 263 Brian McClure, 1983 266 Brian McClure, 1984 267 Tyler Sheehan, 2006		
15		
Average Yards Per Carry 6.7	18	Bernard White, 1985
Average Yards Per Carry 6.7	15	P.J. Pope, 2004
6.7. Fred Durig, 1951 6.7. Willie Geter, 2006 6.6. Joe Alls, 2002 6.4. B.J. Lane, 2003 6.2. P.J. Pope, 2004 6.1. Don Lisbon, 1966 6.1. Willie Geter, 2007 6.1. Don Lisbon, 1966 6.1. Willie Geter, 2007 5.8. Carlos Jackson, 1955 5.7. Dan Saleet, 1975 5.6. Richard Pont, 1956 5.5. Brent Martin, 1998 5.4. Dan Macon, 2006 5.5. Dave Windatt, 1978 Passing Attempts 494 Josh Harris, 2003 476 Tyler Sheehan, 2007 466 Brian McClure, 1983 462 Omar Jacobs, 2004 414 Brian McClure, 1983 400 Tyler Sheehan, 2007 394 Rich Dackin, 1985 Pass Completions 325 Josh Harris, 2003 309 Omar Jacobs, 2004 303 Tyler Sheehan, 2007 208 Brian McClure, 1983 226 Brian McClure, 1983 227 Tyler Sheehan, 2007 3,264 Brian McClure, 1985 4,002 Omar Jacobs, 2004 3,364 Tyler Sheehan, 2007 3,264 Brian McClure, 1985 4,002 Omar Jacobs, 2004 4,005 Tyler Sheehan, 2007 4,007 Rich Dackin, 1985 4,008 Brian McClure, 1985 4,009 Rich Dackin, 1985 4	15	Bernard White, 1984
6.7. Fred Durig, 1951 6.7. Willie Geter, 2008 6.6. Joe Alls, 2002 6.6. B.J. Lane, 2003 6.2. P.J. Pope, 2004 6.1. Don Lisbon, 1966 6.1. Willie Geter, 2008 6.2. P.J. Pope, 2004 6.1. Don Lisbon, 1966 6.1. Willie Geter, 2007 5.8. Carlos Jackson, 1955 5.8. Carlos Jackson, 1955 5.7. Dan Saleet, 1975 5.6. Richard Pont, 1956 5.5. Brent Martin, 1998 5.4. Dan Macon, 2006 5.5. Dave Windatt, 1978 Passing Attempts 494 Josh Harris, 2003 476 Tyler Sheehan, 2007 476 Tyler Sheehan, 2007 476 Brian McClure, 1983 462 Omar Jacobs, 2004 414 Brian McClure, 1984 400 Tyler Sheehan, 2008 394 Rich Dackin, 1985 Pass Completions 325 Josh Harris, 2003 309 Omar Jacobs, 2004 303 Tyler Sheehan, 2007 208 Brian McClure, 1982 207 Tyler Sheehan, 2007 208 Brian McClure, 1982 207 Tyler Sheehan, 2007 3,264 Brian McClure, 1985 4002 Omar Jacobs, 2004 3,264 Brian McClure, 1985 4002 Omar Jacobs, 2004 3,264 Brian McClure, 1985 4002 Omar Jacobs, 2004 3,264 Brian McClure, 1985 4002 Tyler Sheehan, 2007 3,264 Brian McClure, 1985 4002 Tyler Sheehan, 2007 3,264 Brian McClure, 1985 4002 Tyler Sheehan, 2007 4000 Tyler Sheehan, 2007		
6.7. Willie Geter, 2008 6.6		
6.6		
6.6	6.7	Willie Geter, 2008
6.4 B.J. Lane, 2003 6.2 P.J. Pope, 2004 6.1 Don Lisbon, 1966 6.1 Willie Geter, 2007 5.8 Carlos Jackson, 1955 5.7 Dan Saleet, 1975 5.6 Richard Pont, 1956 5.5 Brent Martin, 1995 5.4 Dan Macon, 2006 5.3 P.J. Pope, 2003 5.2 Dave Windatt, 1978 Passing Attempts 494 Josh Harris, 2003 476 Tyler Sheehan, 2007 466 Brian McClure, 1983 462 Omar Jacobs, 2004 414 Brian McClure, 1983 994 Rich Dackin, 1985 Pass Completions 325 Josh Harris, 2003 309 Omar Jacobs, 2004 7098 Brian McClure, 1983 267 Tyler Sheehan, 2007 298 Brian McClure, 1983 266 Brian McClure, 1984 266 Brian McClure, 1985 267 Tyler Sheehan, 2007 288 Brian McClure, 1985 266 Brian McClure, 1985 267 Tyler Sheehan, 2007 268 Brian McClure, 1985 269 Brian McClure, 1985 260 Brian McClure, 1985 260 Brian McClure, 1985 261 Tyler Sheehan, 2007 3,264 Brian McClure, 1985 2,679 Rich Dackin, 1985 2,670 Rich Dackin, 1985 2,671 Tyler Sheehan, 2006 3,264 Brian McClure, 1985 2,672 Rich Dackin, 1985 2,674 Brian McClure, 1985 2,674 Brian McClure, 1985 2,674 Brian McClure, 1985 2,674 Brian McClure, 1985 2,677 Rich Dackin, 1985 2,679 Rich Dackin, 1985 2,670 Rich Dackin, 1985 2,671 Mry Sheehan, 2006 3,204 3,204 Brian McClure, 1985		
6.2		
6.1		5
6.1 Willie Geter, 2007 5.8 Carlos Jackson, 1955 5.7 Dan Saleet, 1975 5.6 Richard Pont, 1956 5.5 Brent Martin, 1998 5.4 Dan Macon, 2006 5.3 PJ. Pope, 2003 5.2 Dave Windatt, 1978 Passing Attempts 494 Josh Harris, 2003 476 Tyler Sheehan, 2007 466 Brian McClure, 1983 462 Omar Jacobs, 2004 414 Brian McClure, 1984 400 Tyler Sheehan, 2008 394 Rich Dackin, 1989 Pass Completions 325 Josh Harris, 2003 309 Omar Jacobs, 2004 303 Tyler Sheehan, 2007 298 Brian McClure, 1984 267 Tyler Sheehan, 2008 263 Brian McClure, 1984 226 Brian McClure, 1983 256 Tyler Sheehan, 2008 3,813 Josh Harris, 2003 3,264 Brian McClure, 1985 2,674 Brian McClure, 1982 2,951 Brian McClure, 1982 2,679 Rich Dackin, 1985 2,671 Dackin, 1985 2,672 Brian McClure, 1985 2,673 Brian McClure, 1985 2,674 Brian McClure, 1985 2,674 Brian McClure, 1985 2,674 Brian McClure, 1985 2,679 Rich Dackin, 1985 2,671 Dackin, 1985 2,672 Brian McClure, 1985 2,673 Brian McClure, 1985 2,674 Brian McClure, 1985 2,674 Brian McClure, 1985 2,674 Brian McClure, 1985 2,674 Brian McClure, 1985 2,679 Rich Dackin, 1985 2,679 Rich Dackin, 1985 2,671 Brian McClure, 1985 2,672 Brian McClure, 1985 2,673 Brian McClure, 1985 2,674 Brian McClure, 1985 2,674 Brian McClure, 1985 2,674 Brian McClure, 1985 2,677 Brian McClure, 1985 2,679 Rich Dackin, 1985 2,679 Rich		
5.8 Carlos Jackson, 1955 5.7 Dan Saleet, 1975 5.6 Richard Pont, 1956 5.5 Brent Martin, 1998 5.4 Dan Macon, 2006 5.3 P.J. Pope, 2003 5.2 Dave Windatt, 1978 Passing Attempts 494 Josh Harris, 2003 476 Tyler Sheehan, 2007 466 Brian McClure, 1983 462 Omar Jacobs, 2004 414 Brian McClure, 1984 400 Tyler Sheehan, 2008 394 Rich Dackin, 1985 Pass Completions 325 Josh Harris, 2003 309 Omar Jacobs, 2004 267 Tyler Sheehan, 2007 298 Brian McClure, 1983 267 Tyler Sheehan, 2008 263 Brian McClure, 1984 226 Brian McClure, 1984 227 Rich Dackin, 1985 241 <		
5.7.		
5.6	5.8	Carlos Jackson, 1955
5.6	5.7	Dan Saleet, 1975
5.5. Brent Martin, 1998 5.4. Dan Macon, 2006 5.3. PJ. Pope, 2003 5.2. Dave Windatt, 1978 Passing Attempts 494 Josh Harris, 2003 476 Tyler Sheehan, 2007 466 Brian McClure, 1983 462 Omar Jacobs, 2004 414 Brian McClure, 1984 400 Tyler Sheehan, 2007 394 Rich Dackin, 1985 Pass Completions 325 Josh Harris, 2003 309 Omar Jacobs, 2004 303 Tyler Sheehan, 2007 298 Brian McClure, 1984 267 Tyler Sheehan, 2007 263 Brian McClure, 1984 264 Brian McClure, 1985 Yards Passing 4,002 Omar Jacobs, 2004 3,813 Josh Harris, 2003 3,264 Tyler Sheehan, 2007 3,264 Brian McClure, 1984 2,679 Rich Dackin, 1985 2,674 Brian McClure, 1982 2,679 Rich Dackin, 1985 2,674 Brian McClure, 1984 2,679 Rich Dackin, 1985 2,674 Brian McClure, 1985 4,002 Tyler Sheehan, 2006 Touchdown Passes 41 Omar Jacobs, 2004 27 Josh Harris, 2003	5.6	Richard Pont, 1950
5.4 Dan Macon, 2006 5.3 P.J. Pope, 2003 5.2 Dave Windatt, 1978 Passing Attempts 494 Josh Harris, 2003 476 Tyler Sheehan, 2007 466 Brian McClure, 1983 462 Omar Jacobs, 2004 414 Brian McClure, 1984 400 Tyler Sheehan, 2008 394 Rich Dackin, 1985 Pass Completions 325 Josh Harris, 2003 309 Omar Jacobs, 2004 303 Tyler Sheehan, 2007 298 Brian McClure, 1982 267 Tyler Sheehan, 2008 263 Brian McClure, 1984 226 Brian McClure, 1985 Yards Passing 4,002 Omar Jacobs, 2004 3,813 Josh Harris, 2003 3,264 Tyler Sheehan, 2007 2,951 Brian McClure, 1984 2,679 Rich Dackin, 1985 2,679 Rich Dackin, 1985 2,610 Tyler Sheehan, 2006 Touchdown Passes 41 Omar Jaco	5.5	Brent Martin, 1998
5.3		
5.2 Dave Windatt, 1978 Passing Attempts 494 Josh Harris, 2003 476 Tyler Sheehan, 2007 466 Brian McClure, 1983 462 Omar Jacobs, 2004 414 Brian McClure, 1984 400 Tyler Sheehan, 2008 394 Rich Dackin, 1985 Pass Completions Josh Harris, 2003 309 Omar Jacobs, 2004 303 Tyler Sheehan, 2007 298 Brian McClure, 1982 267 Tyler Sheehan, 2008 226 Brian McClure, 1982 226 Brian McClure, 1983 4002 Omar Jacobs, 2004 3,813 Josh Harris, 2003 3,264 Tyler Sheehan, 2007 2,951 Brian McClure, 1982 2,679 Rich Dackin, 1982 2,674 Brian McClure, 1983 2,610 Tyler Sheehan, 2008 Touchdown Passes 41 Omar Jacobs, 2004 27 Josh Harris, 2003		
Passing Attempts		
494		,
476	Passing Attempts	
466. Brian McClure, 1983 462. Omar Jacobs, 2004 414. Brian McClure, 1984 400. Tyler Sheehan, 2008 3994. Rich Dackin, 1985 Pass Completions 325. Josh Harris, 2003 309. Omar Jacobs, 2004 303. Tyler Sheehan, 2007 298. Brian McClure, 1983 267. Tyler Sheehan, 2007 263. Brian McClure, 1983 226. Brian McClure, 1984 226. Brian McClure, 1983 3,264. Tyler Sheehan, 2007 3,813. Josh Harris, 2003 3,264. Tyler Sheehan, 2007 2,951. Brian McClure, 1983 2,679. Rich Dackin, 1984 2,679. Rich Dackin, 1985 2,674. Brian McClure, 1983 2,674. Brian McClure, 1983 2,674. Brian McClure, 1983 2,674. Brian McClure, 1984 2,679. Rich Dackin, 1985 2,674. Brian McClure, 1985 2,675. Brian McClure, 1985 2,676. Brian McClure, 1985 2,677. Brian McClure, 1985 2,679. Rich Dackin, 1985 2,679. Rich Dacki	494	Josh Harris, 2003
466. Brian McClure, 1983 462. Omar Jacobs, 2004 414. Brian McClure, 1984 400. Tyler Sheehan, 2008 3994. Rich Dackin, 1985 Pass Completions 325. Josh Harris, 2003 309. Omar Jacobs, 2004 303. Tyler Sheehan, 2007 298. Brian McClure, 1983 267. Tyler Sheehan, 2007 263. Brian McClure, 1983 226. Brian McClure, 1984 226. Brian McClure, 1983 3,264. Tyler Sheehan, 2007 3,813. Josh Harris, 2003 3,264. Tyler Sheehan, 2007 2,951. Brian McClure, 1983 2,679. Rich Dackin, 1984 2,679. Rich Dackin, 1985 2,674. Brian McClure, 1983 2,674. Brian McClure, 1983 2,674. Brian McClure, 1983 2,674. Brian McClure, 1984 2,679. Rich Dackin, 1985 2,674. Brian McClure, 1985 2,675. Brian McClure, 1985 2,676. Brian McClure, 1985 2,677. Brian McClure, 1985 2,679. Rich Dackin, 1985 2,679. Rich Dacki	476	Tyler Sheehan, 2007
462		
414. Brian McClure, 1984 400 Tyler Sheehan, 2006 394 Rich Dackin, 1985 Pass Completions 325 Josh Harris, 2003 309 Omar Jacobs, 2004 303 Tyler Sheehan, 2007 298 Brian McClure, 1983 267 Tyler Sheehan, 2007 263 Brian McClure, 1984 226 Brian McClure, 1985 Yards Passing 4,002 Omar Jacobs, 2004 3,813 Josh Harris, 2003 3,264 Tyler Sheehan, 2007 3,264 Brian McClure, 1984 2,679 Rich Dackin, 1985 2,674 Brian McClure, 1985 2,675 Rich Dackin, 1985 2,676 Brian McClure, 1985 2,677 Rich Dackin, 1985 2,674 Brian McClure, 1985 2,675 Brian McClure, 1985 2,676 Brian McClure, 1985 2,677 Brian McClure, 1985 2,677 Brian McClure, 1985 2,678 Brian McClure, 1985 2,679 Brian McClure, 1985 2,679 Brian McClure, 1985 2,670 Brian McClure,		
## Add ##		
394 Rich Dackin, 1989 Pass Completions 325 Josh Harris, 2003 309 Omar Jacobs, 2004 303 Tyler Sheehan, 2007 298 Brian McClure, 1983 267 Tyler Sheehan, 2008 226 Brian McClure, 1984 226 Brian McClure, 1985 Yards Passing Omar Jacobs, 2004 4,002 Josh Harris, 2003 3,813 Josh Harris, 2003 3,264 Tyler Sheehan, 2007 2,951 Brian McClure, 1984 2,679 Rich Dackin, 1985 2,674 Brian McClure, 1985 2,610 Tyler Sheehan, 2006 Touchdown Passes 41 Omar Jacobs, 2004 41 Omar Jacobs, 2004 27 Josh Harris, 2003		
Pass Completions Josh Harris, 2003 325 Josh Harris, 2003 309 Omar Jacobs, 2004 303 Tyler Sheehan, 2007 298 Brian McClure, 1982 267 Tyler Sheehan, 2008 263 Brian McClure, 1982 226 Brian McClure, 1985 Yards Passing Omar Jacobs, 2004 4,002 Omar Jacobs, 2004 3,813 Josh Harris, 2003 3,264 Tyler Sheehan, 2007 2,951 Brian McClure, 1982 2,679 Rich Dackin, 1982 2,674 Brian McClure, 1983 2,610 Tyler Sheehan, 2008 Touchdown Passes 41 41 Omar Jacobs, 2004 27 Josh Harris, 2003		
325	394	Rich Dackin, 1985
325	Pass Completions	
309 Omar Jacobs, 2004 303 Tyler Sheehan, 2007 298 Brian McClure, 1983 267 Tyler Sheehan, 2008 263 Brian McClure, 1984 226 Brian McClure, 1985 Yards Passing 4,002 Omar Jacobs, 2004 3,813 Josh Harris, 2003 3,264 Brian McClure, 1985 2,951 Brian McClure, 1982 2,679 Rich Dackin, 1982 2,674 Brian McClure, 1985 2,610 Tyler Sheehan, 2006 Touchdown Passes 41 Omar Jacobs, 2004 27 Josh Harris, 2003		Iosh Harris 2003
303		
298 Brian McClure, 1982 267 Tyler Sheehan, 2008 263 Brian McClure, 1982 226 Brian McClure, 1985 Yards Passing 4,002 Omar Jacobs, 2004 3,813 Josh Harris, 2003 3,264 Tyler Sheehan, 2007 2,951 Brian McClure, 1982 2,679 Rich Dackin, 1985 2,674 Brian McClure, 1985 2,610 Tyler Sheehan, 2008 Touchdown Passes 41 Omar Jacobs, 2004 27 Josh Harris, 2003		
267 Tyler Sheehan, 2008 263 Brian McClure, 198e 226 Brian McClure, 198e Yards Passing Omar Jacobs, 200e 4,002 Omar Jacobs, 200e 3,813 Josh Harris, 200e 3,264 Tyler Sheehan, 200e 2,951 Brian McClure, 198e 2,679 Rich Dackin, 198e 2,674 Brian McClure, 198e 2,610 Tyler Sheehan, 200e Touchdown Passes 41 41 Omar Jacobs, 200e 27 Josh Harris, 200e		
263 Brian McClure, 1982 226 Brian McClure, 1985 Yards Passing 4,002 Omar Jacobs, 2004 3,813 Josh Harris, 2003 3,264 Tyler Sheehan, 2007 3,264 Brian McClure, 1982 2,951 Brian McClure, 1982 2,679 Rich Dackin, 1982 2,674 Brian McClure, 1982 2,674 Brian McClure, 1985 2,610 Tyler Sheehan, 2008 Touchdown Passes 41 Omar Jacobs, 2004 27 Josh Harris, 2003		
Yards Passing Omar Jacobs, 2004 4,002 Omar Jacobs, 2004 3,813 Josh Harris, 2003 3,264 Tyler Sheehan, 2007 3,264 Brian McClure, 1982 2,951 Brian McClure, 1982 2,679 Rich Dackin, 1986 2,674 Brian McClure, 1982 2,610 Tyler Sheehan, 2008 Touchdown Passes 41 41 Omar Jacobs, 2004 27 Josh Harris, 2003	267	Tyler Sheehan, 2008
Yards Passing Omar Jacobs, 2004 4,002 Omar Jacobs, 2004 3,813 Josh Harris, 2003 3,264 Tyler Sheehan, 2007 3,264 Brian McClure, 1982 2,951 Brian McClure, 1982 2,679 Rich Dackin, 1986 2,674 Brian McClure, 1982 2,610 Tyler Sheehan, 2008 Touchdown Passes 41 41 Omar Jacobs, 2004 27 Josh Harris, 2003	263	Brian McClure, 1984
4,002 Omar Jacobs, 200-2 3,813 Josh Harris, 2003 3,264 Tyler Sheehan, 2007 3,264 Brian McClure, 198-2 2,951 Brian McClure, 198-2 2,679 Rich Dackin, 198-2 2,674 Brian McClure, 198-2 2,610 Tyler Sheehan, 2008 Touchdown Passes 41 Omar Jacobs, 200-2 27 Josh Harris, 2003	226	Brian McClure, 1985
4,002 Omar Jacobs, 200-2 3,813 Josh Harris, 2003 3,264 Tyler Sheehan, 2007 3,264 Brian McClure, 198-2 2,951 Brian McClure, 198-2 2,679 Rich Dackin, 198-2 2,674 Brian McClure, 198-2 2,610 Tyler Sheehan, 2008 Touchdown Passes 41 Omar Jacobs, 200-2 27 Josh Harris, 2003		
3,813 Josh Harris, 2003 3,264 Tyler Sheehan, 2007 3,264 Brian McClure, 1983 2,951 Brian McClure, 1984 2,679 Rich Dackin, 1985 2,674 Brian McClure, 1985 2,610 Tyler Sheehan, 2008 Touchdown Passes 41 Omar Jacobs, 2004 27 Josh Harris, 2003		
3,264 Tyler Sheehan, 2007 3,264 Brian McClure, 1983 2,951 Brian McClure, 1984 2,679 Rich Dackin, 1985 2,674 Brian McClure, 1985 2,610 Tyler Sheehan, 2008 Touchdown Passes 41 41 Omar Jacobs, 2004 27 Josh Harris, 2003		
3,264 Brian McClure, 1983 2,951 Brian McClure, 1984 2,679 Rich Dackin, 1985 2,674 Brian McClure, 1985 2,610 Tyler Sheehan, 2008 Touchdown Passes 41 Omar Jacobs, 2004 27 Josh Harris, 2003		
2,951 Brian McClure, 1984 2,679 Rich Dackin, 1985 2,674 Brian McClure, 1985 2,610 Tyler Sheehan, 2008 Touchdown Passes 41 Omar Jacobs, 2004 27 Josh Harris, 2003	3,264	Tyler Sheehan, 2007
2,951 Brian McClure, 1984 2,679 Rich Dackin, 1985 2,674 Brian McClure, 1985 2,610 Tyler Sheehan, 2008 Touchdown Passes 41 Omar Jacobs, 2004 27 Josh Harris, 2003	3,264	Brian McClure, 1983
2,679 Rich Dackin, 1985 2,674 Brian McClure, 1985 2,610 Tyler Sheehan, 2008 Touchdown Passes 41 Omar Jacobs, 2004 27 Josh Harris, 2003		
2,674 Brian McClure, 1985 2,610 Tyler Sheehan, 2008 Touchdown Passes Omar Jacobs, 2004 41 Omar Jacobs, 2004 27 Josh Harris, 2003		
2,610 Tyler Sheehan, 2008 Touchdown Passes 41 41 Omar Jacobs, 2004 27 Josh Harris, 2003		
Touchdown Passes 41Omar Jacobs, 2004 27Josh Harris, 2003		
41Omar Jacobs, 2004 27Josh Harris, 2003	-, -	,
27Josh Harris, 2003	Touchdown Passes	
26Omar Jacobs, 2005		
	26	Omar Jacobs, 2005

MENTEGAL		
25Ryan H	enry,	1994
23Tyler She	ehan.	200
21Brian McC	llure.	1984
20Tyler She		
19Josh H		
J		
Passing Percentage		
.669Omar Ja	cobs,	2004
.668Tyler She		
.658Josh H		
.642Brian McC		
.637Tyler She		
.635	Jure,	1984
.620	otts,	1900
Passing Efficiency Rating		
212.42Max Min	nich.	1948
192.94Jim B		
167.20Omar Ja	cobs,	2004
161.56Jim 1		
150.92Omar Ja	cobs,	200
Average Yards Per Completion		407
15.5		
15.4 Ennis W 14.7 Mark N		
14.1		
14.0Ryan H		
14.0Bob Nio		
13.8Mike W		
13.6Ryan H		
13.6Bob Nie		
13.3Omar Ja	cobs,	200
13.1 Greg T	aylor,	1980
13.0Bob Nie		
12.8	filler,	197
Receptions		
99Cole Ma	ener.	2003
83Robert I		
82Freddie Ba		
77Cole Ma	gner,	2004
74Charles Sh	aron,	200
72Robert I		
70Mark Dox		
69David Bau	itista,	2000
Reception Yards		
1,138Cole Ma	oner	200
1,107Stan Hu		
1,070Charles Sh		
984Steve San		
973Robert I		
962Freddie Ba	rnes,	200
943 Mark Szlac	chcic,	199
Touchdown Receptions		200
15		
14Steve Sar 11Jim I		
10Ronnie I		
10 Cole Ma		
	gner,	2003
10Cole Ma 10Charles Sh	gner,	2003
10Charles Sh Average Yards Per Reception	gner, aron,	2003 2003
10Charles Sh Average Yards Per Reception 21.7Robert Schno	gner, aron, elker,	2003 2003 1949
Average Yards Per Reception 21.7	gner, aron, elker, eard,	2003 2003 1949 198
10 Charles Sh Average Yards Per Reception 21.7 21.2 Ronald H 19.8 Ronnie I	gner, aron, elker, eard, Redd,	2003 2003 1949 1983 1993
10 Charles Sh Average Yards Per Reception 21.7 21.2 Robert Schn 21.2 Ronald H 19.8 Ronnie I 19.3 Kurt Ge	gner, aron, elker, eard, Redd, rling,	2003 2003 1949 1987 1993 1998
10 Charles Sh Average Yards Per Reception 21.7 21.7 Robert Schn 21.2 Ronald H 19.8 Ronnie I 19.3 Kurt Ge 18.6 Robert I	gner, aron, elker, eard, Redd, rling, Redd,	2003 2003 1949 1987 1993 1998
10 Charles Sh Average Yards Per Reception 21.7 21.7 Robert Schn 21.2 Ronald H 19.8 Ronnie I 19.3 Kurt Ge 18.6 Robert I 18.2 Jermiah K	gner, aron, elker, eard, Redd, rling, Redd,	2003 2003 1949 1993 1998 1998 2007
10 Charles Sh Average Yards Per Reception 21.7 Robert Schn 21.2 Ronald H 19.8 Ronnie I 19.3 Kurt Ge 18.6 Robert I 18.2 Jermiah K 18.1 Jeff G	gner, aron, elker, eard, Redd, rling, Redd, elley, roth,	2003 2003 1949 1983 1998 1998 2003 1976
10 Charles Sh Average Yards Per Reception 21.7 21.7 Robert Schn 21.2 Ronald H 19.8 Ronnie I 19.3 Kurt Ge 18.6 Robert I 18.2 Jermiah K 18.1 Jeff G 18.0 Ronald H	gner, aron, elker, eard, Redd, rling, Redd, elley, roth, eard,	2000 2000 1949 1983 1998 1998 2000 1976 1989
10 Charles Sh Average Yards Per Reception 21.7 Robert Schm 21.2 Ronald H 19.8 Ronnie I 19.3 Kurt Ge 18.6 Robert I 18.2 Jermiah K 18.1 Jeff G 18.0 Ronald H 17.9 Steve Sar	gner, aron, elker, eard, Redd, rling, Redd, elley, roth, eard, aders,	2003 2003 1948 1998 1998 2007 1976 1988 2004
	gner, aron, elker, eard, Redd, rling, Redd, elley, roth, eard, iders, eard,	2003 2003 1949 1993 1993 2007 1976 2004 1988

ISON RECORDS	
17.6Stan Hunter,	1983
17.3	
All-Purpose Yards	
1,603	
1,592	
1,522 Ronnie Redd,	
1,467	
1,444Fred Durig,	
1,438	
1,436Bernard White,	
1,429Bob Zimpfer,	
1,425Courtney Davis,	1990
1,370Charles Sharon,	2004
1,343Darryl Story,	1983
Touchdowns Scored	
22Josh Harris,	
21	
19 Bernard White,	
19	
15 Steve Sanders, 15 Bernard White,	
14	
P. 1. 0	
Points Scored 134Josh Harris,	2001
134 Josh Harris, 126 PJ. Pope,	
114Bernard White,	
114Dave Preston,	
111Shaun Suisham,	
105 Brian Leaver,	
T. D. D. L. A.	
Extra Point Attempts 69Shaun Suisham,	200.
60 Shaun Suisham,	
59 Shaun Suisham,	
47 Sinisa Vrvilo,	
45Shaun Suisham,	
43 Brian Leaver,	
43 Sinisa Vrvilo,	2008
Extra Points Made	
69Shaun Suisham,	2004
57Shaun Suisham,	
56Shaun Suisham,	
47 Sinisa Vrvilo,	
44	
42 Brian Leaver,	
41 Sinisa Vrvilo,	
40 Paul Silvi,	1983
Field Goals Made	100/
21	
16 Jason Zeller,	
16Gehad Youssef,	
15 Sinisa Vrvilo,	
14Shaun Suisham,	
Punt Attempts	
80	198:
80Tom Lawrence,	1969
75Andy Pollock,	
75Greg A. Johnson,	
67Jim Phelps,	1983
Punting Yards	
3,321Jim Phelps,	
3,131Andy Pollock,	
3,098Greg A. Johnson,	
3,087	
2,923Tom Lawrence,	1969



RECORD BOOK • INDIVIDUAL SEASON RECORDS

Punting Average		Kickoff Returns
	Cris Shale, 1990	39
	Andy Pollock, 1998	30
	Bill Bradshaw, 1953	30
	Bill Bradshaw, 1954	28
42.1	Norm Limpert, 1964	26
		23
Total Plays		23
709	Josh Harris, 2003	
571	Tyler Sheehan, 2007	Kickoff Return Yards
557	Omar Jacobs, 2004	954
539	Josh Harris, 2002	669
	Brian McClure, 1983	661
	Tyler Sheehan, 2008	576
	Brian McClure, 1984	561
465	Rich Dackin, 1989	532
		425
Yards Gained		422
	Josh Harris, 2003	
	Omar Jacobs, 2004	Kickoff Return Average (
	Tyler Sheehan, 2007	26.9
	Josh Harris, 2002	26.8
	Brian McClure, 1983	25.9
	Tyler Sheehan, 2008	24.8
2,852	Brian McClure, 1984	24.5
		24.5
Punt Returns		24.4
35	Robert Redd, 2001	24.3
	Robert Redd, 2002	24.2
31	Terry Loville, 1997	24.0
26	Ronnie Redd, 1994	23.8
26	Chip Otten, 1982	23.7
26	Bill Pittman, 1971	
		Tackles (compiled since 19
Punt Return Yards		163
	Robert Redd, 2001	160
	Bob Zimpfer, 1967	160
	Bob Zimpfer, 1968	160
	Charles Sharon, 2005	157
	Bob Zimpfer, 1969	
227	Joe Souliere, 1965	Sacks
		19
Punt Return Average (7 or		9.5
	Bob Zimpfer, 1967	9.0
	Bill Bradshaw, 1954	9.0
	Courtney Davis, 1996	8.0
	Allen Smith, 1990	8.0
	Robert Redd, 2001	7.5
	Charles Sharon, 2005	7.0
	Ray Redd, 1987	7.0
	Ronnie Redd, 1993	7.0
	Steve Ayers, 1992	7.0
9.1	Corey Partridge, 2008	7.0
9.1	Jeff Groth, 1975	
9.1		CAREER
9.1 8.7	Jeff Groth, 1975	I .
9.1	Jeff Groth, 1975 Mark Szlachcic, 1992	CAREER Rushing Attempts 830
9.1	Jeff Groth, 1975 Mark Szlachcic, 1992 Max Minnich, 1948	Rushing Attempts
9.1	Jeff Groth, 1975 Mark Szlachcic, 1992 Max Minnich, 1948 Martin Bayless, 1983	Rushing Attempts 830 767
9.1	Jeff Groth, 1975Mark Szlachcic, 1992Max Minnich, 1948Martin Bayless, 1983Janssen Patton, 2003	Rushing Attempts 830767
9.1	Jeff Groth, 1975Mark Szlachcic, 1992Max Minnich, 1948Martin Bayless, 1983Janssen Patton, 2003Joe Bair, 1992	Rushing Attempts 830
9.1	Jeff Groth, 1975Mark Szlachcic, 1992Max Minnich, 1948Martin Bayless, 1983Janssen Patton, 2003Joe Bair, 1992Tony McCorvey, 1988	Rushing Attempts 830
9.1		Rushing Attempts 830
9.1	Jeff Groth, 1975Mark Szlachcic, 1992Max Minnich, 1948Martin Bayless, 1983Janssen Patton, 2003Joe Bair, 1992Tony McCorvey, 1988	Rushing Attempts 830
9.1		Rushing Attempts 830

NDIVIDUAL SEA	AJON NECONDS
off Returns	39
Roger Williams, 2007	33Bernard White, 1984-85
Leon Weathersby, 1997	33PJ. Pope, 2002-05
Darryl Story, 1986	25Paul Miles, 1971-73
Reggie Thornton, 1988	
Dave Cassel, 1978	Average Per Rushing Attempt
Reggie Thornton, 1987	5.7Fred Durig, 1950-52
Kenny Lewis, 2008	5.5
00 D	5.2P.J. Pope, 2002-05
off Return Yards	5.2 B.J. Lane, 2002-05
Roger Williams, 2007	5.2
Leon Weathersby, 1997 Darryl Story, 1986	5.1
Reggie Thornton, 1988	5.1
Kenny Lewis, 2008	5.0Vic DiOrio, 1955-57
Bill Pittman, 1970	Passing Attempts
Reggie Thornton 1987	1,427Brian McClure, 1982-85
Steve Kuehl, 1976	1,073Rich Dackin, 1986-89
,	1,028
off Return Average (7 or more returns)	950 Erik White, 1989-92
	919Tyler Sheehan, 2006-PR
Zeb Jackson, 1993	851 Mark Miller, 1974-77
Kelly Lycan, 1981	
Steve Kuehl, 1976	Pass Completions
Joe Souliere, 1966	900Brian McClure, 1982-85
Roger Williams, 2007	627
Kenny Lewis, 2008	593Tyler Sheehan, 2006-PR
Vic DeOrio, 1956	591Rich Dackin, 1986-89
Bill Bradshaw, 1953	523Omar Jacobs, 2003-05
Artie Mangham, 1990	515 Erik White, 1989-92
Dan Shetler, 1977	455Mark Miller, 1974-77
Ronnie Redd, 1994	
7.1.	Yards Passing
les (compiled since 1970)	10,280Brian McClure, 1982-85
Richard Duetemeyer, 1971	7,503
Mike Callesen, 1977	6,938
John Villapiano, 1972	6,862
John Villapiano, 1971	6,072 Erik White, 1989-92
Troy Dawson, 1984	6,066Tyler Sheehan, 2006-PR
	Descripted Intercrited
Kevin O'Brien, 1992	Passes Had Intercepted 58Brian McClure, 1982-85
Diyral Briggs, 2008	44
Devon Parks, 2006	41
Mitch Crossley, 2003	38
Paul Harris, 1991	34Ryan Henry, 1992-95
Joe Foley, 1986	, ,,,,,,,,,,,,,,,,,,,,,,,,,,,,,,,,,,,,,
Brandon Hicks, 2000	Touchdown Passes
Diyral Briggs, 2006	71Omar Jacobs, 2003-05
Mitch Crossley, 2002	63Brian McClure, 1982-85
Brandon Hicks, 2001	55
Kevin O'Neil, 1996	46Ryan Henry, 1992-95
	43Tyler Sheehan, 2006-PR
ADDED LEADED	39 Erik White, 1989-92
AREER LEADERS	
ing Attempts	Passing Percentage
	.645Tyler Sheehan, 2006-PR
Paul Miles, 1971-73	.645
LeRoy Smith, 1989-92	.631
Josh Harris, 2000-03	.610
P.J. Pope, 2002-05	.556
Bryant Jones, 1980-82	.551Rich Dackin, 1986-89
Zeb Jackson, 1990-93	Vanda Dan Camadatian
	Yards Per Completion
Yards Rushing	19.0
	15.0 James Bryan, 1933-35 15.1 Jim Potts, 1959-61
Paul Miles, 1971-73	14.9
P.J. Pope, 2002-05	14.9 Rest Lamport, 1971-73 14.8 Rest Simonds, 1949-51
Fred Durig, 1950-52	14.7
	Tremen, 1755-57
· 25 1.1	
ing Touchdowns	
Josh Harris, 2000-03	



RECORD BOOK • INDIVIDUAL CAREER RECORDS

	Charles Sharon, 2002-05
	Cole Magner, 2001-0-
211	Robert Redd, 1998-02
	Corey Partridge, 2005-0
102	Mark Szlachcic, 1989-9
	Stan Hunter, 1982-8.
158	Reggie Thornton, 1986-8
156	Steve Sanders, 2002-0
	Kurt Gerling, 1998-0
	Freddie Barnes, 2005-PI
	Ronald Heard, 1986-8
138	Mark Dowdell, 1981-8-
Receiving Yards	
	Charles Sharon, 2002-0
	Robert Redd, 1998-0.
2,507	Mark Szlachcic, 1989-9
2,491	Ronald Heard, 1986-8
	Cole Magner, 2001-0
	Steve Sanders, 2002-0
	Jeff Groth, 1975-7
	Reggie Thornton, 1986-8
2,196	Ronnie Redd, 1991-9
2,191	Kurt Gerling, 1998-0
T D	
Touchdown Reco	
	Charles Sharon, 2002-0
	Ronnie Redd, 1991-9
26	Robert Redd, 1998-0
	Steve Sanders, 2002-0
18	
Average Per Rec	eption Jack Hecker, 1953-5
	Bob Schnelker, 1947-4
	Ronald Heard, 1986-8
17.0	Ronnie Redd, 1991-9
16.7	Jeff Groth, 1975-7
	Jermiah Kelley, 2007-0
	Shawn Potts, 1979-8.
	Rameir Martin, 1991-9
15.3	Damron Hamilton, 1996-9
15.2	Stan Hunter, 1982-8
All-Purpose Yard	ls
1 = 10	Charles Sharon, 2002-0
4,519	
	P.I. Pone. 2002-0
4,300	P.J. Pope, 2002-0
4,300 4,260	Dave Preston, 1973-7
4,300 4,260 3,807	Dave Preston, 1973-7Courtney Davis, 1993-9
4,300	Dave Preston, 1973-7Courtney Davis, 1993-9Robert Redd, 1998-0
4,300	Dave Preston, 1973-7Courtney Davis, 1993-9Robert Redd, 1998-0
4,300	
4,300	
4,300	
4,300	
4,300	
4,300	Dave Preston, 1973-7 Courtney Davis, 1993-9 Robert Redd, 1998-0 Joe Alls, 1999-0 Reggie Thornton, 1986-8 Bob Zimpfer, 1967-6 Paul Miles, 1971-7 LeRoy Smith, 1989-9
4,300	Dave Preston, 1973-7 Courtney Davis, 1993-9 Robert Redd, 1998-0 Joe Alls, 1999-0 Reggie Thornton, 1986-8 Bob Zimpfer, 1967-6 Paul Miles, 1971-7 LeRoy Smith, 1989-9 Cole Magner, 2001-0
4,300	Dave Preston, 1973-7 Courtney Davis, 1993-9 Robert Redd, 1998-0 Joe Alls, 1999-0 Reggie Thornton, 1986-8 Bob Zimpfer, 1967-6 Paul Miles, 1971-7 LeRoy Smith, 1989-9 Cole Magner, 2001-0 Ronnie Redd, 1991-9
4,300	Dave Preston, 1973-7 Courtney Davis, 1993-9 Robert Redd, 1998-0 Joe Alls, 1999-0 Reggie Thornton, 1986-8 Bob Zimpfer, 1967-6 Paul Miles, 1971-7 LeRoy Smith, 1989-9 Cole Magner, 2001-0 Ronnie Redd, 1991-9
4,300	Dave Preston, 1973-7 Courtney Davis, 1993-9 Robert Redd, 1998-0 Joe Alls, 1999-0 Reggie Thornton, 1986-8 Bob Zimpfer, 1967-6 Paul Miles, 1971-7 LeRoy Smith, 1989-9 Cole Magner, 2001-0 Ronnie Redd, 1991-9 Ored Josh Harris, 2000-0
4,300	Dave Preston, 1973-7 Courtney Davis, 1993-9 Robert Redd, 1998-0 Reggie Thornton, 1986-8 Bob Zimpfer, 1967-6 Paul Miles, 1971-7 LeRoy Smith, 1989-9 Cole Magner, 2001-0 Ronnie Redd, 1991-9 Ored Josh Harris, 2000-0 Dave Preston, 1973-7
4,300	Dave Preston, 1973-7 Courtney Davis, 1993-9 Robert Redd, 1998-0 Joe Alls, 1999-0 Reggie Thornton, 1986-8 Bob Zimpfer, 1967-6 Paul Miles, 1971-7 LeRoy Smith, 1989-9 Cole Magner, 2001-0 Ronnie Redd, 1991-9 Ored Josh Harris, 2000-0 Dave Preston, 1973-7 P.J. Pope, 2002-0
4,300	Dave Preston, 1973-7 Courtney Davis, 1993-9 Robert Redd, 1998-0 Joe Alls, 1999-0 Reggie Thornton, 1986-8 Bob Zimpfer, 1967-6 Paul Miles, 1971-7 LeRoy Smith, 1989-9 Cole Magner, 2001-0 Ronnie Redd, 1991-9 Ored Josh Harris, 2000-0 Dave Preston, 1973-7 P.J. Pope, 2002-0
4,300	Dave Preston, 1973-7 Courtney Davis, 1993-9 Robert Redd, 1998-0 Joe Alls, 1999-0 Reggie Thornton, 1986-8 Bob Zimpfer, 1967-6 Paul Miles, 1971-7 LeRoy Smith, 1989-9 Cole Magner, 2001-0 Ronnie Redd, 1991-9 ored Josh Harris, 2000-0 Dave Preston, 1973-7 P.J. Pope, 2002-0 Charles Sharon, 2002-0
4,300	Dave Preston, 1973-7 Courtney Davis, 1993-9 Robert Redd, 1998-0 Joe Alls, 1999-0 Reggie Thornton, 1986-8 Bob Zimpfer, 1967-6 Paul Miles, 1971-7 LeRoy Smith, 1989-9 Cole Magner, 2001-0 Ronnie Redd, 1991-9 Dave Preston, 1973-7 P.J. Pope, 2002-0 Charles Sharon, 2002-0 Bernard White, 1984-8
4,300	Dave Preston, 1973-7 Courtney Davis, 1993-9 Robert Redd, 1998-0 Joe Alls, 1999-0 Reggie Thornton, 1986-8 Bob Zimpfer, 1967-6 Paul Miles, 1971-7 LeRoy Smith, 1989-9 Cole Magner, 2001-0 Ronnie Redd, 1991-9 Ored Josh Harris, 2000-0 Dave Preston, 1973-7 P.J. Pope, 2002-0 Charles Sharon, 2002-0 Bernard White, 1984-8 Ronnie Redd, 1991-9
4,300	Dave Preston, 1973-7 Courtney Davis, 1993-9 Robert Redd, 1998-0 Joe Alls, 1999-0 Reggie Thornton, 1986-8 Bob Zimpfer, 1967-6 Paul Miles, 1971-7 LeRoy Smith, 1989-9 Cole Magner, 2001-0 Ronnie Redd, 1991-9 Ored Josh Harris, 2000-0 Dave Preston, 1973-7 P.J. Pope, 2002-0 Charles Sharon, 2002-0 Bernard White, 1984-8 Ronnie Redd, 1991-9 LeRoy Smith, 1989-9
4,300	Dave Preston, 1973-7 Courtney Davis, 1993-9 Robert Redd, 1998-0 Joe Alls, 1999-0 Reggie Thornton, 1986-8 Bob Zimpfer, 1967-6 Paul Miles, 1971-7 LeRoy Smith, 1989-9 Cole Magner, 2001-0 Ronnie Redd, 1991-9 Ored Josh Harris, 2000-0 Dave Preston, 1973-7 P.J. Pope, 2002-0 Charles Sharon, 2002-0 Bernard White, 1984-8 Ronnie Redd, 1991-9 LeRoy Smith, 1989-9
4,300	Dave Preston, 1973-7 Courtney Davis, 1993-9 Robert Redd, 1998-0 Joe Alls, 1999-0 Reggie Thornton, 1986-8 Bob Zimpfer, 1967-6 Paul Miles, 1971-7 LeRoy Smith, 1989-9 Cole Magner, 2001-0 Ronnie Redd, 1991-9 Dave Preston, 1973-7 PJ. Pope, 2002-0 Charles Sharon, 2002-0 Bernard White, 1984-8 Ronnie Redd, 1991-9 LeRoy Smith, 1989-9 Robert Redd, 1998-0
4,300	Dave Preston, 1973-7 Courtney Davis, 1993-9 Robert Redd, 1998-0 Joe Alls, 1999-0 Reggie Thornton, 1986-8 Bob Zimpfer, 1967-6 Paul Miles, 1971-7 LeRoy Smith, 1989-9 Cole Magner, 2001-0 Ronnie Redd, 1991-9 Dave Preston, 1973-7 P.J. Pope, 2002-0 Charles Sharon, 2002-0 Bernard White, 1984-8 Ronnie Redd, 1991-9 LeRoy Smith, 1989-9 LeRoy Smith, 1989-9 Robert Redd, 1998-0 Shaun Suisham, 2001-0
4,300	P.J. Pope, 2002-0. Dave Preston, 1973-7. Courtney Davis, 1993-9. Robert Redd, 1998-0. Joe Alls, 1999-0. Reggie Thornton, 1986-8. Bob Zimpfer, 1967-6. Paul Miles, 1971-7. LeRoy Smith, 1989-9. Cole Magner, 2001-0. Ronnie Redd, 1991-9. Dave Preston, 1973-7. P.J. Pope, 2002-0. Charles Sharon, 2002-0. Bernard White, 1984-8. Ronnie Redd, 1991-9. LeRoy Smith, 1989-9. LeRoy Smith, 1989-9. LeRoy Smith, 1989-9. Shaun Suisham, 2001-0. Josh Harris, 2000-0. Shaun Suisham, 2001-0. Josh Harris, 2000-0. Brian Leaver, 1991-9.

INDIVIDUAL	
246Dave Preston,	1973-76
246	
231	
216Jason Strasser,	
212	
204Bernard White,	1984-85
Extra Point Attempts	2001.04
233 Shaun Suisham, 118 Brian Leaver,	
113 Don Taylor,	
105	
104Jason Strasser,	
Extra Points Made	
226Shaun Suisham,	2001-04
115Brian Leaver,	
101 John Spengler,	
100	1972-75
99Jason Strasser,	
93Gehad Youssef,	1981-84
Field Goals Made	
45Shaun Suisham,	2001-04
44Brian Leaver,	
44Gehad Youssef,	
43Jason Zeller,	
39	
33	19/2-75
Punt Attempts	
219Jim Phelps,	1981-83
212 Pat Fleming,	
191Andy Pollock,	
189	
167	1975-77
Punting Yards	1001.02
8,955	
8,066Andy Pollock,	
7,885	
7,731Greg A. Johnson,	
6,386Andy Tracy,	1992-95
Punting Average	
43.1 Cris Shale,	1988-90
42.3Andy Pollock,	
42.2 Bill Bradshaw,	1952-54
40.9Greg A. Johnson,	
40.9	
40.4	
40.1rat rienning,	1999-02
Total Plays	
1,630Brian McClure,	
1,624Josh Harris,	
1,246	
1,186	
1,093 Erik White,	
965 Bob Niemet,	
964Omar Jacobs,	
Vonda Cainad	
Yards Gained 9,976	2000-03
9,774Brian McClure,	
7,389Omar Jacobs,	
6,527Rich Dackin,	1986-89
6,493	
6,329 Mark Miller,	
6,226 Erik White, 5,482 Ryan Henry,	
-, Juli 1 telli y,	

KEEK KECUKD	3
Punt Returns	
105Robert Redd,	
82	
72	
60	1970-72
45	1991-94
39Corey Partridge,	
37Bill Bradshaw,	1952-54
Punt Return Yards	10/7/
958	
823 Robert Redd,	
449Bill Pittman,	
431	2005-08
415Joe Souliere,	1964-60
Pass Interceptions	1000.03
27	
18Janssen Patton, 14Dave Bielinski,	
13Jac Tomasello,	
Pass Interception Yards	
264 Martin Bayless,	1980-83
242 Melvin Marshall,	
242P.J. Maho	
207	
198 Julius Livas, 198 Joe Souliere,	
	1904-00
Kickoff Returns 65Reggie Thornton,	1986-89
55	
55 Joe Alls,	1999-00
51Darryl Story,	
49Terry Wilson, 49Steve Kuehl,	
Kickoff Return Yards 1,222Reggie Thornton,	1086-80
1,214Roger Williams, 2	2006-PF
1,147	1999-02
1,080Darryl Story,	
1,078Steve Kuehl,	
1,051Terry Wilson,	1988-92
Tackles (compiled since 1970) 478Vince Palko,	1001.0
462 Kevin O'Neill,	
455Troy Dawson,	
439John Villapiano,	
399Kyle Kramer,	
382 Erik Johnson,	
379Terry Wilson,	1988-91
Sacks	1000 00
31.0 Kevin O'Brien,	
26.0	
20.0 Brandon Hicks, 19	
18.0	
15.0	
13.0Kevin O'Neil,	1994-97
13.0 Willie Gibson,	
11.5	
10.0Mike Thaler,	2002-05
*MAC Record	



RECORD BOOK • TEAM RECORDS

DITE	HING	Fewest P	lays	Recovere	ed	
	DITITIO	Game	35vs. Missouri, 1998	Game	6	vs. Ohio, 1977
Attempts	70 vs. N. Illinois 1067	Season	474in 1953	Season	27	in 1952
Game Season	79vs. N. Illinois, 1967 655in 1975					
3Ca8011	055	Fewest Y		Fewest I		
Yards Los	st .	Game	56vs. Missouri, 1998	Season	1+	in 1996
Game	95vs. Ohio, 1996		and Kansas State, 1997			
Season	468in 1983			DEN	NALTII	FC
		SCC	RING		-	23
Fewest Ya	ards Lost	1		Most Per		
Game	0vs. Miami, 1959	Touchdo		Game		vs. Kent, 1997
Season	100in 1964	Game	22vs. Findlay, 1921	Season	75	in 2008
		6	11vs. Defiance, 1956	37 1		
Net Yards	S	Season	69in 2004	Yards	120	vs. East Carolina, 1971
Game	496vs. Marshall, 1968	Most Poi	mto	Game Season		vs. East Caronna, 1971
Season	2875 in 1956	Game	151vs. Findlay, 1921	Season	/ 31	
		Game	73vs. Defiance, 1956			
Fewest N	et Yards	Season	532in 2004	DIII	NTING	1 -
Game	-9vs. Kansas State, 1997	Season	332111 2004			ı
Season	662in 1953	Points in	a Half	Total Pu		Ol-:- 1047
		Game	49vs. Western Michigan, 2004	Game		vs. Ohio, 1947
Touchdov		Jame	vs. western michigan, 2004	Season	01	in 1981
Game	10vs. Defiance, 1956	Points in	a Quarter	Yards Pu	entina	
Season	39in 1956	Game	31vs. Ball State, 1994 (2nd)	Game	0	vs. Central Michigan, 1990
		Carrie	5. Dan Otace, 177 (211d)	Season		vs. Central Michigan, 1990
DAC	CINIC	Point Aft	er Touchdown Attempts	Season	3224	111 1961
PAS	SING	Game	22vs. Findlay, 1921	Punting	Average	
Attempts		Season	69in 2004	Game	_	vs. Southern Mississippi, 1975
Game	60vs. Toledo, 2004	Censon	V)	Season		in 1990
Season	522in 2007	Point Aft	er Touchdown Made	Season	70.1	III 1770
		Game	19vs. Findlay, 1921			
Completi		Season	69in 2004	PI	NT RE	TURNS
Game	38vs. Northwestern, 2003			Total Re		
Season	345in 2003	Field Go	als Made	1		C . 136 1: 1050
		Game	5vs. Kent, 1994	Game		vs. Central Michigan, 1950
Yards	450	Season	21in 1994	Season	3/	in 1964
Game	479vs. Ohio, 1985			Yards		
Season	4206in 2003	Most Poi	nts, Two Teams	Game	150	vs. Quantico Marines, 1967
m		Game	151vs. Findlay, 1921	Season		vs. Quantico Marines, 1907
Touchdov			98vs. Wisconsin, 2005	Season	434	11 1907
Game	6vs. Grand Valley, 1978		95vs. Ball State, 1994			
Season	41in 2004			KIC	KOFF F	RETURNS
TT1 T4-	4	LID		Total Re		
Had Inte	6vs. Louisiana Tech, 1995,	FIK	ST DOWNS	Game		vs. TCU, 1988
Game		Total Fir	at Downs	Season		vs. 1CU, 1988
Season	vs. Hawaii, 1977 20in 1995, 1988 and 1970	Game	37vs. Ohio, 2002	Season	33	111 1908
3eason	20iii 1993, 1988 and 1970	Season	375in 2003	Yards		
Forwart C	ompletions			Game	105	vs. TCU, 1988
Game	0vs. Baldwin-Wallace, 1954	Rushing		Season		vs. 1CO, 1988
Season	26in 1950	Game	23vs. Kent, 1998,	Season	1043	III 2003
Season	20		vs. Akron, 1998, vs. Kent, 1971			
Fewest Ya	arde	Season	165in 2003	INT	ERCE	PTIONS
Game	0vs. Kent, 1955,			1		1 110140
Janne	vs. Baldwin-Wallace, 1954,	Passing		Game	erceptions	vs. Xavier, 1946
	vs. Ohio, 1947	Game	19vs. Ohio, 1985	1		vs. Xavier, 1946
Season	334in 1950	Season	197in 2003	Season	44	11 1903 and 1948
Ca5011	55ni 1750			Return Y	/ards	
Best Perc	entage	Penalty				T-1-1- 4040
Game	.929vs. Baldwin-Wallace (13-14), 1955	Game	6vs. Fresno State, 1991,	Game		vs. Toledo, 1948
Season	.667in 2008		vs. Akron, 1999	Season	720	n 1948
Jea3011		Season	28in 1995			
Worst Per	rcentage			TO	LAI DE	EFENSE
Game	.115vs. Ball State (3-26), 1995	TOTAL	ADI EC			
Season	.288in 1950	run	MBLES	Fewest I		we Niembers I 4045
	1750	Total Fu	nbles	Game		vs. Northern Iowa, 1947
		Game	8vs. Marshall, 1969 and	Season	40 /	in 1963
TOT	TAL OFFENSE		Defiance, 1956	Ferront V	ards Total Offe	nce Allowed
Plays		Season	39in 1977	Game		
Game	100vs. Kent State, 2001			Season		vs. Defiance, 1956 in 1983
Season	1111	Lost		Season	1131	n 1983
ocas011	1111ni 2003	Game	5vs. Marshall, 1969 and	Ferront T	First Downs Allo	bwwd
Yards				1		
Game	*706vs. Grand Valley, 1978	Season	24in 1978	Game		vs. Defiance, 1956
	6956			Season	00	1n 1955
Season						

Season



RECORD BOOK • TEAM RECORDS

RUSHING DEFENSE

Fewest A	tempts	
Game	19vs. Northern Illinois	s, 1998
Season	316i	n 1962
Fewest N	et Yards Allowed	
Game	-64vs. Miam	i, 2005
Season	788iı	n 1962
Fewest R	ushing First Downs Allowed	
Game	1vs. Defiance	e, 1956
Season	55ii	n 1956

PASSING DEFENSE

	npietions Allowed
Game	0vs. Kent, 1988,
	vs. Texas-Arlington, 1975,
	vs. Dayton, 1965,
	vs. Baldwin-Wallace, 1954
Season	45in 1955
Fewest Pas	sing Yards Allowed
Game	0vs. Kent, 1988,
	vs. Texas-Arlington, 1975,
	vs. Dayton, 1965,
	vs. Baldwin-Wallace, 1954
Season	553in 1955
Fewest Pas	sing First Downs Allowed
Game	0vs. Ohio, 1999,
	vs. Akron, 1993,
	vs. Kent, 1988,
	vs. Texas-Arlington, 1975,
	vs. Dayton, 1965,
	vs. Ohio, 1963,
	vs. Defiance, 1956,
	vs. Baldwin-Wallace, 1954
	25in 1955


*MAC Record, +NCAA Record

Miscellaneous Individual Records

- * Most Consecutive Games With Reception: 45, Ronnie Redd (1991-94); 37, Mark Szlachcic (1989-92) and Stan Hunter (1982-85)
- * Most Consecutive Games Catching a TD Pass: 5, Charles Sharon (2003), Ronnie Redd (1993 and 1991) and Mark Szlachcic (1991)
- * Most Consecutive Games With An Interception: 6, Martin Bayless (last 4 games of 1981, first two games of 1982); 4, Tony Everhart (1994), Tony McCorvey (1988) and Dick Wagoner (1966)
- * Most Consecutive Games Rushing For 100 yards: 5, Fred Durig, 1951
- * Most Touchdowns (Season/Passing & Running): 45, Omar Jacobs, 2004
- * Touchdown/Interception Ratio: Omar Jacobs, 41/4, 2004 (NCAA Record)

Miscellaneous Team Records

- * Longest Winning Streak: 18 games, Nov. 8, 1958 to Nov. 5, 1960; one season: 11, 1985
- * Longest Losing Streak: 8, 1997-98 (last five of 1997 first three of 1998); one season: 6, 1935
- * Most Takeaways (season): 41, 1948
- * Fewest Touchdowns Allowed (season (since 1947)): 8, 1955 and 1957
- * Most Times Scored 30 Or More Points (season): 10, 2004
- * Most Consecutive Games Scoring 30 Or More Points (season): 9, 2004
- * Most Times Scored 50 Or More Points (season): 5, 2004



Brian McClure



RECORD BOOK • THE LAST TIME/LONGEST PLAYS

	Player Returned a Kickoff for a Touchdown ger Williams (78 yards) vs. Tulsa, Jan. 6, 2008		LO Yards	NGEST TOUCHDOWN PA	
	oposing Player Returned a Kickoff for a Touchdown avis Shelton (96 yards), Temple, October 28, 2006		96 94	Mark Miller to Dave Dudley vs. San Diego State Eric Smith to Ronald Heard vs. Ohio	1976 1988
	Player Returned a Punt for a Touchdown rey Partridge vs. Temple (79 yards), October 1, 2005		91 90 83	Josh Harris to Charles Sharon vs. Kent State	1983
	oposing Player Returned a Punt for a Touchdown: urice Hines (Marshall), Nov. 4, 2000 (60 yards)		80 78 78	Bob Colburn to Ron Blackledge vs. So. Illinois	1978
	Player Returned an Interception for a Touchdown Mahone vs. Akron (51 yds), Nov. 2, 2007			NGEST NON-SCORING PA	
	pposing Player Returned an Interception for a TD is Luchsinger (Ohio), 58 yards Oct. 27, 2007		Yards 78 77	Name/Opponent	1998
	Player Returned a Fumble for a Touchdown dy Basler (Wyoming), 0 yards, Sept. 27, 2008		74 69 66 61	Vern Wireman to Bob Zimpfer vs. Utah State Mark Miller to John Park vs. Tenn-Chattanooga Vern Wireman to Fred Matthews vs. Marshall Reid Lamport to Roger Wallace vs. Dayton	1977 1968
	pposing Player Returned a Fumble for a TD try Ham (KSU), 36 yards, Sept. 23, 2006			NGEST KICKOFF RETURN	
	Player Returned a Blocked Punt for a Touchdown arcus Allen vs. Central Michigan, Oct. 12, 2002		Yards 94*	Name/Opponent Leon Weathersby vs. Western Michigan	Year 1997
	pposing Player Returned a Blocked Punt for a TD ed Patterson (Buffalo), Sept. 9, 2006		93* 93* 90*	B.J. Lane vs. Ball State. Roger Reynolds vs. Kent	1961
	Player Rushed for 200 or more yards llie Geter vs. Kent State, October 20, 2007 (12/203)		90*	NGEST PUNT RETURN	1939
	pponent Rushed for 200 or more yards ian Calhoun (Wisconsin), Sept. 3, 2005 (43/258)		Yards 100*	Name/Opponent	1996
	Player Had Three Interceptions in a Game assen Patton vs. Northern Illinois, Oct. 25, 2003		91* 86* 79*	Richard Lowry vs. Grosse Ile	1968
	oposing Player Had Three Interceptions in a Game: nie Silva (Boston College) Oct. 6, 2007		79 73 73 66	Corey Partridge vs. Temple	1948
P.J.	3G Players Rushed for 100 or more yards in a Game: Pope (205) . Lane (123) vs. Western Michigan, Nov. 6, 2004			NGEST PASS INTERCEPT	
Three	BG Players Rushed for 100 or more yards in a Game: ave Windatt (139)		Yds. 90* 88	Name/Opponent	Year 1948
	ke Wright (131) we Cassell (125) vs. Toledo, Oct. 7, 1978		80* 74* 64	Melvin Marshall vs. Brigham Young Janssen Patton vs. Kent State Martin Bayless vs. Kent State	1983
Co Ste	BG Players had 100 or more receiving yards in a Game orey Partridge (160) eve Sanders (127)			ed for touchdown	
	arles Sharon (116) vs. Wisconsin, Sept. 3, 2005		Yds.	NGEST PUNT Name/Opponent	
	onte Cooley vs. SE Missouri, Sept. 11, 2004		95 81 79	Macs Leitman vs. Bluffton	1990 2008
LC Yards	ONGEST TOUCHDOWN RUI		79 78 77	Jim Phelps vs. Toledo Greg A. Johnson vs. Oklahoma State Greg Kampe vs. Southern Mississippi	1984
93 88 89	Mike McGee vs. Central Michigan P.J. Pope vs. Western Michigan Mike McGee vs. Ball State	2004 1987			
85 81 80	Tony Trent vs. Toledo	1958	LO Yds.	NGEST FIELD GOAL Name/Opponent Derek Schorejs vs. Toledo	
LC	NGEST NON-SCORING RU	N	56 52 52	Gehad Youssef vs. Western Michigan Shaun Suisham vs. Ohio Derek Schorejs vs. Akron.	1983
Yards 78 65		Year 2003	51	Brian Leaver vs. Miami	

2000

1975 1975

Jeff Davis vs. Richmond .. Josh Harris vs. Miami..

Dan Saleet vs. Brigham Young. Dan Saleet vs. Brigham Young.

-149www.bgsufalcons.com



PAS	SING						
Year	NameCom	p. Att.	Pct.	Yds.	Int.	TD	Pass Eff.
2008	Tyler Sheehan	•	66.8	2610	9	20	133.56
2007	Tyler Sheehan		63.7	3264	11	23	132.58
2006	Anthony Turner		57.1	1596	5	11	120.8
2005	Omar Jacobs19	5 321	60.7	2591	7	26	150.92
2004	Omar Jacobs30	9 462	66.9	4002	4	41	167.20
2003	Josh Harris	25 494	65.8	3813	27	12	143.80
2002	Josh Harris19	98 353	56.1	2425	11	19	125.33
2001	Josh Harris	31 133	60.9	1022	3	9	143.27
	Andy Sahm12	22 198	61.6	1326	10	11	126.10
2000	Andy Sahm12	23 244	50.4	1490	9	8	105.15
1999	Ricky Schneider		52.5	1121	9	11	114.62
	Andy Sahm		50.7	1088	3	7	122.03
1998	Bob Niemet		47.2	949	7	9	113.48
400=	Ricky Schneider		53.4	649	4	4	111.37
1997	Bob Niemet		52.0	1723	8	8	112.55
1007	Ricky Schneider		48.1	605	3	1	94.35
1996	Bob Niemet		43.5	1129	9	6	94.05
1995	Ryan Henry		50.8 45.9	938 733	12 8	6	92.99 89.46
1994	Bob Niemet		59.4	2368	11	25	147.92
1994	Ryan Henry		49.2	2242	9	14	115.88
1993	Erik White		56.7	2380	17	17	121.22
1991	Erik White 32		57.3	2204	10	17	125.76
1990	Erik White		48.5	1386	12	5	90.04
1989	Rich Dackin 21		54.6	2679	11	18	121.18
1988	Eric Smith10		56.5	1306	8	6	118.21
	Rich Dackin		47.1	775	9	0	77.49
1987	Rich Dackin18	330	57.3	2211	16	13	116.86
1986	Rich Dackin11	14 194	58.8	1197	8	5	110.85
	Eric Smith	08 56	51.9	537	8	1	81.87
1985	Brian McClure	26 371	60.9	2674	16	18	128.85
1984	Brian McClure	53 414	63.5	2951	13	21	133.86
1983	Brian McClure		63.9	3264	16	16	127.25
1982	Brian McClure		64.2	1391	13	8	130.82
	Dayne Palsgrove		51.2	554	3	4	113.64
1981	Dayne Palsgrove		51.6	732	7	3	89.14
4000	Greg Taylor		54.5	304	5	1	83.08
1980	Greg Taylor		55.8	562	3	3	122.22
1070	Dave Endres		47.0	430	6	4	103.51
1979 1978	Mike Wright 10		49.5 51.7	1148 1852	13 12	8 14	95.63 120.37
1978	Mike Wright		57.6	2103	12	12	125.00
1976	Mark Miller 12		51.4	1839	13	13	121.38
1975	Mark Miller		52.4	1252	6	4	109.28
1974	Mark Miller (50.0	725	7	4	94.85
1973	Reid Lamport		43.5	1084	12	7	99.48
1972	Joe Babics		40.3	338	4	2	87.70
	Reid Lamport		31.5	430	6	3	69.68
1971	Reid Lamport		46.1	1006	12	7	100.38
1970	Vern Wireman	50 174	34.5	622	15	3	52.96
1969	Vern Wireman14	17 281	52.4	1666	12	15	111.19
1968	P.J. Nyitray20014	14 78	54.2	898	4	5	112.46
	Vern Wireman		50.8	769	7	8	110.94
1967	P.J. Nyitray		44.5	846	8	6	90.15
1966	P.J. Nyitray		48.1	431	1	2	99.75
1965	Dwight Wallace		51.5	425	2	1	104.54
1964	Jerry Ward		50.0	726	-	-	_
1963	Jerry Ward		46.5	858	-	-	-
1962	Tony Ruggiero		48.3	393	_	-	-
1961	Jim Potts		51.6	712	7	_	120.12
1960	Jim Potts		62.0	662	4	_	161.56
1959	Bob Colburn		54.1	788	5	6	122.52
1958	Bob Colburn		52.9	685	2	4	129.83
1957	Don Nehlen		51.4	499	4	_	_
1956	Don Nehlen		53.1	362	6		102.04
1955	Jim Bryan		70.3	770	3	6	192.94
1954	Bill Bradshaw		39.6	414	/ A	_	_
1053	Jim Bryan		33.3	198	13	- 8	- 04.09
1953 1952	Bill Bradshaw		38.1 53.0	865 915	13	8 12	96.08 123.48
1952	Bill Lyons		37.9	506	6	12	123.48
1951	Rex Simonds 2		37.9 29.1	319	10	4	54.42
1950	Rex Simonds		36.7	599	6	10	54.42 126.98
1949	Max Minnich		50.0	405	1	9	212.42
1948	Ennis Walker		37.3	476	12	6	80.46



RI	J SHING					RF	ECEIVING				
Year	Name	Att	Yds	Avg	TD	Year	Name	Rec.	Yds	Avg	TD
2008	Anthony Turner		400	4.5	5	2008	Corey Partridge		562	9.7	7
2007	Anthony Turner		519	4.9	9	2007	Freddie Barnes	82	962	11.7	9
2006	Chris Bullock	160	769	4.8	4	2006	Corey Partridge	55	658	12.0	3
2005	B.J. Lane	139	677	4.9	10	2005	Charles Sharon	74	1028	13.9	6
2004	P.J. Pope	178	1098	6.2	15	2004	Cole Magner	77	746	9.7	6
2003	P.J. Pope	191	1005	5.3	10	2003	Cole Magner	99	1138	11.5	10
2002	Joe Alls	122	801	6.6	4	2002	Robert Redd	83	973	11.7	9
2001	Josh Harris	126	614	4.9	8	2001	Robert Redd		884	12.3	9
2000	John Gibson		514	3.3	3	2000	David Bautista		915	13.3	3
1999	Joe Alls		592	5.1	4	1999	Kurt Gerling		775	14.5	5
1998	Godfrey Lewis		753	4.6	2	1998	Kurt Gerling		656	19.3	6
1997	Robbie Hollis		492	3.3	3	1997	Damron Hamilton		777	14.9	3
1996	Courtney Davis		767	3.3	5	1996	Damron Hamilton		465	16.0	3
1995	Keylan Cates		910	3.9	7	1995	Eric Starks		433	13.5	3
1994	Keylan Cates		803	4.4	10	1994	Ronnie Redd		831	17.3	10
1993	Zeb Jackson		1016	4.0	6	1993	Rameir Martin		876	15.6	5
1992	Zeb Jackson		792	4.3	4	1992	Mark Szlachcic		834	13.5	7
1991 1990	LeRoy Smith		937 449	3.3	4	1991 1990	Mark Szlachcie		943 582	14.5	8 2
1990	George Johnson LeRoy Smith		564	4.1 3.5	3	1990	Mark Szlachcic Ronald Heard		916	12.7 18.0	7
1988	Mike McGee		538	3.5	6	1988	Reggie Thornton		589	14.4	3
1987	Shawn Daniels		423	3.5	3	1987	Reggie Thornton		698	14.9	4
1986	Jeff Davis		825	4.3	8	1986	Gerald Bayless		300	8.8	2
1985	Bernard White		949	4.3	18	1985	Stan Hunter		761	13.8	7
1984	Bernard White		1036	4.2	15	1984	Bernard White		400	7.1	0
1983	Darryl Story		724	4.4	6	1983	Mark Dowdell		679	9.7	5
1982	Chip Otten		673	4.3	8	1982	Shawn Potts		841	16.8	8
1981	Bryant Jones		1051	4.2	7	1981	Shawn Potts		391	12.6	2
1980	Bryant Jones		806	4.6	4	1980	Dan Shetler	20	310	15.5	2
1979	Kevin Folkes	163	696	4.3	3	1979	Dan Shetler	37	502	13.6	3
1978	Dave Windatt	118	608	5.2	2	1978	Jeff Groth	56	874	15.6	8
1977	Dan Saleet	137	572	4.2	0	1977	Jeff Groth	39	693	17.8	6
1976	Dave Preston	248	989	4.0	8	1976	Jeff Groth	33	598	18.1	4
1975	Dan Saleet		1114	5.7	6	1975	Dave Dudley	25	338	13.5	1
1974	Dave Preston		1414	4.4	19	1974	John Boles		291	11.6	2
1973	Paul Miles		1030	4.1	11	1973	Roger Wallace		587	15.9	3
1972	Paul Miles		1024	4.2	7	1972	Roger Wallace		242	15.1	2
1971	Paul Miles		1185	4.3	7	1971	Rick Newman		443	17.7	2
1970	Julius Livas		279	2.6	5	1970	Bill Pittman		235	11.2	0
1969	Issac Wright		344	3.5	_	1969	Bob Zimpfer		785	16.3	7
1968	Fred Mathews		733	3.6	_	1968	Eddie Jones		716	14.6	2
1967	Bob Zimpfer		538	4.2	_	1967	Eddie Jones		374	12.5	5
1966	Dave Cranmer Stew Williams		374 616	4.6 4.3	_	1966	Eddie Jones		525 180	13.1	1 1
1965 1964	Stew Williams		609	4.3 5.6	_	1965 1964	Dave Cranmer		174	11.3 12.4	1
1963	Jay Cunningham		539	4.2	_	1963	Tom Sims		177	14.8	_
1962	Don Lisbon		481	5.1	_	1903	Tom Reicosky		169	14.1	_
1961	Russ Hepner		637	4.6	_	1962	Jay Cunningham		259	19.9	_
1960	Don Lisbon		605	6.1	_	1961	Russ Hepner		187	13.4	_
1959	Chuck Comer		361	6.8	_	1960	Clarence Mason		191	13.6	_
1958	Bob Ramlow		779	5.6	_	1959	Bernie Casev		264	14.7	_
1957	Bob Ramlow		492	4.6	_	1958	Bernie Casey		310	19.4	_
1956	Vic DeOrio	149	816	5.5	_	1957	Ray Reese		185	15.4	_
1955	Carlos Jackson	86	505	5.9	2	1956	Ray Reese	12	183	15.3	_
1954	John Ladd	81	266	3.3	_	1955	Jack Hecker		556	19.2	_
1953	Bill Bradshaw	110	236	2.1	2	1954	Jack Hecker	12	274	22.8	_
1952	Fred Durig	181	858	4.7	9	1953	Jim Ladd	31	473	15.3	-
1951	Fred Durig	214	1444	6.7	9	1952	Jim Ladd	43	632	14.7	-
1950	Richard Pont	111	627	5.6	3	1951	Jim Ladd		236	14.8	-
1949	Jack Woodland	133	694	5.2	6	1950	Doug Mooney		36	4.5	_
1948	Jack Woodland		522	4.8	5	1949	Robert Schnelker		434	21.7	_
1947	Jack Woodland	102	536	5.3	1	1948	Robert Schnelker		243	17.4	-
						1947	Max Minnich	12	224	18.7	_



IN	TERCEPTIONS			
Year	Name No.	Yds.	Avg.	TDs
2008	Kenny Lewis4	22	5.5	0
2007	P.J. Mahone	220	31.4	1
2006	Kenny Lewis	13	1.0	0
2005	Jelani Jordan	66	11.0	0
2003	Keon Newson	107	17.8	2
		84		0
2003	Janssen Patton		12.0	
2002	Janssen Patton	52	17.3	1
2001	Janssen Patton4	4	1.0	0
2000	Janssen Patton4	89	22.3	1
1999	Karl Rose 2	34	17.0	0
1998	Junior Williams	0	0.0	0
1997	Shaun Rice 1	12	12.0	0
	Joe O'Neill 1	13	13.0	0
	Chioke Bradley 1	0	0.0	0
1996	Chioke Bradley 3	34	11.3	0
1995	Steve Ayers 3	28	9.3	1
	Orlando Rogers 3	14	4.7	0
1994	Tony Everhart 5	64	12.8	0
1993	George Johnson	55	18.3	1
1992	Joe Bair 7	51	7.3	0
1991	Dave Bielinski 4	58	14.5	0
1990	Dave Bielinski	63	10.5	0
1989	Mike Holmes 2	23	11.5	0
1707	Dave Bielinski2	0	0.0	0
1988		33	4.7	0
	Tony McCorvey 7			
1987	Erik Johnson	27	13.5	0
	Ray Southard	12	6.0	0
	John Hunter	8	4.0	0
	Jack Coppess	2	1.0	0
	Kyle Kramer	1	0.5	0
1986	Kyle Kramer 5	25	5.0	0
1985	Melvin Marshall 4	83	20.8	2
1984	Troy Dawson 5	9	1.8	0
1983	Martin Bayless10	64	6.4	0
1982	Martin Bayless 5	87	17.4	0
1981	Martin Bayless 7	53	7.6	1
1980	Martin Bayless 5	60	12.0	0
1979	John Fitzpatrick 2	23	11.5	0
1978	Bob Cummins 5	45	9.0	0
1977	Greg Kampe 4	47	11.8	_
1976	Bob Cummins 4	53	13.3	_
1975	Art Thompson 5	36	7.2	_
1974	Dave Turner 4	32	8.0	_
1973		<i>_</i>	-	_
1972	Gary Seeman 5	27	5.4	0
1972	Julias Livas	21	5.4	U
	3	=	107	_
1970	Art Curtis 3	56 52	18.7	_
1070	Laurie Kelly	52	17.3	-
1969	Honester Davidson	98	19.6	_
	Lawrence Kelly 5	25	5.0	_
1968	Rick Perrin 4	80	20.0	-
	Jerry Machovina 4	58	14.5	_
1967	Joe Pearce 6	99	16.5	-
1966	Dick Wagoner 6	66	11.0	-
1965	Arch Tunnell 5	_	_	_

PU	NTRETURNS	(based on number of returns)	
Year	Name No.	Yds. Avg.	TDs
2008	Corey Partridge	172 9.1	0
2007	Zach Charles	41 4.1	0
2006	Corey Partridge	120 8.6	0
2005	Charles Sharon	271 10.8	0
2004	Charles Sharon24	282 11.8	1
2003	Charles Sharon31	274 8.8	0
2002	Robert Redd	209 6.7	0
2001	Robert Redd	385 11.0	1
2000	Chad Long	139 6.0	0
1999	Robert Redd24	128 5.3	0
1998	Robert Redd	101 6.7	0
1997	Terry Loville31	211 6.8	0
1996	Courtney Davis	225 13.2	1
1995	Courtney Davis14	274 19.6	0
1994	Ronnie Redd	204 7.8	0
1993	Ronnie Redd	192 10.1	0
1992	Mark Szlachcic	139 8.7	0
1991	Mark Szlachcic	163 8.2	0
1990	Bobby Green11	54 4.9	0
1989	Allen Smith	51 5.1	0
1988	Mark Bongers 8	42 5.3	0
1987	Ray Redd21	218 10.4	0
1986	Ken Rankin13	84 6.5	0
1985	Ken Rankin12	64 5.3	0
1984	Ken Rankin21	114 5.4	0
1983	Chip Otten26	63 2.4	0
1982	Chip Otten26	63 2.4	0
1981	Chip Otten21	140 6.7	0
1980	Dan Shetler13	69 5.3	0
1979	Dan Shetler13	94 7.2	0
1978	Jeff Groth 6	28 4.7	0
1977	Jeff Groth 5	61 12.2	1
1976	Jeff Groth 5	106 21.2	1
1975	Steve Kuehl15	86 5.7	0
1974	Tom Moriarty23	159 6.9	1
1973	Bill Pittman21	137 6.5	0
1972	Art Thompson	15 7.5	0
1971	Bill Pittman	134 5.2	0
1970	Bill Pittman	178 9.9	0
1969	Bob Zimpfer25	247 9.9	0
1968	Bob Zimpfer24	332 13.8	1
1967	Bob Zimpfer23	379 16.5	_
1966	Joe Souliere	138 8.1	1
1965	Joe Souliere	277 16.3	1



KICKOFF RETURNS (based on number of returns)

171	CHOLL HE	OIL	(based	on number o	f returns)
Year	Name	No.	Yds.	Avg.	TDs
2008	Kenny Lewis	23	561	24.4	0
2007	Roger Williams	39	954	24.5	1
2006	Tyrone Pronty	10	177	17.7	0
2005	B.J. Lane	17	289	17.0	0
2004	B.J. Lane	20	462	23.1	1
2003	Cole Magner	18	357	19.8	0
2002	Martez Johnson	18	400	22.2	0
2001	Joe Alls	13	350	26.9	0
2000	Joe Alls	19	371	19.5	0
1999	Steve Holmes	21	396	18.9	0
1998	Steve Holmes	19	359	18.9	0
1997	Leon Weathersby	30	669	22.3	1
1996	Courtney Davis	15	286	19.1	0
1995	Courtney Davis	14	274	19.6	0
1994	Ronnie Redd	16	379	23.7	0
1993	Zeb Jackson	8	214	26.8	0
1992	Eric McGhee	14	269	19.2	0
1991	Terry Wilson	15	344	22.9	0
1990	Terry Wilson	11	252	22.9	0
1989	Terry Wilson	19	362	19.1	0
1988	Reggie Thornton	28	576	20.6	0
1987	Reggie Thornton	23	425	18.5	0
1986	Darryl Story	30	661	22.0	0
1985	Joe Boxley	19	385	20.3	0
1984	Joe Boxley	15	339	22.6	0
1983	Darryl Story		380	20.0	0
1982	Chip Otten	13	278	21.4	0
1981	Chip Otten	8	169	21.1	0
1980	Chip Otten	11	236	21.5	0
1979	Shawn Potts	19	325	17.1	0
1978	Dave Cassel	26	450	17.4	0
1977	Willie Matthews	20	353	17.7	0
1976	Steve Kuehl	17	422	24.8	0
	Jeff Groth	17	282	16.6	0
1975	Steve Kuehl	16	334	20.9	0
1974	Steve Kuehl	15	309	20.6	0
1973	Dave Preston	17	374	22.0	0
1972	Hal Thomas	5	155	31.0	0
1971	Tony Bell	13	345	26.5	0
1970	Bill Pittman	22	532	24.2	0
1969	Honester Davidson	15	353	23.5	0
1968	Honester Davidson		168	21.0	_
1967	Bob Zimpfer		384	21.3	_
1966	Joe Souliere		416	24.5	1
1965	Joe Souliere		136	19.4	_
	2				

TACKLES Year Name

Year	Name UT	AT	Total
2008	P.J. Mahone53	42	95
2007	Erique Dozier43	69	112
2006	Terrel White64	. 37	101
2005	Terrel White	44	100
2004	Jovon Burkes30	61	91
2003	Keon Newson78	46	124
2002	Chris Haneline	43	95
2001	Khary Campbell47	32	79
2000	Khary Campbell54	41	95
1999	Chad Long81	30	111
1998	Joe O'Neill60	35	95
1997	Kevin O'Neill73	60	133
1996	Kevin O'Neill48	72	120
1995	Kevin O'Neill62	72	134
1994	Vince Palko55	65	120
1993	Vince Palko65	76	141
1992	Artie Mangham76	78	154
1991	Mike Calcagno74	67	141
1990	Keith Pace64	42	106
1989	Larry Lambright85	47	132
1988	Kyle Kramer76	67	143
1987	Kyle Kramer75	64	139
1986	Paul Schweitzer90	60	150
1985	Troy Dawson57	96	153
1984	Troy Dawson24	133	157
1983	Mark Emans36	97	133
1982	Terry Gyetvai76	55	131
1981	Larry Stratton71	48	119
1980	Todd Gates62	34	96
1979	John Fitzpatrick61	49	110
1978	Mike Calleson81	59	140
1977	Mike Callesen71	89	160
1976	Jeff Smith45	97	142
1975	Dave Brown36	111	147
1974	Jim Reynolds31	85	116
1973	John Villapiano49	70	119
1972	John Villapiano	-	160
1971	Rich Duetemeyer83	80	163
1970	Bob Simmons48	93	141



SC	ORING						AI	LL-PURI	POS]	$\mathbf{E} \mathbf{Y}$	ARI	S		
Year	Name	TDs	FG	PAT	2-Pt.	Total	Year	Name	Rush	Rec.	PR	KOR	FIR	Total
2008	Sinisa Vrvilo	0	9	41	0	68	2008	Corey Partridge	1	562	172	10	0	745
2007	Sinisa Vrvilo		15	47	0	92	2007	Freddie Barnes	11	962	7	15	0	995
2006	Freddie Barnes	11	0	0	0	66	2006	Chris Bullock	769	119	0	11	0	899
2005	Steve Sanders	15	0	0	0	90	2005	Charles Sharon	26	1028	271	170	0	1495
2004	P.J. Pope	21	0	0	0	126	2004	P.J. Pope	1098	490	0	15	0	1,603
2003	Shaun Suisham	0	16	56	0	104	2003	Cole Magner	87	1138	10	357	0	1,592
2002	Josh Harris	22	0	0	2	134	2002	Robert Redd	8	973	209	0	0	1,190
2001	Robert Redd	10	0	0	0	60	2001	Robert Redd	2	884	385	12	0	1,279
2000	Mike Knapp		10	15	0	45	2000	David Bautista	21	915	0	84	0	1,020
1999	Jason Strasser	0	13	27	0	66	1999	Joe Alls	592	59	25	269	0	945
1998	Jason Strasser	0	11	31	0	64	1998	Godfrey Lewis		31	0	0	0	784
1997	Jason Strasser	0	8	23	0	47	1997	Leon Weathersby	193	45	0	669	0	907
1996	Courtney Davis	7	0	18	0	42	1996	Courtney Davis	767	147	225	286	0	1,425
1995	Derek Schorejs	0	12	24	0	60	1995	Keylan Cates	866	29	0	107	0	1,002
1994	Brian Leaver	0	21	42	0	105	1994	Ronnie Redd	108	831	204	379	0	1,522
1993	Brian Leaver	0	10	17	0	47	1993	Zeb Jackson		138	0	214	0	1,304
1992	Brian Leaver	0	8	33	0	57	1992	Mark Szlachcic		834	139	0	0	984
1991	Mark Szlachcic	9	0	0	2	58	1991	Mark Szlachcic		943	163	0	0	1,110
1990	Todd Powell		9	13	0	40	1990	LeRoy Smith		247	0	0	0	656
1989	Jason Zeller	0	16	23	0	71	1989	Ronald Heard		916	0	0	0	931
1988	Jason Zeller		8	17	0	41	1988	Reggie Thornton		589	0	576	0	1,193
1987	Jason Zeller		13	22	0	61	1987	Reggie Thornton		698	0	425	0	1,154
1986	Jeff Davis		0	0	0	48	1986	Jeff Davis		210	0	0	0	992
1985	Bernard White		0	0	0	114	1985	Bernard White		228	0	0	0	1,177
1984	Bernard White		0	0	0	90	1984	Bernard White		400	0	0	0	1,436
1983	Gehad Youssef		16	29	0	77	1983	Darryl Story		239	0	380	0	1,343
1982	Gehad Youssef		10	25	0	55	1982	Chip Otten		223	63	278	0	1,237
1981	Bryant Jones		0	0	0	48	1981	Bryant Jones		80	0	0	0	1,131
1980	John Spengler		9	20	0	47	1980	Bryant Jones		80	0	0	0	886
1979	Mike Wright		0	0	1	62	1979	Kevin Folkes		84	0	0	0	780
1978	Mike Wright		0	0	1	62	1978	Jeff Groth		874	28	8	0	964
1977	Jeff Groth		0	0	0	54	1977	Jeff Groth		693	61	178	0	1,077
1976	Dave Preston		0	0	0	48	1976	Dave Preston		140	0	0	0	1,129
1975	Dave Preston		0	0	1	84	1975	Dan Saleet		190	0	0	0	1,294
1974	Dave Preston		0	0	0	114	1974	Dave Preston		24	0	0	0	1,438
1973	Paul Miles		0	0	0	66	1973	Paul Miles		41	0	0	0	1,071
1972	Paul Miles		0	0	0	42	1972	Paul Miles		31	0	0	0	1,056
1971	Jerry Fields		0	0	0	66	1971	Paul Miles		30	0	0	0	1,215
1970	Julius Livas		0	0	0	30	1970	Bill Pittman		235	178	532	0	1,009
1969	Bob Zimpfer		0	0	0	42	1969	Bob Zimpfer		785	247	81	0	1,128
1968	Fred Mathews		0	0	0	54	1968	Fred Mathews		133	14	56 394	0	936
1967	Eddie Jones		0	0	0	30	1967	Bob Zimpfer		128	379	384	0	1,429
1966	Charles Radich		0	0	0	42	1966	Joe Souliere		47	138	416	55	609

Stew Williams...... 616

(FIR - fumble and interception return yardage)

663

1965

Tom Luettke.....



RECORD BOOK •ALL-TIME ASSISTANT COACHES

Albers, Jeff - (grad. asst.) 89

Azzanni, Zach (grad asst.) 01-02 (WR) 03-04-05-06

Babich, Bob - (ILB) 91

Baggett, Charlie - (DE) 78 (off. backs) 79-80 Banks, Tim - (grad. asst.) 96 (rb) 99 (DB) 00 Batton, Joey - (strength and conditioning) 90-91
Battershell, Carl - (OL) 73-74 (OT/TE) 75-76
Beckholt, Steve - (def. coord./DE/LB) 77 (def. coord./LB) 78

Beckholt, Steve - (def. coord./DE/LB) 77 (def. coord./LB) 78
Beckman, Tim - (secondary) 98 (def. coord./AHC) 99-00-01-02-03-04
Bellard, Bruce - (asst. fr) 48 (fr) 49-50 (asst. coach) 51-52-53-54-56
Bettcher, James - (def. asst.) 06
Bird, Stephen - (WR/Special Teams) - 07-08
Bowers, John - (linebackers/recruiting) 01-02 (DE) 03 (safeties) 04-05
Brandon, Gregg (asst. head coach/OC) 01-02
Bridge, Jim - (grad, asst.) 93 (TE) 00
Bush, Jack - (RB) 91-92
Butler, Charles - (asst. coach/OL) 77-78-79
Compabil Matt. (grad, asst.) 03 04 (offensive line) 07 (offensive line) 07

Campbell, Matt - (grad. asst.) 03-04 (offensive line) 07 (offensive line/Run Game Coord.) 08

Carney, Mark - (WR) 09

Cartwright, Kit - (secondary) 79-80-81-82-83 Chismar, Ron - (frosh) 70 (off. coord.) 71-72-73

Collis, Jim - (QB) 95 Cooks, Johnny - (DE) 75 Cornell, John - (grad. asst.) 97

Cox, Bud - (line coach) 39-40 (asst. coach) 41

Coyer, Larry - (DB) 73

Creason, Forrest - (frosh) 51-52-53-54

Cunningham, Bruce - (grad. asst.) 90-91 (ILB) 92-93 Dawson, Dino - (RB) 94-95 (WR) 96-97-98-99-00

Dempsey, Rey - (off. line) 71-72

Dengler, Andy - (grad. asst.) 88-89 Denstorff, Rick - (TE/recr. coord.) 96 (DL/recr. coord.) 97 (DL) 98-99

Devine, Steve - (centers/guards) 80-81-82 Dowdle, Clint - (Dir. of Ops.) 09

Dudley, Robert - (asst. coach) 56-59-60-67-68 (off. back) 69-70 Duncan, Scott - (OL) 83-84-85

Dunham, Vernon - (asst. coach) 49-50-51 Durkin, D.J - (grad asst.) 01-02 (DE) 05 (special teams coord./LB) 06

Ebersbach, David - (Dir. Ops.) 06-07

Elko, Mike (DC/LBs) 09

Faragalli, Michael - (oc./QB/WR) 91 (oc./QB) 92-93-94-96-97-98-99 Ferraro, Paul - (dc /sec) 91-92-93-94-95 (ahc/dc./ILB) 96-97-98

Feyrer, Steven - (grad. asst.) 87-88 Finley, Dave - (DT/middle guards) 76 Fisher, Garry - (grad. asst.) 03

Fitch, Todd - (grad. asst.) 88 (WR/TE) 90

Garver, Andy - (DL) 86-87-88 (OLB/special teams) 89-90

Gaylord, Jack - (grad. asst.) 90 Gibson, Robert - (asst. coach) 56-59-60 Gonzales, Billy - (WR) 01-02

Gregory, Bruce - (volunteer asst. coach) 86-87 (WR) 93-94-95

Gonzaga, Adam - (Secondary) - 07-08 Gunlock, William - (asst. coach) 56 Haergaves, Vernon - (LB) - 07 Haneline, Chris - (GA) 04 Harbaugh, Jack - (asst. coach) 68 (def. back) 69-70 Harrah, Alan - (grad. asst.) 90

Heacock, Jim - (DL) 78 (dc/DL) 79-80 (ahc/dc/DL) 81 (ahc/dc/DE) 82 Hevesy, John - (tackles/TE) 01-02

Hillmann, Aaron (strength) 01-02-03-04-05-06-07-08-09

Hockman, Ryan - (grad. asst.) 95 Hofher, Jim - (QB) - 08 Hoke, Jon - (secondary) 84 -85-86 Hood, Jay - (grad. asst.) 86-87 Hudak, Dan - (asst. frosh) 54 Hudson, Ron - (OL) 00

Humes, Kurt - (OLB) 87-88 (def. coord./ILB) 89-90

Hunter, John - (RB) 06-07-08-09

Jackson, Carlos - (off. coord.) 68-69-70-71-72-73-74

Jacobs, Mike - (centers/guards) 75-76 James, Vic - (grad. asst.) 93 Jacques, Russ - (secondary) 76-77 Jenkins, Brian - (RB) 00 Jones, James - (grad. asst.) 97

Jones, James - (grad. asst.) 9/ Joseph, Vance - (CB) 04 Kisselle, Tom - (asst. coach) 67-68 (DE/LB) 69-70-71 Knecht, Lamar - (asst. frosh) 40 Kormazis, Mike - (asst. frosh) 40 Kuhns, Russ - (grad. asst.) 05-06 Landis, Paul - (asst. coach) 26-27-28-29-30-31-32-34 (frosh) 38-39

Leiman, Robert - (asst. frosh) 47 (graduate asst. frosh) 48 Ligashesky, Bob - (OLB) 91-92-93-94-95 (OLB/st) 96-97-98 (ahc/LB/st) 99

Lovett, John- (def. coord./LB/DB) 05-06

Lowe, Max - (guards/centers) 90 Maag, Charles - (asst. line coach) 46 Mallory, William - (asst. coach) 59-60 Mallone, Mike - (grad. asst.) 05

Malone, Terry - (TE/asst. OL) 86 (TE/OT) 87-88 (OL) 89 (OT/TE) 90-91-92-93 (OT/

TE/recr. coord.) 94 (off. coord./OT/TE) 95 Mangili, Mike - (ILB) 86 (secondary) 87-88-89-90

Marsh, Fred - (frosh) 40-41-46-47-48 Martz, Tim - (grad asst.) 08-09 Maskill, Bill - (secondary) 74

McCall, Mick - (QB) 03-04-05-06 (Offensive Coordinator) -07 McConnell, Tim - (WR) 81-82 (def. coord.) 83 (def. coord./LB) 84-85

McDonell, John (OL) 09 Melvin, Deion - (LB) 07-08 Merb, Roger - (off. coord.) 74-75 Miller, Jesse - (grad. asst.) 99-00

Miller, Mark - (WR) 83-84-85 (WR/QB) 86 (OC/QB/WR) 87-88 (WR/TE) 89

Miller, William - (grad. asst.) 90-91 Morrison, Shannon - (DC/Secondary) 09 Morton, Jason - (Off. Asst) - 07 Moses, Wayne - (off. back) 81-82-83

Muellich, George - (asst. coach) 41-45 (line) 46-47 (asst. coach) 48-49-50-51-52-53-54 Mullen, Dan - (QB) 01-02

Murray, Mark - (OL) 96 (OT/TE) 97-98-99 Nehlen, Don - (asst. coach) 67

Nimtz, Jim - (grad. asst.) 89 Oddo, Rocco - (grad. asst.) 92

Oliver, Reggie - (RB) 84-85-86-87-88 (OC/QB) 89 (off. coord./RB) 90

Passinault, Tom - (grad, asst.) 90-91

Phillips, Doug - (DL) - 07 (DL/Recruiting) 08-09 Pinkel, Gary - (TE/WR) 77-78

Pusateri, Tony - (DL/K/special teams coord.) 91-92-93-94-95

Quarless, Jan - (DL) 83 (DE) 84 (OL) 85

Rasmussen, Mike - (off. coord./RB) 77-78-79 (off. coord./WR) 80 Reicosky, Tom - (asst. coach) 67 (frosh) 68-69

Reublin, Bob - (asst. head coach/OL) 86-87-88 (ahc/DL) 89-90

Riesen, Pete - (backs) 76 (asst. OL) 77 (DL) 82 (def. aid) 83 (DL) 84

Rock, Brian - (grad. asst.) 86

Rothenbuhler, Troy - (TE/Recruiting) 03 04-05-06- (assistant head coach) -07-08

Ruehl, Jim - (frosh) 56 (asst. coach) 59-60-67-68 (dc) 69-70-71

Ruggiero, Warren - (OC/QBs) 09 Russo, Mario - (DE/DT) 72 (def. coord.) 73-74-75 Salon, Adam (grad asst) - 07 (Football ops) - 08 Scheier, Adam (STs/TEs) 09

Schembechler, Bo - (freshman coach) 55 Schlosser, Merle - (asst. coach) 54 Schmidt, Ed - (DL) 85

Seamonson, Alan - (ST/LB) 00

Seeliger, Scott - (DE) 79 (OT/TE) 80-81-82 (off. coord.) 83-84 (asst. head coach/guards/

centers) 91-92-93-94-95

Sherman, Brian - (grad. asst.) 96 (guards/centers) 97-98-99

Simmons, Bob - (WR) 76 Smerz, Jim - (grad. asst.) 87

Smith, Mark - (part time asst.) 84 (DL) 85 Solomon, Gerry - (LB) 79-80-81-82 Spagnuolo, Steve - (secondary) 96-97 Spencer, Sean - (STs/DTs) 09

Springer, Dennis - (RB) 03-04-05 (DB) 06

Strahm, Dale - (frosh) 71 (LB) 72-73-74-75 (LB/def. coord.) 76

Strand, Andy - (grad. asst.) 98-99

Studrawa, Greg (G/C) 01-02 (OC) 03-04-05-06

Telander, Steve - (ILB) 94-95 (DL) 96 Thigpen, Tommy (CB) 01-02

Ingpen, Iommy (CB) 01-02
Thompson, Doug - (grad. asst.) 54
Thompson, Larry - (DE) 76
Tranquill, Gary - (DB) 71 (def. coord./DB) 72
Uzelac, Elliot - (asst. coach) 68 (off. coord.) 69-70
Vanderlinden, Ron - (TE) 79
Walendzak, Dean - (grad. asst.) 92-93
Walton, Tim - (RB) 96-97-98 (secondary) 99
Ward, Mike - (strength) 92-93-94-95-96-97-98-99 (DL) 00-01-02-03-04-05-06 (Defensive Coordinator) - 07-08

Coordinator) - 07-08

Watson, Stan (grad asst.) - 08-09

Whittaker, James - (asst. backfield coach) 46 (asst. frosh) 47 (student asst. coach) 48 (asst. coach) 49-50

Wilks, Steven - (DB) 03

Wilson, Brad (grad asst) - 07 Wood, John - (grad asst.) 00

Wolfe, Bob - (OL) 86 (DE/ILB) 87-88 (RB) 89

Young, Richard - (asst. coach) 59 (frosh) 60-67



RECORD BOOK • HONORS

1969 1974 1975	
1974 1975	
1975	(Third Team)
1975	
Joe Russel	
976	
986	
988	
	(Second Team)
1989	
1990	
	(First Team)
1992	
1993	
2003	Craig Jarrett, TE
	(Second Team)
2005	Mike Thaler, DI
	(Second Team)
NOLL D. C. 101	
NCAA Post Grad Scho	
1977	Mark Miller, QP
1990	
National Football Four	ndation Post Gradu
ate Scholarship 1977	Mark Wichman, OI
Academic All-MAC	
(first team selections)	II d we - c
1965	
1966	
	Heath Wingate, C
1077	Jim Perry, HE
1967	
1070	
1968	
1969	
1970	Lawrence Kelly, DI
1971	
1972	Davis McMichael (
19/2	.Dave McMichael, C
1973	121 watz. Of
1973	
1973	.Dave McMichael, T
1973	.Dave McMichael, T
1974	Dave McMichael, T John Boles, WF Joe Russell, LF
1973 1974 1975	.Dave McMichael, T John Boles, WF Joe Russell, LF John Boles, WF
1974	.Dave McMichael, T John Boles, WF Joe Russell, LF John Boles, WF Dave Preston, TF
1974 1975 1976	.Dave McMichael, T John Boles, WF Joe Russell, LF John Boles, WF Dave Preston, TF Dave Preston, TF
1975	.Dave McMichael, T John Boles, WF Joe Russell, LF John Boles, WF Dave Preston, TF Dave Preston, TF Dave Dudley, WF
1974	.Dave McMichael, T John Boles, WF Joe Russell, LF Dohn Boles, WF Dave Preston, TF Dave Preston, TF Dave Dudley, WF Greg Kampe, DF
1974 1975 1976	.Dave McMichael, 1John Boles, WFJoe Russell, LFJohn Boles, WFDave Preston, TFDave Pudley, WFGreg Kampe, DIGreg Kampe, DIGreg Kampe, DI
1974 1975 1976	.Dave McMichael, T John Boles, WF John Boles, WF John Boles, WF Dave Preston, TF Dave Preston, TF Creg Kampe, DF Greg Kampe, DF Greg Kampe, DF
1974	.Dave McMichael, TJohn Boles, W.FJohn Boles, W.FJohn Boles, W.FDave Preston, T.FDave Preston, T.FDave Dudley, W.FGreg Kampe, D.FDave Dudley, W.FDave Dudley, W.FMark Miller, Q.F.
1974	.Dave McMichael, TJohn Boles, WFJohn Boles, WFJohn Boles, WFDave Preston, TFDave Preston, TFDave Dudley, WFGreg Kampe, DFGreg Kampe, DFDave Dudley, WFMark Miller, QF
1974	.Dave McMichael, TJohn Boles, WFJohn Boles, WFDave Preston, TIDave Preston, TIDave Dudley, WFGreg Kampe, DIGreg Kampe, DIMark Miller, WFMark Miller, QI Mark Wichman, O'IMike Wright, QI
1973	.Dave McMichael, T
1974	.Dave McMichael, TJohn Boles, WFJohn Boles, WFJohn Boles, WFDave Preston, TFDave Preston, TFDave Dudley, WFGreg Kampe, DIDave Dudley, WFMark Miller, QF. Mark Wichman, O'IMike Wright, QIMike Callesen, LFMike Callesen, LF.
1974	.Dave McMichael, TJohn Boles, WFJohn Boles, WFJohn Boles, WFJohn Boles, WFDave Preston, TFDave Preston, TFDave Dudley, WFGreg Kampe, DFDave Dudley, WFMark Miller, QI. Mark Wichman, OTMike Callesen, LFMike Callesen, LFJac Tomasello, DF.
1973	.Dave McMichael, Tomor John Boles, WF
1974	.Dave McMichael, T
1974	.Dave McMichael, T
1973	.Dave McMichael, TJohn Boles, WFJohn Boles, WFJohn Boles, WFJohn Boles, WFDave Preston, TFDave Preston, TFDave Preston, TFGreg Kampe, DIGreg Kampe, DIMark Miller, QF. Mark Wichman, O'IMike Wright, QFMike Callesen, LFJac Tomasello, DFLin.Jac Tomasello, DFChip Otten, TF. Dave Hagaman, O'I Dayne Palsgrove, QF.
1973	.Dave McMichael, T
1973	.Dave McMichael, TJohn Boles, WRJohn Boles, WRJohn Boles, WRDave Preston, TEDave Preston, TEDave Preston, TEDave Preston, TEDave Dudley, WFGreg Kampe, DFDave Dudley, WRMark Miller, QEMike Wright, QEMike Callesen, LEJac Tomasello, DEChip Otten, TEDan Shetler, WR Dave Hagaman, OT Dayne Palsgrove, QELarry Stratton, DEChip Otten, TE
1974	.Dave McMichael, TJohn Boles, WRJohn Boles, WRJohn Boles, WRDave Preston, TEDave Preston, TEDave Preston, TEDave Dudley, WRGreg Kampe, DEGreg Kampe, DEMark Miller, QE Mark Wichman, OTMike Wright, QEMike Callesen, LEJac Tomasello, DEChip Otten, TEDan Shetler, WR Dave Hagaman, OTAarry Stratton, QELarry Stratton, QEChip Otten, TEChip Otten,
1974	.Dave McMichael, TJohn Boles, WRJohn Boles, WRJohn Boles, WRDave Preston, TFDave Preston, TFDave Preston, TFDave Dudley, WRGreg Kampe, DFDave Dudley, WRMike Wight, QFMike Wright, QFMike Callesen, LFJac Tomasello, DFLarry Stratton, DFLarry Stratton, DFChip Otten, TFChip Otten, TFThe Dave Hagaman, OTDave Hagaman, OT
1973	.Dave McMichael, Tomoroscope Notes (WF)
1974	.Dave McMichael, T

Academic All-Americans

1984	RECORD BUC
1985	1984
Mike Otten, FB	
1987	
Mike Otten, FB	
Pat Jackson, LB	
Kyle Kramer, DB	
Eric Smith, QB	
Pat Jackson, LB	
Pat Jackson, TE	1989Pat Jackson, LB
Brett Landman, TE	
Todd Powell, PK 1991	
Brett Landman, TE	
Todd Powell, PK	
Bob Dudley, DL Joe Bair, DB 1992	
Joe Bair, DB	
Matt Foley, OL	
Bob Dudley, DL Joe Bair, DB	1992Matt Foley, OL
Joe Bair, DB	
1993	
Vince Palko, LB	1993 Bob Dudley, DL
Cal Bowers, OL	Vince Palko, LB
Steve Rodriguez, DB	
Lee Boyer, LB 1994	
Brian Leaver, PK	Lee Boyer, LB
Jason Peters, OL	
Dave Bruhowzki, DL	
Dave Bruhowzki, DL	
Dave Bruhowzki, DL	
1996	
1997	
Chris Haneline, LB	
Craig Jarrett, TE	
Donathan Culp, OL	
Mike Thaler, DL	
2006	
Service Serv	
Drew Nystrom, OL 2008	
Cody Basler, LB	
Craig Rutherford, LS ———————————————————————————————————	
College All-Stars 1960	
1960	Jimmy Scheidler, TE
1960	College All-Stars
1962	
## All-American Bowl ## All-American Bowl ## 1959	
All-American Bowl 1959	
1959 Bob Zimpfer, T 1960 Jerry Colaner, G 1962 Bob Reynolds, T North-South 1959 Bob Zimpfer, T Senior Bowl 1961 Jerry Croft, T 1966 Mike Weger, DB 1971 Phil Villapiano, DE 2003 Josh Harris, QB 2007 Kory Lichtensteiger, OL East-West Shrine Classic 1960 Bernie Casey, TB 1973 Tony Bell, DB 1975 Steve Studer, C 1978 Jeff Groth, WR 1985 Brian McClure, QB 1999 Jason Strasser, PK 2001 Brandon Hicks, NG	17/210fly Bell, DB
1960 Jerry Colaner, G 1962 Bob Reynolds, T North-South 1959 Bob Zimpfer, T Senior Bowl 1961 Jerry Croft, T 1966 Mike Weger, DB 1971 Phil Villapiano, DE 2003 Josh Harris, QB 2007 Kory Lichtensteiger, OL East-West Shrine Classic 1960 Bernie Casey, TB 1973 Tony Bell, DB 1975 Steve Studer, C 1978 Jeff Groth, WR 1985 Brian McClure, QB 1999 Jason Strasser, PK 2001 Brandon Hicks, NG	
Bob Reynolds, T	
North-South 1959 Bob Zimpfer, T Senior Bowl 1961 Jerry Croft, T 1966 Mike Weger, DB 1971 Phil Villapiano, DE 2003 Josh Harris, QB 2007 Kory Lichtensteiger, OL East-West Shrine Classic 1960 Bernie Casey, TB 1973 Tony Bell, DB 1975 Steve Studer, C 1978 Jeff Groth, WR 1985 Brian McClure, QB 1999 Jason Strasser, PK 2001 Brandon Hicks, NG	
Bob Zimpfer, T	
1961 Jerry Croft, T 1966 Mike Weger, DB 1971 Phil Villapiano, DE 2003 Josh Harris, QB 2007 Kory Lichtensteiger, OL East-West Shrine Classic Bernie Casey, TB 1960 Bernie Casey, TB 1973 Tony Bell, DB 1975 Steve Studer, C 1978 Jeff Groth, WR 1985 Brian McClure, QB 1999 Jason Strasser, PK 2001 Brandon Hicks, NG	
1961 Jerry Croft, T 1966 Mike Weger, DB 1971 Phil Villapiano, DE 2003 Josh Harris, QB 2007 Kory Lichtensteiger, OL East-West Shrine Classic Bernie Casey, TB 1960 Bernie Casey, TB 1973 Tony Bell, DB 1975 Steve Studer, C 1978 Jeff Groth, WR 1985 Brian McClure, QB 1999 Jason Strasser, PK 2001 Brandon Hicks, NG	Carias Band
1966 Mike Weger, DB 1971 Phil Villapiano, DE 2003 Josh Harris, QB 2007 Kory Lichtensteiger, OL East-West Shrine Classic 1960 1973 Tony Bell, DB 1975 Steve Studer, C 1978 Jeff Groth, WR 1985 Brian McClure, QB 1999 Jason Strasser, PK 2001 Brandon Hicks, NG	
2003 Josh Harris, QB 2007 Kory Lichtensteiger, OL East-West Shrine Classic 1960 Bernie Casey, TB 1973 Tony Bell, DB 1975 Steve Studer, C 1978 Jeff Groth, WR 1985 Brian McClure, QB 1999 Jason Strasser, PK 2001 Brandon Hicks, NG	
East-West Shrine Classic 1960. Bernie Casey, TB 1973. Tony Bell, DB 1975. Steve Studer, C 1978. Jeff Groth, WR 1985. Brian McClure, QB 1999. Jason Strasser, PK 2001. Brandon Hicks, NG	1971Phil Villapiano, DE
East-West Shrine Classic 1960 Bernie Casey, TB 1973 Tony Bell, DB 1975 Steve Studer, C 1978 Jeff Groth, WR 1985 Brian McClure, QB 1999 Jason Strasser, PK 2001 Brandon Hicks, NG	
1960 Bernie Casey, TB 1973 Tony Bell, DB 1975 Steve Studer, C 1978 Jeff Groth, WR 1985 Brian McClure, QB 1999 Jason Strasser, PK 2001 Brandon Hicks, NG	
1973 Tony Bell, DB 1975 Steve Studer, C 1978 Jeff Groth, WR 1985 Brian McClure, QB 1999 Jason Strasser, PK 2001 Brandon Hicks, NG	
1975 Steve Studer, C 1978 Jeff Groth, WR 1985 Brian McClure, QB 1999 Jason Strasser, PK 2001 Brandon Hicks, NG	
1985	1975Steve Studer, C
1999Jason Strasser, PK 2001Brandon Hicks, NG	
2001Brandon Hicks, NG	
2002 Dennis Wendel, OL	2001Brandon Hicks, NG
	2002Dennis Wendel, OL

	K • HUNUKS
_	2004Scott Mruczkowski, C
	Rotary Gridiron Classic 2001Brandon Hicks, NG
	Blue-Gray Classic 1955
	1961 Jerry Croft, T 1966 Mike Weger, DB 1970 Phil Villapiano, DE
	1983
	Canadian-American Bowl 1977Mark Miller, QB 1978Dirk Abernathy, DB
	Hula Bowl 2005P.J. Pope, RB
	All-Ohio Shrine Classic
	1972
	Phil Polak, FB Tom Hall, LB 1974
	1975 Gene Jones, OT Kevin Clayton, LB Art Thompson, DB
	1976. John Obrock, OT Tommy Steele, OG Steve Kuehl, TB Dave Brown, MG
	Las Vegas All-Star Classic 2005
	Rimington Finalist 2007 Kory Lichtensteiger, OL
	National Player of the Week 2001 Josh Harris, QB (vs. Northwestern) Josh Harris, QB 2003 Josh Harris, QB (vs. Purdue) Vs. Purdue
	SI Lineman of the Week 1973
	(vs. Syracuse)
	FWAAA Defensive Player of the Week 2003 Janssen Patton vs. N. Illinois
	SI Defensive Player of the Week 1992Carlos Brooks, CB (vs. Kent)
	UPI Back of the Week 1972Paul Miles, TB (vs. Kent)
	Sporting News Defensive Player of the Week 1992Joe Bair, S (vs. Ohio State)
	ABC/CBS Chevrolet Player of the Game 1972
	California Bowl Player of the Game 1982

1331 mm Harri Ozniciec, Wite Vol 11cono Octice
Motor City Bowl MVP 2003Josh Harris, QB vs. Northwestern
GMAC Bowl MVP 2004Omar Jacobs, QB vs. Memphis
GMAC Offensive MVP 2004Steve Sanders, WR vs. Memphis
GMAC Defensive MVP 2004 Mitchell Crossley, DE vs. Memphis
GMAC Special Teams MVP 2004Shaun Suisham, K vs. Memphis 2007Roger Williams, KR vs. Tulsa
Columbus TD Club Baugh Award 1985Brian McClure, QB
Vern Smith Award (MAC Most Valuable Player) 1984. Brian McClure, QB 1985. Brian McClure, QB 1991. Erik White, QB 1992. Erik White, QB
MAC Offensive Player of the Year 1983 Brian McClure, QB 1984 Brian McClure, QB 1985 Brian McClure, QB 1991 Erik White, QB 1992 Erik White, QB 2004 Omar Jacobs, QB
MAC Defensive Player of the Year 1970Phil Villapiano, DE 1993Vince Palko, I.B 1994Vince Palko, LB
MAC Lineman of the Year 1969Joe Green, NG
MAC Freshman of the Year 1982Brian McClure 1998Kurt Gerling
MAC Coach of the Year 1982
MAC Hall of Fame 1988
Ohio Collegiate Coach of the Year 1956
Highest National Rankings 1985
2002



RECORD BOOK • HONORS

ALL-NW OHIO CONFERENCE

CONFERE	NCE
1922	
F.G. Skibbie	LE
Ralph Castner	LG
Robert Younkin	C
Solon Hesrick	QB
Ernest Etoll	LT (2nd)
Earl Leiter	RG (2nd)
Carl Bachman	RE (2nd)
Bert Ryder	
Caryle Kennedy	G (HM)
Orville Raberding	HB (HM)
Homer Moscoe	
Al McMann	FB (HM)
1926	
Herb Fish	LT
Ora Knecht	RG
Macs Leitman	НВ
Hayden Olds	
Harry Gwynn	
Harry Crawford	
Byron Saneholtz	
•	,
1927	T (T)
Herb Fish	
Ora Knecht	
Forrest Warner	
Forrest Helvoight	
Macs Leitman	
Fred Carroll	FB (2nd)
1928 Howard Filiere	LE
Herb Fish	LT
Chet Chapman	
Benny Pencheff	HB
Fred Carroll	
Harry Gwynn	
Forrest Helvoight	
Macs Leitman	HB (2nd)
1929	
Chet Chapman	RE
Cliff Stevenson	C
Howard Goldner	LT
Harold Treece	НВ
George Evans	
Willard Ault	LG (2nd)
Doyt Perry	
1930	
Chet Chapman	LT
Cliff Stevenson	
Fred Marsh	
Doyt Perry	
Harry Traub	
Kenneth Gill	FB (2nd)
1931	
Doyt Perry	
Cliff Stevenson	C
Harry Traub	RT
Fred Marsh	LG (2nd)

Don StevensonRE (2nd)

John Orwick......HB (2nd)

ALL-OHIO CONFERENCE

 1934

 James Inman
 FB (INS-1)

 John Innat
 T (INS-HM)

 Robert Lewis
 HB (INS-HM)

 1939
 Edmund Siminski
 T (INS-1)

 Lamar Knecht
 G (INS-1)

 Steve Brudzinski
 HB (INS-1)

 Robert Barnett
 G (INS-HM)

 George Madaras
 E (INS-HM)

 Ed Wellner
 HB (INS-HM)

 Charles Catanese
 FB (INS-HM)

ALL-OHIO

(all Ohio schools except Ohio State) INS-International News Service AP-Associated Press UPI-United Press International 1-first team; 2-second team 3-third team; HM-honorable mention

 1930
 T (INS-2)

 1931
 T (INS-2)

 Harry Traub
 T (INS-2)

 Cliff Stevenson
 C (INS-HM)

 Doyt Perry
 QB (INS-HM)

 1933

James InmanFB (INS-HM)

1941 Stanley Yoder.....HB (AP,UPI-1, INS-2)

1942 Wayne Bordner E (UPI-2)

 1943
 Arthur Mergenthal
 T (INS,UPI-1)

 Don Mohr
 E (UPI-1, INS-2)

 Al DiMarco
 QB (INS-1, UPI-2)

 Wayne Bordner
 E (INS-1, UPI-2)

 Donald Harris
 G (INS-2)

 1944

 Don Mohr E (UP-1)

 Brenton Kirk T (UP-2)

James KnierimE (UP-2)
Patrick MulvihillHB (UP-2)

1946 Max Minnich......HB (AP-2) Wayne Bordner......E (AP-HM)

Robert Schnelker E (INS-1, AP-2)
Jack Woodland HB (INS-1, AP-2)
Willis Secor C (INS-3)
Don Frail E (INS-HM)
Ed Kuntz T (INS-HM)
Fred Snell G (INS-HM)
Leroy Silvani G (INS-HM)
Rodney Lash HB (INS-HM)

1953

1054	
Lester Green	G (UPI-HM)
Bill Bradshaw	QB (UPI-HM)
ames Ladd	E (INS,AP,UPI-1)

Jack HeckerE (INS,AP-HM)
Bill Bradshaw HB (INS,AP-HM)

 Jack Hecker
 E (AP,INS,UPI-1)

 Kenneth Russell
 T (INS,UPI-2)

 John Murnen
 G (AP,INS,UPI-HM)

 James Bryan
 QB (AP,INS,UPI-HM)

 Carlos Jackson
 HB

 (INS,UPI-2, AP-HM)

 Tom Kisselle
 E (UPI-HM)

 Fred Koch
 T (UPI-HM)

 1958
 E (UPI-1)

 Bob Zimpfer
 T (UPI-1)

 Ray Reese
 G (UPI-1)

 Bob Colburn
 QB (UPI-1)

 Jerry Roberts
 E (UPI-HM)

 Larry Baker
 T (UPI-HM)

 Chuck Ramsey
 G (UPI-HM)

 Bob Ramlow
 HB (UPI-HM)

 1959

 Bob Zimpfer
 T (UPI-1)

 Bob Colburn
 QB (UPI-1)

 Chuck Ramsey
 G (UPI-2)

 Bernie Casey
 HB (UPI-2)

 Bob Bird
 T (UPI-HM)

 Jerry Dianiska
 FB (UPI-HM)



RECORD BOOK • HONORS

BGSU MVP

Forrest Warner, G

1927Forrest Warner, G
1928Chet Chapman, G
1929Harold Treece, HB
1930 Chet Chanman T
1931 Clifford Stevenson, C
1932Ford Murray, OB
1933 Carl Stephens, T
1934Richard Wallace
1935-38 None selected
1939 Ed Siminski, T 1940 Steve Brudzinski, HB
1940Steve Brudzinski, HB
1941Stanley Yoder, HB
1942 Wayne Bordner E
1943Art Mergenthaler, V-12, T
1944
1945Patrick Mulvihill, V-12, HB
1946Wayne Bordner, E
1947Jack Woodland, FB
1948 May Minnich HB
1949Jack Woodland, FB
1950 Richard Pont. HB
1951 Fred Durig, FB
1952Fred Durig, FB
1953Bill Bradshaw, QB
1954 Bill Bradshaw, QB 1955 Carlos Jackson, HB 1956 Jack Giroux, HB 1957 Tim Murnen, LB
1955 Carlos Jackson HB
1956 Jack Giroux HB
1957 Tim Murnen LB
1958Harold Furcron, HB
1959 Bob Colburn OR
1960Jerry Colaner, G
Don Lisbon, FB
Don Lisbon, FB 1961Jerry Croft, T
1962
Gary Sherman, G
1963 Lim Wisser ER
1964 Jay Cynningham LIR
Gary Sherman, G 1963 Jim Wisser, FB 1964 Jay Cunningham, HB 1965 Mike Weger, DB
1966Mike Weger, DB
1967Dave Seiter, DE
1968Dennis Zolciak, LB
1969 Joe Green MG
1707Joe Green, 1410
1970 Phil Villaniano DE
1970Phil Villapiano, DE 1971 Paul Miles TB
1970
1969 Joe Green, MG 1970 Phil Villapiano, DE 1971 Paul Miles, TB 1972 Fred Sturt, G Phil Polak, FB Phil Polak, P
1970 Phil Villapiano, DE 1971 Paul Miles, TB 1972 Fred Sturt, G Phil Polak, FB Paul Miles, TB 1973 Paul Miles, TB
1970 Phil Villapiano, DE 1971 Paul Miles, TB 1972 Fred Sturt, G Phil Polak, FB Phil Polak, FB 1973 Paul Miles, TB 1974 Dave Preston, TB
Phil Polak, FB 1973
Phil Polak, FB 1973
Phil Polak, FB
Phil Polak, FB 1973 Paul Miles, TB 1974 Dave Preston, TB 1975 Dar Saleet, FB 1975 Mark Miller, QB 1977 Mark Miller, QB 1977 Mark Miller, QB 1978 Jeff Groth, WR 1979 Mike Wright, QB 1980 Todd Gates, DT 1981 Craig Valentine, NT 1982 Andre Young, DT 1983 Martin Bayless, DB 1984 Brian McClure, QB 1985 Brian McClure, QB 1986 Paul Schweitzer, LB 1988 Kyle Kramer, DB 1989 Ronald Heard, WR 1990 Keith Pace, LB 1991 Erik White, QB 1992 Erik White, QB 1992 Erik White, QB 1993 Vince Palko, LB 1994 Ryan Henry, QB 1995 Chad Bukey, OL 1996 Courtney Davis, TB 1997 Kevin O'Neill, LB 1998 Junior Williams, DB 1999 Kutt Gerling, WR (Off) 1999 Kutt Gerling, WR (Off) 1999 Kutt Gerling, WR (Off) 1990 VO Coll LB 1999 Kutt Gerling, WR (Off) 1990 VO COll LB 1999 Kutt Gerling, WR (Off) 1990 VO COll LB 1999 Kutt Gerling, WR (Off) 1900 O'Neill, LB 1909 Brandon Hicks, NG (Def) 1900 O'Neill, LB 1909 Brandon Hicks, NG (Def) 1900 O'Neill, LB 1900 Brandon Hicks, NG (Def) 1900 O'Neill, LB 1900 Brandon Hicks, NG (Def) 1900 O'Neill, LB 1900 Brandon Hicks, NG (Def)
Phil Polak, FB 1973 — Paul Miles, TB 1974 — Dave Preston, TB 1975 — Dan Saleet, FB 1975 — Dan Saleet, FB 1976 — Mark Miller, QB 1977 — Mark Miller, QB 1978 — Jeff Groth, WR 1979 — Mike Wright, QB 1980 — Todd Gates, DT 1981 — Craig Valentine, NT 1982 — Andre Young, DT 1983 — Mark Miller, QB 1984 — Brian McClure, QB 1985 — Brian McClure, QB 1986 — Paul Schweitzer, LB 1987 — John Hunter, LB 1988 — Kyle Kramer, DB 1989 — Ronald Heard, WR 1990 — Keith Pace, LB 1991 — Erik White, QB 1992 — Erik White, QB 1993 — Vince Palko, LB 1994 — Ryan Henry, QB 1995 — Chad Bukey, OL 1996 — Courtney Davis, TB 1997 — Kevin O'Neill, LB 1998 — Junior Williams, DB 1999 — Kutt Gerling, WR (Off), Vol. 1999 — Brand Brauton Hicks, NG (Def). Brandon Hicks, NG (Def).
Phil Polak, FB 1973 — Paul Miles, TB 1974 — Dave Preston, TB 1975 — Dan Saleet, FB 1975 — Dan Saleet, FB 1976 — Mark Miller, QB 1977 — Mark Miller, QB 1978 — Jeff Groth, WR 1979 — Mike Wright, QB 1980 — Todd Gates, DT 1981 — Craig Valentine, NT 1982 — Andre Young, DT 1983 — Mark Miller, QB 1984 — Brian McClure, QB 1985 — Brian McClure, QB 1986 — Paul Schweitzer, LB 1987 — John Hunter, LB 1988 — Kyle Kramer, DB 1989 — Ronald Heard, WR 1990 — Keith Pace, LB 1991 — Erik White, QB 1992 — Erik White, QB 1993 — Vince Palko, LB 1994 — Ryan Henry, QB 1995 — Chad Bukey, OL 1996 — Courtney Davis, TB 1997 — Kevin O'Neill, LB 1998 — Junior Williams, DB 1999 — Kutt Gerling, WR (Off), Vol. 1999 — Brand Brauton Hicks, NG (Def). Brandon Hicks, NG (Def).
Phil Polak, FB 1973 Paul Miles, TB 1974 Dave Preston, TB 1975 Dar Saleet, FB 1975 Mark Miller, QB 1976 Mark Miller, QB 1977 Mark Miller, QB 1978 Jeff Groth, WR 1979 Mike Wright, QB 1980 Todd Gates, DT 1981 Craig Valentine, NT 1982 Andre Young, DT 1983 Martin Bayless, DB 1984 Brian McClure, QB 1985 Brian McClure, QB 1986 Paul Schweitzer, LB 1988 Kyle Kramer, DB 1989 Ronald Heard, WR 1990 Keith Pace, LB 1991 Erik White, QB 1992 Erik White, QB 1992 Erik White, QB 1993 Vince Palko, LB 1994 Ryan Henry, QB 1994 Ryan Henry, QB 1995 Chad Bukey, OL 1996 Courtney Davis, TB 1997 Kevin O'Neill, LB 1998 Junior Williams, DB 1999 LSurt Gerling, WR (Off) 1900 David Bautista, WR (Off) 2000 David Bautista, WR (Off) 2001 Brandon Hicks, NG (Def) 2001 Brandon Hicks, NG (Def) 2001 Brandon Hicks, NG (Def)
Phil Polak, FB
Phil Polak, FB 1973 — Paul Miles, TB 1974 — Dave Preston, TB 1975 — Dan Saleet, FB 1976 — Mark Miller, QB 1977 — Mark Miller, QB 1977 — Mark Miller, QB 1978 — Jeff Groth, WR 1979 — Mike Wright, QB 1980 — Todd Gates, DT 1981 — Craig Valentine, NT 1982 — Andre Young, DT 1983 — Martin Bayless, DB 1984 — Brian McClure, QB 1986 — Paul Schweitzer, LB 1987 — John Hunter, LB 1988 — Ronald Heard, WR 1990 — Keith Pace, LB 1999 — Keith Pace, LB 1991 — Erik White, QB 1992 — Erik White, QB 1993 — Vince Palko, LB 1994 — Ryan Henry, QB 1995 — Chad Bukey, OL 1996 — Courtney Davis, TB 1998 — Junior Williams, DB 1999 — Kert Gerling, WR (Off) 1900 — David Bautista, WR (Off) 1900 — David Bautista, WR (Off) 1900 — Brandon Hicks, NG (De£) 2000 — David Bautista, WR (Off) & 1900 — Brandon Hicks, NG (De£) 2001 — Brandon Hicks, NG 2002 — Josh Harris, QB 2004 — Omar Jacobs, QB 2005 — Ccharles Sharon, WR 2006 — Devon Parks DI, Kory Lichtensteiger OL 2007 — David Bautista, WR (Off) — Devon Parks DI, Kory Lichtensteiger OL 2006 — Devon Parks DI, Kory Lichtensteiger OL 2007 — David Bautista, WR (Off) — Devon Parks DI, Kory Lichtensteiger OL 2006 — Devon Parks DI, Kory Lichtensteiger OL 2007 — David Bautista, WR (Dft) — Devon Parks DI, Kory Lichtensteiger OL 2006 — Devon Park
Phil Polak, FB 1973 — Paul Miles, TB 1974 — Dave Preston, TB 1975 — Dan Saleet, FB 1975 — Dan Saleet, FB 1976 — Mark Miller, QB 1977 — Mark Miller, QB 1977 — Mark Miller, QB 1978 — Jeff Groth, WR 1979 — Mike Wright, QB 1980 — Todd Gates, DT 1981 — Craig Valentine, NT 1982 — Andre Young, DT 1983 — Martin Bayless, DB 1984 — Brian McClure, QB 1985 — Brian McClure, QB 1986 — Paul Schweitzer, LB 1988 — Kyle Kramer, DB 1989 — Ronald Heard, WR 1989 — Ronald Heard, WR 1990 — Keith Pace, LB 1991 — Erik White, QB 1992 — Erik White, QB 1992 — Erik White, QB 1993 — Vince Palko, LB 1994 — Ryan Henry, QB 1995 — Chad Bukey, OL 1996 — Courtney Davis, TB 1997 — Kevin O'Neill, LB 1998 — Junior Williams, DB 1999 — Kurt Gerling, WR (Off) 1990 — David Bautista, WR (Off) 2000 — David Bautista, WR (Off) & Brandon Hicks, NG (Def.) 2001 — Brandon Hicks, NG (Def.) 2002 — Josh Harris, QB 2003 — Josh Harris, QB 2004 — Omar Jacobs, QB 2005 — Charles Sharon, WR 2006 — Devon Parks DI, Kory Lichtensteiger, OL 2007 — Kory Lichtensteiger, OL
Phil Polak, FB 1973 — Paul Miles, TB 1974 — Dave Preston, TB 1975 — Dan Saleet, FB 1976 — Mark Miller, QB 1977 — Mark Miller, QB 1977 — Mark Miller, QB 1978 — Jeff Groth, WR 1979 — Mike Wright, QB 1980 — Todd Gates, DT 1981 — Craig Valentine, NT 1982 — Andre Young, DT 1983 — Martin Bayless, DB 1984 — Brian McClure, QB 1986 — Paul Schweitzer, LB 1987 — John Hunter, LB 1988 — Ronald Heard, WR 1990 — Keith Pace, LB 1999 — Keith Pace, LB 1991 — Erik White, QB 1992 — Erik White, QB 1993 — Vince Palko, LB 1994 — Ryan Henry, QB 1995 — Chad Bukey, OL 1996 — Courtney Davis, TB 1998 — Junior Williams, DB 1999 — Kert Gerling, WR (Off) 1900 — David Bautista, WR (Off) 1900 — David Bautista, WR (Off) 1900 — Brandon Hicks, NG (De£) 2000 — David Bautista, WR (Off) & 1900 — Brandon Hicks, NG (De£) 2001 — Brandon Hicks, NG 2002 — Josh Harris, QB 2004 — Omar Jacobs, QB 2005 — Ccharles Sharon, WR 2006 — Devon Parks DI, Kory Lichtensteiger OL 2007 — David Bautista, WR (Off) — Devon Parks DI, Kory Lichtensteiger OL 2006 — Devon Parks DI, Kory Lichtensteiger OL 2007 — David Bautista, WR (Off) — Devon Parks DI, Kory Lichtensteiger OL 2006 — Devon Parks DI, Kory Lichtensteiger OL 2007 — David Bautista, WR (Dft) — Devon Parks DI, Kory Lichtensteiger OL 2006 — Devon Park

Coaches' Award

The Coaches' Award honors the player who
represents a truly outstanding attitude toward
Falcon Football.
1979Doug Wiener
1980Alvin Howard
1981 Rick Iverson
1982Rick Deutsch
1983 Dayne Palsgrove
1984 Dean Hall
1985 Dan Schriner
1986Chris Neal
1987 Greg Studrawa
1988 David Hayes
1989 Steve Spray
1990Dal McDonald
1991 Mike Calcagno
1992LeRoy Smith
1993Matt Foley
Lee Boyer
1994Charlie Williams
Lee Boyer 1994Charlie Williams 1995Darius Card
1994
1994 Charlie Williams 1995 Darius Card Trevor Stover 1996 Brian Manns
1994 Charlie Williams 1995 Darius Card Trevor Stover 1996 Brian Manns Junior Williams
1994 Charlie Williams 1995 Darius Card Trevor Stover 1996 Brian Manns Junior Williams 1997 Chioke Bradley
1994 Charlie Williams 1995 Darius Card Trevor Stover 1996 Brian Manns Junior Williams 1997 Chioke Bradley 1998 Adam Lige
1994 Charlie Williams 1995 Darius Card 1996 Brian Manns 1997 Chioke Bradley 1998 Adam Lige 1999 Kevin Steinke
1994 Charlie Williams 1995 Darius Card Trevor Stover 1996 Brian Manns Junior Williams 1997 Chioke Bradley 1998 Adam Lige 1999 Kevin Steinke 2000 Eric Curl
1994 Charlie Williams 1995 Darius Card 1996 Brian Manns 1997 Chioke Bradley 1998 Adam Lige 1999 Kevin Steinke
1994 Charlie Williams 1995 Darius Card 1996 Brian Manns 1997 Chioke Bradley 1998 Adam Lige 1999 Kevin Steinke 2000 Eric Curl 2001 Chad Long 2002 Andy Sahm
1994 Charlie Williams 1995 Darius Card Trevor Stover Brian Manns Junior Williams Junior Williams 1997 Chioke Bradley 1998 Adam Lige 1999 Kevin Steinke 2000 Eric Curl 2001 Chad Long Chad Long Chad Long
1994 Charlie Williams 1995 Darius Card 1996 Brian Manns 1997 Chioke Bradley 1998 Adam Lige 1999 Kevin Steinke 2000 Eric Curl 2001 Chad Long 2002 Andy Sahm
1994 Charlie Williams 1995 Darius Card Trevor Stover Brian Manns 1996 Brian Manns Junior Williams Chioke Bradley 1997 Chioke Bradley 1998 Adam Lige 1999 Kevin Steinke 2000 Eric Curl 2001 Chad Long 2002 Andy Sahm 2003 Vardan Mkhitarian 2004 Cornelius McGrady, Todd DiBacco 2005 John Nicholson, Derrick Lett
1994 Charlie Williams 1995 Darius Card Trevor Stover 1996 Brian Manns Junior Williams 1997 Chioke Bradley 1998 Adam Lige 1999 Kevin Steinke 2000 Eric Curl 2001 Chad Long 2002 Andy Sahm 2003 Vardan Mkhitarian 2004 Cornelius McGrady, Todd DiBacco 2005 John Nicholson, Derrick Lett 2006 John Ianning
1994 Charlie Williams 1995 Darius Card Trevor Stover 1996 Brian Manns Junior Williams 1997 Chioke Bradley 1998 Adam Lige 1999 Kevin Steinke 2000 Eric Curl 2001 Chad Long 2002 Andy Sahm 2003 Vardan Mkhitarian 2004 Cornelius McGrady, Todd DiBacco 2005 John Nicholson, Derrick Lett 2006 John Lanning 2007 Pete Winovich
1994 Charlie Williams 1995 Darius Card Trevor Stover 1996 Brian Manns Junior Williams 1997 Chioke Bradley 1998 Adam Lige 1999 Kevin Steinke 2000 Eric Curl 2001 Chad Long 2002 Andy Sahm 2003 Vardan Mkhitarian 2004 Cornelius McGrady, Todd DiBacco 2005 John Nicholson, Derrick Lett 2006 John Ianning

Doyt L. Perry AwardThe Doyt L. Perry Award honors a distinguished contributor to Falcon football.

1979	Ted Wolfram
1980	Glenn Sharp
1981	Don Contris
1982	Ken Schoeni
	Sandie Middleton
1984	Kermit Stroh
1985	Jon Treece
	Earl Rupright
1987	Tom Noe
1988	Mona Contris
1989	Jean Panning
1990	Ken Kavanagh
	Jack Gregory
1992	Jim Brennan
1993	John Laskey
1994	Dr. Paul Olscamp
1995	Ray & Teresa Frick
1996	Tim Dunn
1997	Rod Noble
1998	Kerm Rudolph
1999	Eric Brickman
	Ed Reiter
	J.D. Pugh
	Jerry Batt
	Mark Brecklin
	J. Robert Sebo
	Dr. Rick Barker
2006	Lois Brecklen
2007	Van & Tracy Wright
2008	Joe Sharp

Glenn Sharp Award
The Glenn Sharp Award honors a former Falcon athlete who, since graduation, has achieved success in his chosen profession, given back to the program, and overall has demonstrated the strong qualities of service, commitment, and loyalty that continuously enhances the reputation of the BGSU football family

of the BGSU to	otball family.
1995	Dean Hull
1996	Tom Vogtsberger
1997	Ed Ferkany
1998	Ron Zwierlein
1999	Chet Boyer
2000	Jerry Batt
2001	Dave Preston
2002	Ryan Wingrove
2003	Bill Bradshaw
2004	T1 Carswell James Hawkins

2005	Ed Phillips
2007	
2008	Vince Palko

Carlos Jackson Memorial Award

The Carlos Jackson Memorial Award honors the player who makes the biggest contribution to the team in the areas of leadership, inspiration and extra effort. The late Carlos Jackson was a football letterman in 1955 and 1956 and assistant football coach from 1968 to 1973.

1974 Dave Kulik
1975Mark Conklin
1976Bill Eyssen
1977None
1978Dirk Abernathy
1979John Fitzpatrick
1980
1981 Carl Rosser
1982Terry Gyetvai
1983Lamont Wagner
1984Mark Dowdell
1985Troy Dawson
1986 Dean Bryson
1987 Joe Foley
Greg Johnson
1988Shawn Daniels
1989Shawn Zimmerman
1990Brian Sherman
1991 Brian Sherman
1992
1993Clint Frazier
1994Vince Palko
1995Jason Woullard
1996Čourtney Davis
1997John Kuck
1998Tony Holcomb
1999Brent Martin
2000 D.J. Durkin
2001Garry Fisher
2002Jon Mazur
2003Mike Malone/Will Teague
2004Andrew Hart
2005Terrill Mayberry
2006Brad Williams
2007Loren Hargrove
2008Jeff Fink
,

President's Award

The President's Award honors the player who

combines athletic and acaden	
1979	
1980	Dan Shetler
1981	
1982	Dave Hagaman
1983	Joe Kastl
1984	Joe Prchlik
1985	Rick Nieman
1986	Mike Otten
1987	Mike Otten
1988	Pat Jackson
1989	Pat Jackson
1990	
1991	
1992	Ieff Rottinghaus
1993	
1994	
1995	
1996	
1997	Kevin O'Neill
1998	
1999	
2000	
2001	
2002	
2003	
2004	
2005	
2006	
2007	Kevin Huelsman
2008	
4000	viaiques raiks

Ken Schoeni Award

The Ken Schoeni Award is awarded to the player who best demonstrates the attributes of mental toughness, commitment, perseverance and a burning desire to succeed.

1996	Bob Niemet
	Joe O'Neill
	Tony Holcomb
	Bob Niemet
1999	D.J. Durkin
2000	Chris Della Vella
	Kurt Gerling
2002	Jerry Wagner/Marcus Allen
2003	Rick Mauer/Robert Haley
2004	T.J. Carswell/James Hawkins
2005	B.J. Lane
2006	Ken Brantley
2007	Pat Watson
2008	Nick Davis

Orange Helmet Award

The Orange Helmet Award is presented to a player who possesses the most spirit, intensity and passion for football. 2001 ..Chad Long 2003 2004 P.J. Pope .. Terrel White 2005 2006 2007 ..Sean O'Drobinak 2008 ...Nate Waldron

Future Award

The Future Award is presented to a rookie who show outstanding scout team effort.T. J. Carswell .Jamien JohnsonDevon Parks 2002 ..Kory Lichtensteiger, Pete Winovich Antonio Smith 2004 2006Jahmal Brown . Willie Geter/Sinisa Vrvilo . Adrien Spencer

Captains Award

...... Jovon Burkes, Keon NewsonCole Magner, Scott Mruczkowski 2005.....Teddy Piepkow, Steve Sanders, . Rob Warren, Mike Thaler, Omar Jacobs 2006 Ken Brantley, Kory Lichtensteiger Devon Parks, Brad Williams

Aaron Richardson

Award

The Aaron Richardson Award is given to the top walkon in the program. Richardson was a member of the Falcons for one day when he died suddenly in practice in 2004.

2004	Andy Wenstrup
	Aaron Burkart
2006	Matt Emans, Tommy Smith
	Garth Hartung
	Zach Akenberger



RECORD BOOK • HALL OF FAME

BGSU HALL OF FAME







Bill Bradshaw

Bernie Casey

Paul Miles







Bob Schnelker

Player

John Spengler

Inducted

Player	Inducted
Carl C. Bachman '25	1966
George Baldwin '47	1991
Martin Bayless '84	
Bruce Bellard '48	
Ronald Blackledge '60	
Wayne M. Bordner '46	
William H. Bradshaw '55	
Steve L. Brudzinski '41	
Charles Buckenmeyer '46	
Bernard T. Casey '61	
Chester A. Chapman '32	
Charles S. Clucas '21	
Robert Colburn '60	
Jay Cunningham '65	
Victor DeOrio '59	
Vern Dunham '49	
Fred E. Durig '53	
Harold I. Filiere '29	
Jack E. Giroux '57	
Joseph D. Green '70	
Jeff Groth '79	
John A. Hartman '35	
Ron Heard '90	
Jack Hecker '56	
Stan Hunter '86	
James R. Inman '37	
Carlos Jackson '58	
Dewey B. Johnson '46	
James C. Knierim '48	
James W. Ladd '54	
Ivan E. Lake '24	
Brian Leaver '24	2006
Macs Leitman '30	
Donald Lisbon '63	
Adolph Madaras '40	
Fred Marsh '33	1985
David B. Martin '47	1970
Dave McClain '60	
Brian McClure '85	
Paul Miles '74	
Mark Miller '78	1983

	Inducted
Kenneth Mollenkopf '31	1965
John T. Murnen '58	
Ford Murray '35	
Donald E. Nehlen '58	1978
Hayden Olds '27	1983
Vince Palko '95	
Charles E. Perry '59	1986
Doyt L. Perry '32	1971
R. David Preston '77	1982
Ronnie Redd '95	2008
Bill Regnier '64	
Robert L. Reynolds '64	
James A. Rivers '67	1981
Kenneth E. Russell '57	1967
Allen Sawdy, Trainer	1967
Robert Schnelker '51	1964
Cris Shale '91	
Glenn M. Sharp, Eq. Manager	1982
Edmund J. Siminski '40	1965
Franklin G. Skibbie '26	
Doug Smith '78	1986
Larry Smith '62	1991
John Spengler '81	1989
Warren E. Steller, Coach	1965
Clifford A. Stevenson '32	
Claitus Stough '20	1991
Fred Sturt '73	1992
Mark Szlachcic '93	2003
Andy Tracy '96	2006
Phillip Villapiano '71	1976
Michael R. Weger '67	
Erik White '93	2003
Robert H. Whittaker, Coach	
Earl R. Wittmer '24	1966
Stew Williams '67	1991
Jack B. Woodland '49	1967
Dick Young, Asst. Coach	2000
Andre Young	2004
Jim Young '56	
Robert A. Younkin '26	
Robert Zimpfer '60	1974

DOYT L. PERRY

1988 College Football Hall of Fame Inductee

The year 1988 will be fondly remembered by many who are associated with the football program at BGSU. That year Doyt L. Perry, a former player, coach and administrator was recognized by the National Football Foundation with its top honor, induction into the College Football Hall of Fame.

Perry traveled to New York in December of 1988 for the Foundation's Hall of Fame dinner and was officially enshrined into the College Football Hall of Fame in June, 1989, in ceremonies held at Kings Island, Ohio.


Perry's association with BGSU dates back to the 1920s when he lettered nine times in three sports (football, basketball and baseball). The Croton, Ohio native received his degree in 1932. He began coaching on the high school level before becoming an assistant at Ohio State in 1951.

Perry returned to his alma mater in 1955, leading the football program to a 77-11-5 (.855) record over the next 11 years. His teams won five Mid-American Conference titles and one national college division championship in 1959. Perry's winning percentage ranks fifth on the all-time NCAA list.

Perry, who retired from coaching in 1964 to become BGSU's athletic director, developed such outstanding coaches as Bill Mallory, Don Nehlen, Larry Smith, and the late Dave McClain. Many more of Perry's former assistants and players have gone on to enjoy success in the coaching profession.

Perry passed away in February of 1992. At his memorial service former Michigan coach Bo Schembechler, an assistant on Perry's 1955 staff, said, "I don't believe I can name a coach, anywhere, anytime, anyhow, who did it better than Doyt Perry."

A documentary on Perry's career was released in May of 1998. It was produced by WBGU-TV.





RECORD BOOK • MILESTONES

100-	YARD RU	ISHERS				9/29/84	Eastern Michigan		29	148	35-27
Date	Opponent	Name	Car.	Yds.	Score	9/22/84 9/8/84	at Miami		24 23	127 143	41-10 55-28
11/28/08		Willie Geter	12	160	38-10	11/12/83	Richmondat Ohio		23 27	139	55-28 24-20
11/01/08		Tyler Sheehan	14	109	45-30	11/5/83	Ball State		37	225	45-30
10/11/08		Anthony Turner	19	126	37-33	10/15/83	at Western Michigan	, ,	20	116	23-20
11/02/07		Anthony Turner	12	104	44-20	12/18/82	at Fresno State		25	110	28-29
10/20/07		Willie Geter	22	203	31-20	11/13/82	Eastern Michigan		32	205	24-7
11/4/06 10/28/06		Anthony TurnerChris Bullock	22 29	105 182	28-35 14-28	11/6/82	Ball State		31	107	28-7
9/30/06		Chris Bullock	21	114	21-9	9/18/82 9/4/82	at Central Michigan		37 22	148 110	34-30 40-0
9/9/06		Anthony Turner	23	127	48-40	11/14/81	Ohioat Eastern Michigan	, ,	24	142	28-0
9/2/06		Freddie Barnes	29	158	14-35	10/31/81	Kent		46	212	13-7
10/15/05		B.J. Lane	25	141	27-7	10/24/81	Toledo		27	123	38-0
12/22/04		P.J. Pope	28	151	52-35	10/17/81	at Northern Illinois		34	152	17-10
11/13/04 11/06/04		P.J. Pope P.J. Pope	25 12	117 205	56-35	9/26/81	at Michigan State	, ,	20	109	7-10
11/00/04		B.J. Lane	23	118	52-0 52-0	10/11/80	at Toledo		23	108	17-6
10/30/04		P.J. Pope	19	128	41-20	9/27/80 9/20/80	at Kentucky		24 23	105 108	20-21 17-6
10/2/04		P.J. Pope	8	106	70-16	11/17/79	Long Beach Stateat Ohio		16	106	21-48
11/22/03		B.J. Lane	6	115	41-14	11/10/79	Southern Mississippi		26	119	31-27
10/18/03		P.J. Pope	22	122	33-20	11/3/79	at Kentucky		17	122	14-20
9/13/03		P.J. Pope	14	162	62-3	10/7/78	at Toledo	Dave Windatt	20	139	45-27
11/23/02		P.J. Pope	15	143	63-21	10/7/78	at Toledo		13	131	45-27
11/2/02 10/26/02		Joe Alls Joe Alls	21 19	179 103	45-14 38-20	10/7/78	at Toledo		20	125	45-27
10/20/02		Joe Alis	22	138	45-35	9/23/78	Grand Valley		18	120	49-3
10/05/02		P.J. Pope	13	117	72-21	9/16/78 11/12/77	at Eastern Michiganat Ohio		20 28	103 200	43-6 39-27
9/21/02		Joe Alls	20	167	39-16	10/8/77	Toledo		27	116	21-13
9/14/02	Missouri	Joe Alls	16	119	51-28	9/17/77	at Eastern Michigan		22	146	6-16
11/23/01		Josh Harris	22	117	56-21	11/20/76	at Tennessee-Chattanooga		29	131	29-49
11/10/01		Josh Harris	28	148	17-0	11/13/76	Southern Illinois	Doug Wiener	28	130	35-7
10/13/01 9/29/01		John Gibson	16 17	116 107	28-37	11/6/76	Ohio		24	111	26-31
9/29/01		Joe Alls Ioe Alls	17	107	31-37 20-13	10/30/76	Central Michigan		35	143	28-38
10/14/00		Josh Harris	18	103	10-24	10/23/76 10/9/76	at Miamiat Toledo		31 16	107 119	7-9 29-28
10/7/00		John Gibson	35	149	21-27	10/2/76	at Western Michigan		22	144	31-28
11/13/99	Ball State	Joe Alls	25	155	35-14	9/25/76	San Diego State		26	111	15-27
10/30/99		Joe Alls	29	134	31-7	9/11/76	at Syracuse		30	127	22-7
10/2/99		Godfrey Lewis	31	124	34-23	11/22/75	at Texas-Arlington		25	121	17-21
11/21/98		Godfrey Lewis	27	147	34-23	11/22/75	at Texas-Arlington		33	106	17-21
10/24/98 10/3/98		Steve HolmesGodfrey Lewis	27 29	220 191	42-21 35-7	11/15/75	at Southern Illinois		11	133	48-6
9/20/97		Robbie Hollis	23	107	31-28	11/15/75 11/15/75	at Southern Illinoisat Southern Illinois		20 13	106 100	48-6 48-6
9/28/96		Courtney Davis	30	116	31-27	11/8/75	at Ohio		30	130	19-17
9/21/96		Courtney Davis	32	108	14-10	11/1/75	Ball State		30	119	20-27
9/14/96		Courtney Davis	34	119	20-16	10/18/75	at Kent		22	162	35-9
11/4/95		Keylan Cates	43	180	33-7	10/4/75	Western Michigan	Marcus Johnson	21	102	28-0
9/16/95 10/8/94		Keylan Cates Courtney Davis	31 18	186 103	50-12 32-0	9/27/75	at Dayton		32	202	21-14
10/3/94		Keylan Cates	20	110	38-0	9/27/75	at Dayton		29	147	21-14
11/20/93		Zeb Jackson	30	113	14-14	11/23/74 11/16/74	at San Diego State at Southern Mississippi		41 37	113 164	21-21 38-20
11/13/93		Zeb Jackson	27	104	15-17	11/9/74	Arkansas State		33	127	17-0
11/6/93	Kent	Zeb Jackson	21	127	40-7	11/2/74	Ohio		30	166	22-33
10/30/93		Zeb Jackson	29	123	30-25	10/26/74	Marshall		26	191	28-3
10/23/93		Zeb Jackson	30	112	26-26	10/12/74	Kent		28	179	26-10
10/9/93 9/11/93		Zeb Jackson Zeb Jackson	27 29	131 127	20-0 21-7	10/5/74	at Toledo		38	185	19-24
12/18/92		Zeb Jackson	22	113	35-34	9/21/74	Dayton		30	137	41-21
10/31/92		Zeb Jackson	24	130	44-24	11/17/73 11/3/73	Northern Illinois		29 28	150 131	21-20 23-24
10/31/92		LeRoy Smith	17	111	44-24	10/27/73	at Ohioat Marshall		24	116	24-21
10/17/92	at Toledo	Zeb Jackson	23	112	10-9	10/6/73	Toledo		38	182	49-35
10/10/92		Zeb Jackson	15	100	31-14	9/29/73	Western Michigan		36	196	31-20
10/3/92		George Johnson	29	109	17-14	9/15/73	at Syracuse		26	113	41-14
11/9/91		LeRoy Smith	25	100	35-7	11/4/72	Ohio	Paul Miles	30	194	17-0
8/31/91 10/20/90		LeRoy Smith	37 21	155 108	17-6 25-15	11/4/72	Ohio		17	100	17-0
9/2/90		LeRoy Smith	16	112	34-20	10/28/72	Marshall		27	217	46-7
9/2/90		George Johnson	14	107	34-20	10/21/72 10/14/72	at San Diego State Kent		22 15	151 140	19-35 10-14
10/8/88	Ohio	Charles Edgerton	19	111	42-0	10/14/72	at Toledo		37	108	19-14
11/21/87		Mike McGee	10	116	18-17	10/8/72	at Toledo		21	101	19-8
9/19/87		Mike McGee	13	112	24-0	11/13/71	Xavier		23	117	27-42
10/25/86		Jeff Davis	15	107	31-15	11/6/71	at Texas-Arlington		29	145	34-17
10/4/86		Jeff Davis	18	154	17-3	10/23/71	Miami		33	102	33-7
9/6/86 11/16/85		Jeff Davis	27 27	149 104	21-16 21-0	10/16/71	at Kent		32	192	46-33
10/26/85		Bernard White	25	118	26-14	10/9/71	Toledo		35	149	7-24
10/12/85		Bernard White	17	102	42-24	9/25/71 9/18/71	East Carolinaat Ohio		27 27	129 115	47-21 20-19
9/28/85		Bernard White	31	148	27-22	10/17/70	Kent		25	107	44-0
11/10/84	Ohio	Bernard White	13	123	28-7	1 .,,		<i>J</i>			



RECORD BOOK • MILESTONES

11/25/62 10.1 13.5 13.5 14.	11/2/68	Marchall	Fred Matthouse	29	143	54-28	12/22/04	Memphis	Steve Sanders	7	123	52-35
11/14/60							,,					
							11/23/04			10	104	41-49
14718/16 Series Sandres Clauk Sandres 22 107 127 107 127 107 127 107 127	, ,						11/13/04			5	168	56-35
1001/10 1001									Steve Sanders	6	116	56-35
14171976	10/2/67				110	7-6	10/30/04	Eastern Michigan	Charles Sharon	10	143	41-20
19/17/60 Dayson	11/19/66			16	108	62-20	10/23/04	at Ohio	Steve Sanders	9	185	41-16
19/10/10 20/10/10 20/10	11/19/66	at Temple	Dave Cranmer	14	106	62-20	10/9/04	at Central Michigan	Steve Sanders	6	107	38-14
1017/40 at Tokodo	10/1/66			29	139	13-0	10/2/04					
1977/96 ar Tickelo	10/30/65	Miami	Stew Williams	20	101	7-23						
19/21/63 Daries June Section June Section June Section June Section June Section June	10/17/64	at Toledo	Tony Trent	8	143	31-14				8		
	, ,	at Toledo	Stew Williams	16		31-14				7		
11/18/16 a Southera Illinous							10/25/03					
10/14/06 Tokedo							40/44/02					
11/19/10 a Teas Western												
10/25/60 Series							1					
19/24/00 Marshall							9/6/03					
11/15/88	, ,						8/28/03					
11/16/18 Discovered												
10/18/88 a Tokedo												
10/4/58												
19/27/58 Lackboure Air Force Base												
10/19/57 Tokabo												
10/13/56												
19/13/56 at Baldwis-Wallac.	, ,											
10/13/56 at Raldwin Wallace												
9/22/56 at Western Michigan												
19/22/56												
11/12/55 a Chio												
19/21/55 Tokedo										7	119	33-30 (ot)
10/11/55 Western Michigan							10/16/99	at Akron	Kurt Gerling	9	183	25-55
19/17/55 Defance							10/16/99			7	105	25-55
11/18/52 Ohin.	9/17/55			11	129	40-0	10/9/99	Miami	Robert Redd	6	115	31-45
11/18/52 Youngstown Sate.	10/30/54	at Kent	Jim Bryan	17	117	25-28	10/2/99	Toledo	Robert Redd	8	128	34-23
11/1/52 at Kent	11/15/52	Ohio	Fred Durig	22	125	14-33	9/25/99	at Kent	Robert Redd	8	126	27-41
101/152 at Bradley	11/8/52	Youngstown State	Fred Durig	22	127	50-0	11/7/98	Akron	Robert Redd	3	131	58-21
10/4/52 ar Ohio Wesleyan	11/1/52	at Kent	Roger McKenzie	11	130	44-21	10/3/98	Ohio	Kurt Gerling	5	126	35-7
9/20/52 Central Michigan	10/11/52	at Bradley	Fred Durig	36	141	21-14						
11/17/51 at Bradley	10/4/52	at Ohio Wesleyan	Fred Durig	13	121	45-0						
11/10/51 at Youngstown State	9/20/52			21	113	20-7						
11/3/51 Kent	11/17/51	at Bradley	Fred Durig	29	206	20-6						
10/22/51 Toledo		at Youngstown State	Fred Durig	20								
107/20/51 at Balkvin-Wallace								0				
10/6/51 Mount Union			0									
9/29/51 at Miami												
9/72/51 Ohio Wesleyan												
11/4/50 at Kent. Richard Pont 23 106 6-19 10/16/93 Akron. Ronnie Redd 6 147 49-7 10/21/50 Baldwin-Wallace Richard Pont 24 152 34-34 10/2/93 Toledo. Ronnie Redd 5 130 17-10 10/7/50 Bradley. Norb Cowan 21 136 20-14 9/19/93 at Virginia Tech Rameir Martin 7 132 16-33 10/7/50 Bradley. Richard Pont 13 118 20-14 9/19/93 at Virginia Tech Rameir Martin 7 132 16-33 10/7/50 Bradley. Richard Pont 13 118 20-14 9/19/92 Wisconsin Mark Szlachcic 8 114 18-39 11/5/49 at John Carroll. Jack Woodland 32 154 27-6 9/3/92 Western Michigan Mark Szlachcic 9 106 29-19 10/29/49 at John Carroll. Jack Woodland 16 113 21-34 11/16/91 at Fall State. Mark Szlachcic 5 130 14-13 10/16/49 At Worris Harvey. Jack Woodland 15 135 19-7 10/19/91 Toledo. Mark Szlachcic 9 150 35-7 11/15/47 Norrhern Iowa Jack Woodland 15 135 19-7 10/19/91 Toledo. Mark Szlachcic 7 125 24-21 11/4/41 at Kent. Eddie Wellner 20 108 12-6 11/18/89 at Tulsa Ronald Heard 9 138 10-45 10/25/41 Heidelberg. Eddie Wellner 12 108 39-6 11/11/89 at Western Michigan Reggie Thornton 5 118 31-30 11/17/90 at Wirginia Tech Mark Szlachcic 7 10/25/41 Heidelberg. Freddie Barnes 10 107 34-40 9/23/89 Central Michigan Reggie Thornton 7 101 13-17 10/28/89 10/28/89 Akron. Ronald Heard 5 115 24-38 11/24/69 at Buston College. Grory Partridge 14 161 21-31 11/4/87 at Eastern Michigan Reggie Thornton 7 101 13-17 10/29/20 Akron Corey Partridge 14 161 21-31 11/4/87 at Eastern Michigan Reggie Thornton 7 152 19-45 10/22/05 Western Michigan Grego Mehan 4 1												
10/21/50 Baldwin-Wallace												
10/7/50 Bradley												
10/7/50 Bradley	, ,											
11/5/49 Kent												
10/29/49 at John Carroll												
10/22/49 at Baldwin-Wallace								0				
10/16/48 Morris Harvey												
11/15/47			2									
11/8/41 at Wittenberg												
11/1/41												
10/25/41 Heidelberg												
11/4/89												
100-YARD RECEIVERS	10/25/11	1 readers erg.			100	5, 0						
10/7/89 at Ohio Ronald Heard 6 128 31-28	100	VADO DEC	TIMED	C				at Miami	Reggie Thornton	7	101	
11/21/08 vs. Buffalo Freddie Barnes 10 107 34-40 9/23/89 Central Michigan Reggie Thornton 10 132 24-20	100-	IAKD KEC	LIVER	3						6	128	31-28
11/17/07 at Buffalo	Date	Opponent	Player	Rec	Yds	Score	9/30/89	Akron	Ronald Heard	5	115	24-38
11/17/07 at Buffalo Freddie Barnes 10 113 31-17 9/9/89 at East Carolina Ronald Heard 9 103 6-41 10/6/07 at Boston College Freddie Barnes 8 112 24-55 10/8/88 Ohio Ronald Heard 4 144 42-0 10/6/07 at Boston College Corey Partridge 12 100 24-55 10/8/88 Ohio Reggie Thornton 6 104 42-0 11/21/06 at Toledo Corey Partridge 14 161 21-31 11/14/87 at Eastern Michigan Reggie Thornton 11 130 18-38 11/21/06 at Akron Corey Partridge 10 107 28-35 11/7/87 Kent Ronald Heard 4 114 30-20 10/22/05 Western Michigan Charles Sharon 8 129 14-45 9/19/87 at Ball State Ronald Heard 5 131 24-0 10/8/05 Ohio Charles Sharon 10 185				10	107	34-40		Central Michigan	Reggie Thornton	10	132	24-20
10/6/07 at Boston College. Corey Partridge 12 100 24-55 10/8/88 Ohio. Reggie Thornton 6 104 42-0 11/21/06 at Toledo. Corey Partridge 10 10 28-35 11/14/87 at Eastern Michigan Reggie Thornton 11 130 18-38 11/4/06 at Akron. Corey Partridge 10 107 28-35 11/7/87 Kent. Ronald Heard 4 114 30-20 10/22/05 Western Michigan Charles Sharon 8 129 14-45 9/19/87 at Ball State Reggie Thornton 7 152 19-45 10/8/05 Ohio. Charles Sharon 10 185 38-14 9/5/87 at Penn State Reggie Thornton 7 152 19-45 10/1/05 Temple. Steve Sanders 5 108 70-7 11/23/85 at Ohio. Stan Hunter 10 175 38-17 9/10/05 at Ball State Charles Sharon 9 121				10	113	31-17	9/9/89	at East Carolina	Ronald Heard	9	103	6-41
11/21/06 at Toledo Corey Partridge 14 161 21-31 11/4/87 at Eastern Michigan Reggie Thornton 11 130 18-38 11/4/06 at Akron Corey Partridge 10 107 28-35 11/7/87 Kent Ronald Heard 4 114 30-20 10/22/05 Western Michigan Charles Sharon 8 129 14-45 9/19/87 at Ball State Ronald Heard 5 131 24-0 10/8/05 Ohio Charles Sharon 10 185 38-14 9/5/87 at Penn State Reggie Thornton 7 152 19-45 10/1/05 Temple Steve Sanders 5 108 70-7 11/23/85 at Ohio Stan Hunter 10 175 38-17 9/10/05 at Ball State Charles Sharon 9 121 40-31 11/23/85 at Ohio Stan Hunter 10 175 38-17 - Steve Sanders 7 118 40-31 10/12/85							10/8/88	Ohio	Ronald Heard	4	144	42-0
11/4/06 at Akron Corey Partridge 10 107 28-35 11/7/87 Kent Ronald Heard 4 114 30-20 10/22/05 Western Michigan Charles Sharon 8 129 14-45 9/19/87 at Ball State Ronald Heard 5 131 24-0 10/8/05 Ohio Charles Sharon 10 185 38-14 9/5/87 at Penn State Reggie Thornton 7 152 19-45 10/1/05 Temple Steve Sanders 5 108 70-7 11/23/85 at Ohio Stan Hunter 10 175 38-17 9/10/05 at Ball State Charles Sharon 9 121 40-31 11/23/85 at Ohio Joe Boxley 8 151 38-17 9/3/05 at Wisconsin Corey Partridge 8 160 42-56 10/5/85 at Western Michigan Stan Hunter 4 111 42-24 9/3/05 at Wisconsin Corey Partridge 8 160 42-56												
10/22/05 Western Michigan Charles Sharon 8 129 14-45 9/19/87 at Ball State Ronald Heard 5 131 24-0 10/8/05 Ohio Charles Sharon 10 185 38-14 9/5/87 at Penn State Reggie Thornton 7 152 19-45 10/1/05 Temple Steve Sanders 5 108 70-7 11/23/85 at Ohio Stan Hunter 10 175 38-17 9/10/05 at Ball State Charles Sharon 9 121 40-31 11/23/85 at Ohio Joe Boxley 8 151 38-17 9/3/05 at Wisconsin Corey Partridge 8 160 42-56 10/5/85 at Western Michigan Stan Hunter 4 111 42-24 9/3/05 at Wisconsin Corey Partridge 8 160 42-56 10/5/85 at Western Michigan Stan Hunter 7 102 31-6												
10/8/05 Ohio												
10/1/05 Temple Steve Sanders 5 108 70-7 11/23/85 at Ohio Stan Hunter 10 175 38-17 9/10/05 at Ball State Charles Sharon 9 121 40-31 11/23/85 at Ohio Joe Boxley 8 151 38-17 Steve Sanders 7 118 40-31 10/12/85 at Eastern Michigan Greg Meehan 4 111 42-24 9/3/05 at Wisconsin Corey Partridge 8 160 42-56 10/5/85 at Western Michigan Stan Hunter 8 118 48-7 Steve Sanders 6 127 42-56 9/7/85 at Ball State Stan Hunter 7 102 31-6							, ,					
9/10/05 at Ball State Charles Sharon 9 121 40-31 11/23/85 at Ohio Joe Boxley 8 151 38-17 Steve Sanders 7 118 40-31 10/12/85 at Eastern Michigan Greg Meehan 4 111 42-24 9/3/05 at Wisconsin Corey Partridge 8 160 42-56 10/5/85 at Western Michigan Stan Hunter 8 118 48-7 Steve Sanders 6 127 42-56 9/7/85 at Ball State Stan Hunter 7 102 31-6												
Steve Sanders 7 118 40-31 10/12/85 at Eastern Michigan Greg Meehan 4 111 42-24												
9/3/05 at Wisconsin	9/10/05											
Steve Sanders 6 127 42-56 9/7/85 at Ball StateStan Hunter 7 102 31-6	0 /2 /05											
	9/3/05											
Stan Hunter 9 103 27-10												
			Charies sharon	O	110	74-30	11/1//84	at Netit	san Hunter	y	103	∠/-10



RECORD BOOK • MILESTONES

10/20/84	Northern Illinois	Stan Hunter	7	119	28-6
9/22/84	at Miami	Joe Boxley	8	115	41-10
9/8/84	Richmond	Joe Boxley	7	143	55-28
11/19/83	Kent	Stan Hunter	7	121	38-3
11/5/83	Ball State	Stan Hunter	6	174	45-30
10/29/83	Central Michigan	Mark Dowdell	13	175	15-14
10/15/83	at Western Michigan	Stan Hunter	5	104	23-20
10/1/83	at Eastern Michigan	Stan Hunter	10	148	26-21
9/17/83	at Brigham Young	Stan Hunter	9	171	28-63
9/10/83	at Fresno State	Andre Jackson	9	107	35-27
11/25/82	at North Carolina	Shawn Potts	9	115	14-33
11/13/82	Eastern Michigan	Shawn Potts	7	107	24-7
10/9/82	at Miami	Greg Taylor	10	122	12-17
10/9/82	at Miami	Shawn Potts	8	106	12-17
9/4/82	Ohio	Shawn Potts	6	120	40-0
9/19/81	at Ohio	Shawn Potts	7	138	21-23
10/6/79	Toledo	Dan Shetler	5	101	17-23
11/20/76	at Tennessee-Chattanooga	Ieff Groth	5	120	29-49
10/23/76	at Miami	Jeff Groth	9	125	7-9
10/16/76	Kent	Jeff Groth	5	113	17-13
9/25/76	San Diego State	Dave Dudlev	4	120	15-27
10/6/73	Toledo		5	103	49-35
11/13/71	Xavier	Rick Newman	7	128	27-42
10/31/70	Marshall	Bill Pittman	11	151	26-24
11/22/69	Northern Illinois	Bob Zimpfer	3	100	38-23
11/15/69	at West Texas State	1	11	164	12-28
10/4/69	Western Michigan	1	9	123	21-10
11/2/68	Marshall	1	7	101	54-28
10/26/68	at Miami	1	6	103	7-31
10/19/68	Kent	2	6	103	30-7
9/28/68	Dayton	Bob Zimofer	8	102	20-14
11/12/66	Ohio	1	11	121	28-0
11/25/67	at Cal State Los Angeles		2	101	42-27
10/8/66	at Western Michigan		4	103	14-16
, -, -,		Jones		- 55	- 1 10

300-YARD PASSERS

500		ILCOLLIC		
Date	Орр	Player	Cp-Att-Yds	Score
9/22/07	vs. Temple	Tyler Sheehan	30-47-351	48-35
9/1/07	at Minnesota	Tyler Sheehan	34-51-388	32-31
10/8/05	Ohio	Omar Jacobs	26-41-381	38-14
10/1/05	Temple	Omar Jacobs	26-30-326	70-7
9/10/05	at Ball State	Omar Jacobs	27-43-428	40-31
9/3/05	at Wisconsin	Omar Jacobs	30-51-458	42-50
12/22/04	Memphis	Omar Jacobs	26-44-365	52-35
11/23/04	at Toledo	Omar Jacobs	60-36-415	41-49
11/13/04	Marshall	Omar Jacobs	24-37-389	56-35
11/6/04	Western Michigan	Omar Jacobs	17-20-300	52-0
10/30/04	Eastern Michigan	Omar Jacobs	30-44-333	41-20
10/23/04	at Ohio	Omar Jacobs	28-44-389	41-10
10/9/04	at C. Michigan	Omar Jacobs	31-42-387	38-14
10/2/04	at Temple	Omar Jacobs	21-26-367	70-10
12/26/03	Northwestern	Josh Harris	50-38-386	28-24
11/15/03	Kent State	Josh Harris	35-24-324	42-33
10/25/03	Northern Illinois	Josh Harris	43-27-438	34-18
9/20/03	at Ohio State	Josh Harris	33-54-326	17-24
9/6/03	at Purdue	Josh Harris	22-40-357	27-20
9/14/02	Missouri	Josh Harris	16-31-311	51-28
11/17/01	at Northwestern	Josh Harris	30-37-402	43-42
10/2/99	Toledo	Andy Sahm	20-30-302	34-23
11/5/94	at Kent	Ryan Henry	22-39-370	22-10
10/22/94	Ball State	Ryan Henry	17-30-340	59-30
11/7/92	at Kent	Erik White	24-45-312	28-22
9/28/91	at Navy	Erik White	28-41-307	22-19
11/4/89	Kent	Rich Dackin	23-38-376	51-28
10/14/89	Toledo	Rich Dackin	24-40-303	27-23
9/30/89	Akron	Rich Dackin	28-53-318	24-38
9/23/89	Central Michigan	Rich Dackin	25-39-301	24-20
11/14/87	at Eastern Michigan	Rich Dackin	34-56-340	18-38
11/7/87	Kent	Rich Dackin	23-32-349	30-20
11/23/85	at Ohio	Brian McClure	31-49-479	38-17
10/12/85	at Eastern Michigan	Brian McClure	22-37-320	42-24
9/14/85	at Kentucky	Brian McClure	30-48-309	30-20
10/20/84	Northern Illinois	Brian McClure	28-39-385	28-0
10/13/84	Western Michigan	Brian McClure	29-38-347	34-7
9/22/84	at Miami	Brian McClure	27-40-302	41-10

11/5/83	Ball State	Brian McClure	28-39-338	45-20
10/29/83	Central Michigan	Brian McClure	34-51-407	15-14
10/15/83	at Western Michigan	Brian McClure	28-48-312	23-20
10/1/83	at Eastern Michigan	Brian McClure	37-51-427	26-21
9/17/83	at Brigham Young	Brian McClure	30-46-362	28-63
10/9/82	at Miami	Brian McClure	29-41-312	12-17

CADEED 1 000 VADD DIJELLEI	00
CAREER 1,000-YARD RUSHEI	13
1. Dave Preston (73-76)	3.423
2. Paul Miles (71-73)	3,239
3. P.J. Pope (02-05)	3,238
4. Fred Durig (50-52)	2,564
5. Josh Harris (00-03)	2,473
6. Bryant Jones (80-82)	
7. LeRoy Smith (89-92)	
8. Joe Alls (99-02)	2,137
9. Zeb Jackson (90-93)	2,044
10. Courtney Davis (93-96)	2,011
11. Bernard White (84-85)	1,985
12. Dan Saleet (74-77)	
13. Keylan Cates (94-96)	
14. Jack Woodland (47-49)	
25. Anthony Turner (05-07)	1,569
16. Stew Williams (64-66)	
17. Vic DeOrio (55-57)	
18. Phil Polak (71-73)	
19. Chris Bullock (06-PR)	
20 Godfrey Lewis (98-02)	
21. Bob Ramlow (56-58)	
22. Jay Cunningham (62-64)	
23. Dave Windatt (77-80)	
24. Don Lisbon (60-62)	
25. John Gibson (98-01)	
26. Mike Otten (79-82)	
27. B.J. Lane (02-05)	
28. Jeff Davis (84-87)	
28. Mike Wright (76-79)	
29. Rich Pont (49-51)	
30. Chris Bullock (06-07)	
31. Jack Giroux (54-56)	1.046
32. Jerry Fields (69-71)	1.027
	,
CADEED 1000 VADD DECEIVE	DC
CAREER 1,000-YARD RECEIVE	'US
1. Charles Sharon (02-05)	3,450
2. Robert Redd (98-02)	
3. Stan Hunter (82-85)	2,679
4. Ronald Heard (86-89)	2,491
5. Mark Szlachcic (89-92)	
6. Cole Magner (01-04)	2,385
7. Steve Sanders (02-05)	2,324
8. leff Groth (75-78)	2.268
9. Reggie Thornton (86-89)	2,231
10. Ronnie Redd (91-94)	2,196
11. Kurt Gerling (98-01)	
12. Corey Partridge (05-08)	1,990
13. Shawn Potts (79-82)	
14. Ed Jones (66-68)	1,615
15. David Bautista (00-01)	
16. Rameir Martin (91-94)	
17. Freddie Barnes (06-PR)	1,520
18. Mark Dowdell (81-84)	1,422
19. Bob Zimpfer (67-69)	1.412
20. James Hawkins (01-04)	1,483
21. Dan Shetler (77-80)	1,349
22. Jim Ladd (51-53)	1,341
23. Damron Hamilton (96-97)	1,242
24. Kyle Hockman (87-89)	1,210
25. Greg Meehan (83-85)	1,120
26. P.J. Pope (02-05)	1.148
27. Jack Hecker (53-55)	1,081
28. Joe Boxley (84-85)	1,061



1919			1925			1930			1936
Coach: John Stitt						Coach: Warren E. Steller			
Captain: Dale Treece			Coach: Warren E. Steller			Captain: Chet Chapman			Coach: Harry Ockerman
10/3 Toledo	L	0-6	Captain: Harry Crawford			9/27 Hope	W	19-0	Captain: James Inman
10/18 at Defiance	L	0-12	10/3 at Otterbein	Т	0-0	10/4 at Baldwin-Wallace	W	7-6	9/26 at Western Reserve L 0-40
10/22 Michigan Normal	L	0-10	10/10 Michigan Normal	L	0-14	10/11 at Bluffton	W	13-6	10/3 at Capital T 7-7
Record: 0-3			10/16 Capital	Τ	0-0	10/18 Defiance	W	13-6	10/10 Michigan Normal W 6-0
Points: 0, Opposition 28			10/24 at Findlay	Т	0-0	10/25 at Findlay	T	6-6	10/17 at Wittenberg W 13-0
4000			10/31 at Defiance	W	2-0	11/1 Toledo	T	0-0	10/24 Kent State L 0-6
1920			11/7 Bluffton	W	6-0	11/8 Albion	W	30-7	10/31 at Hiram W 13-0
Coach: Walter Jean			11/20 Ashland	W	26-14	11/15 at Detroit CC (Wayne)	W	19-7	11/7 at Ashland W 20-0
Captain: Charles Clucas			Record: 3-1-3			Record: 6-0-2	vv	1)-/	11/14 Ohio Northern T 7-7 11/20 Heidelberg T 0-0
10/5 at Findlay		6-10	Points: 34, Opposition 28			Points: 107, Opposition 38			,
10/12 at Michigan Normal	L	0-74	1926			, 11			Record: 4-2-3 Points: 66, Opposition 60
10/16 Heidelberg	L					1931			Points: 66, Opposition 60
10/23 Defiance		28-46	Coach: Warren E. Steller			Coach: Warren E. Steller			1937
11/6 at Kent State	W	7-0	Captain: Hayden Olds	т	0.44	Captain: Cliff Stevenson			Coach: Harry Ockerman
Record: 1-4			9/25 at Dayton	L W	0-41	9/26 at Baldwin-Wallace	Т	0-0	Captain: John Cheetwood
Points: 41, Opposition 138			10/2 at Bluffton 10/9 Cedarville	W	14-0 25-0	10/3 Mt. Union	W	6-0	9/25 Hiram W 12-0
1001			l · · · ·	L	6-7	10/10 at Western Reserve	Т	0-0	10/2 at Baldwin-Wallace L 0-21
1921				W	13-0	10/17 Detroit CC (Wayne)	W	13-0	10/9 at Michigan Normal L 0-25
Coach: Earl C. Krieger			10/30 Central Michigan 11/6 Defiance	W	30-7	10/24 Bluffton	Τ	0-0	10/16 Capital W 12-0
Captain: Franklin (Gus) Skibbie			l · · · ·	L	0-15	10/31 at Defiance	L	0-15	10/23 Ohio Northern L 7-9
10/1 Kent State	Т	0-0	11/11 at Capital 11/20 at Detroit CC (Wayne)	Т	0-13	11/7 Findlay	Τ	6-6	10/30 at Kent State T 13-13
10/7 at Defiance	W	7-0	Record: 4-3-1	1	0-0	11/14 Central Michigan	W	6-0	11/6 Wittenberg L 0-12
10/15 Findlay		151-0	Points: 88, Opposition 70			Record: 3-1-4			11/11 at Heidelberg W 12-0
10/21 at Ashland	L	0-27	Tollits. 66, Opposition 70			Points: 31, Opposition 21			Record: 3-4-1
10/29 at Toledo	W	20-7	1927						Points: 56, Opposition 80
Record: 3-1-1			Coach: Warren E. Steller			1932			
Points: 178, Opposition 34			Captain: Ora Knecht			Coach: Warren E. Steller			1938
1922			9/24 at Otterbein	Т	0-0	Captain: Willard Schaller			Coach: Harry Ockerman
			10/1 Ohio Northern	W	6-2	9/24 Baldwin-Wallace	L	0-24	Captain: Wayne Stewart
Coach: Allen Snyder			10/15 at Kent State	W	13-0	10/1 at Mt. Union	W	7-6	9/24 at Capital T 0-0
Captain: Orville Raberding	т	0.27	10/22 Detroit CC (Wayne)	W	6-0	10/14 at Bluffton	L	0-14	9/30 at John Carroll L 0-20
9/30 at Ohio Northern		0-27	10/29 at Findlay	W	6-0	10/22 Defiance	W	14-7	10/8 Ashland W 50-0
10/7 Adrian	L W	0-7	11/11 at Defiance	W	15-0	10/29 at Hiram	Т	0-0	10/15 Wittenberg W 7-0
10/14 at Findlay 10/19 Defiance	W	26-0 22-0	11/19 Bluffton	L	6-12	11/5 Toledo	W	12-6	10/22 at Ohio Northern T 0-0
10/28 at Huntington	W	38-6	Record: 5-1-1			11/12 Ohio Northern	L	0-20	10/29 Michigan Normal T 7-7
11/4 Toledo	T	6-6	Points: 52, Opposition 14			Record: 3-3-1			11/5 Kent State L 3-7
11/4 roledo 11/11 at Kent State	W	6-0				Points: 33, Opposition 77			11/12 at Hiram W 28-7
Record: 4-2-1	w	0-0	1928			1022			Record: 3-2-3
Points: 98, Opposition 46			Coach: Warren E. Steller			1933			Points: 95, Opposition 41
1 oliits. 90, Opposition 40			Captain: Harry Gwynn			Coach: Warren E. Steller			4000
1923			9/29 at Ohio Northern	W	7-0	Captain: Henry Fearnside			1939
Coach: R. B. McCandless			10/13 at Bluffton	W	6-0	9/30 Mt. Union	L	6-7	Coach: Harry Ockerman
Captain: Robert A. Younkin			10/20 Toledo	W	14-0	10/7 Bluffton	W	19-0	Captain: Edward Siminski
9/29 Ohio Northern	T	0-46	11/3 Defiance	T	12-12	10/14 at Baldwin-Wallace	L	6-58	9/30 Bluffton W 35-0
10/6 at Heidelberg		12-13	11/10 at Detroit CC (Wayne)	W	20-0	10/21 at Ohio Northern	W	6-0	10/7 Wayne W 9-0
10/13 Bluffton	W		11/19 Findlay	W	19-0	10/27 at Toledo	L	7-26	10/14 Capital L 6-7
10/19 Findlay	W		11/26 Kent State	Т	6-6	11/4 Capital	T T	0-0	10/21 Otterbein W 26-6
10/27 at Toledo	L	0-27	Record: 5-0-2			11/10 Hiram	1	0-0	10/28 at Wittenberg W 19-13
11/3 at Defiance	L		Points: 84, Opposition 18			Record: 2-3-2			11/4 at Kent State W 34-0
11/10 Ashland	W	10-0	1000			Points: 44, Opposition 91			11/11 at Findlay T 7-7
11/24 at Baldwin-Wallace	L	0-25	1929			1934			11/18 at Michigan Normal W 23-13
Record: 3-5			Coach: Warren E. Steller			Coach: Warren E. Steller			Record: 6-1-1
Points: 68, Opposition 131			Captain: Harold Treece			Captain: Robert Lewis			Points: 159, Opposition 46
1001			9/28 Baldwin-Wallace	L	0-18	9/29 at Mt. Union	L	0-12	1940
1924			10/11 at Michigan Normal	L	7-34	10/6 Otterbein	W	20-7	_r
Coach: Warren E. Steller			10/18 Findlay	W	23-0	10/0 Otterbein 10/13 Kent State	T	0-0	Coach: Harry Ockerman
Captain: Ralph Castner			10/26 at Toledo	T	0-0	10/20 at Hiram	Ĺ	3-13	Captain: Steve Brudzinski 10/5 Wittenberg L 0-14
10/11 at Capital	L		11/2 at Defiance	W	6-0	10/27 at Capital	W	13-0	10/5 Wittenberg L 0-14 10/11 at Findlay W 14-7
10/18 at Ashland	W	13-6	11/9 Bluffton	W	15-0	11/3 Toledo	L	0-22	10/19 Michigan Normal W 15-0
10/25 at Toledo	L	7-12	11/16 Detroit CC (Wayne)	W	25-2	11/10 Ohio Northern	T	0-0	10/26 at Capital T 7-7
10/31 at Central Michigan		0-21	Record: 4-2-1			Record: 2-3-2			1 10/20 at Capital 1 /-/
	L		II						11/2 Kent State I 0-13
11/8 Defiance	L L	0-15	Points: 76, Opposition 54			Points: 36, Opposition 54			11/2 Kent State L 0-13
11/15 at Bluffton	L L W	0-15 6-0	II			Points: 36, Opposition 54			11/9 at Wooster W 26-14
11/15 at Bluffton 11/24 Cedarville	L L	0-15	II			Points: 36, Opposition 54 1935			11/9 at Wooster W 26-14 11/16 at Eastern Kentucky L 0-48
11/15 at Bluffton 11/24 Cedarville Record: 3-4	L L W	0-15 6-0	II						11/9 at Wooster W 26-14
11/15 at Bluffton 11/24 Cedarville	L L W	0-15 6-0	II			1935 Coach: Harry Ockerman Captain: Jim Greetham			11/9 at Wooster W 26-14 11/16 at Eastern Kentucky L 0-48 11/21 at Wayne L 0-19 Record: 3-4-1 L 0-19
11/15 at Bluffton 11/24 Cedarville Record: 3-4	L L W	0-15 6-0	II			1935 Coach: Harry Ockerman Captain: Jim Greetham 10/5 Capital	L	0-12	11/9 at Wooster W 26-14 11/16 at Eastern Kentucky L 0-48 11/21 at Wayne L 0-19
11/15 at Bluffton 11/24 Cedarville Record: 3-4	L L W	0-15 6-0	II			1935 Coach: Harry Ockerman Captain: Jim Greetham 10/5 Capital 10/12 Baldwin-Wallace	L	0-41	11/9 at Wooster W 26-14 11/16 at Eastern Kentucky L 0-48 11/21 at Wayne L 0-19 Record: 3-4-1
11/15 at Bluffton 11/24 Cedarville Record: 3-4	L L W	0-15 6-0	II			1935 Coach: Harry Ockerman Captain: Jim Greetham 10/5 Capital 10/12 Baldwin-Wallace 10/19 at Ohio Northern	L L	0-41 0-54	11/9 at Wooster W 26-14 11/16 at Eastern Kentucky L 0-48 11/21 at Wayne L 0-19 Record: 3-4-1 L 0-19
11/15 at Bluffton 11/24 Cedarville Record: 3-4	L L W	0-15 6-0	II			1935 Coach: Harry Ockerman Captain: Jim Greetham 10/5 Capital 10/12 Baldwin-Wallace 10/19 at Ohio Northern 10/26 at Kent State	L L L	0-41 0-54 0-45	11/9 at Wooster W 26-14 11/16 at Eastern Kentucky L 0-48 11/21 at Wayne L 0-19 Record: 3-4-1 L 0-19
11/15 at Bluffton 11/24 Cedarville Record: 3-4	L L W	0-15 6-0	II			1935 Coach: Harry Ockerman Captain: Jim Greetham 10/5 Capital 10/12 Baldwin-Wallace 10/19 at Ohio Northern 10/26 at Kent State 11/2 at Toledo	L L L L	0-41 0-54 0-45 0-63	11/9 at Wooster W 26-14 11/16 at Eastern Kentucky L 0-48 11/21 at Wayne L 0-19 Record: 3-4-1 L 0-19
11/15 at Bluffton 11/24 Cedarville Record: 3-4	L L W	0-15 6-0	II			1935 Coach: Harry Ockerman Captain: Jim Greetham 10/5 Capital 10/12 Baldwin-Wallace 10/19 at Ohio Northern 10/26 at Kent State 11/2 at Toledo 11/9 Marietta	L L L L	0-41 0-54 0-45 0-63 0-31	11/9 at Wooster W 26-14 11/16 at Eastern Kentucky L 0-48 11/21 at Wayne L 0-19 Record: 3-4-1 L 0-19
11/15 at Bluffton 11/24 Cedarville Record: 3-4	L L W	0-15 6-0	II			1935 Coach: Harry Ockerman Captain: Jim Greetham 10/5 Capital 10/12 Baldwin-Wallace 10/19 at Ohio Northern 10/26 at Kent State 11/2 at Toledo 11/9 Marietta 10/16 Hiram	L L L L	0-41 0-54 0-45 0-63	11/9 at Wooster W 26-14 11/16 at Eastern Kentucky L 0-48 11/21 at Wayne L 0-19 Record: 3-4-1 L 0-19
11/15 at Bluffton 11/24 Cedarville Record: 3-4	L L W	0-15 6-0	II			1935 Coach: Harry Ockerman Captain: Jim Greetham 10/5 Capital 10/12 Baldwin-Wallace 10/19 at Ohio Northern 10/26 at Kent State 11/2 at Toledo 11/9 Marietta	L L L L	0-41 0-54 0-45 0-63 0-31	11/9 at Wooster W 26-14 11/16 at Eastern Kentucky L 0-48 11/21 at Wayne L 0-19 Record: 3-4-1



1941	1946	1951	1956
Coach: Robert H. Whittaker	Coach: Robert H. Whittaker	Coach: Robert H. Whittaker	Coach: Doyt L. Perry
Captain: Edward Wellner	Captains: Wayne Bordner, Stanley Yoder	Captains: Ollie Glass, Eugene Aldridge	Captains: Jack Giroux, Harold Peek
9/27 Wooster T 14-14	9/28 at Central Michigan L 0-7	9/22 Ohio Wesleyan W 23-13	9/15 Defiance W 73-0
10/3 at Akron L 0-8	10/5 Ball State W 13-0 10/12 Miami L 0-6	9/29 at Miami L 7-46 10/6 Mt. Union L 13-26	9/22 Kent State W 17-0 9/29 at Western Mich. W 27-13
10/11 at Miami W 9-0 10/18 at Michigan Normal W 20-6	10/12 Miami L 0-6 10/19 at Kent State W 13-0	10/6 Mt. Union L 13-26 10/13 at Ohio University L 7-28	10/6 at Drake W 46-7
10/18 at Michigan Normal W 20-6 10/25 Heidelberg W 39-6	10/25 at Canisius W 13-7	10/20 at Baldwin-Wallace W 27-20	10/13 at Baldwin-Wallace W 32-21
11/1 at Kent State W 12-6	11/2 Oberlin W 14-0	10/27 Toledo L 6-12	10/20 at Toledo W 34-12
11/8 at Wittenberg W 13-0	11/9 at St. Bonaventure L 9-13	11/3 Kent State T 27-27	10/27 Marshall W 34-12
11/15 Findlay W 47-0	11/16 Xavier W 33-6	11/10 at Youngstown W 20-0	11/3 Miami T 7-7
11/20 Wayne W 19-0	Record: 5-3	11/17 at Bradley W 20-6	11/10 Ohio University W 41-27
Record: 7-1-1	Points: 95, Opposition 39	Record: 4-4-1 Points: 150, Opposition 178	Record: 8-0-1 Points: 311, Opposition 99
Points: 173, Opposition 40	1947		, 11
1942	Coach: Robert H. Whittaker	1952	1957
Coach: Robert H. Whittaker	Captains: Wayne Bloker, James Knierim	Coach: Robert H. Whittaker	Coach: Doyt L. Perry
Captain: Ralph Quesinberry	9/20 at Xavier L 0-2	Captain: Darrell Clay	Captain: Tim Murnen
9/26 Miami Naval W 39-0	9/27 Central Michigan W 20-19	9/20 Central Michigan W 20-7	9/21 Baldwin-Wallace W 60-7
10/3 at Ohio Wesleyan L 14-15 10/10 at Ball State W 26-14	10/4 at Dayton L 13-20 10/11 at Miami L 19-33	9/27 Miami L 7-42 10/4 at Ohio Wesleyan W 45-0	9/28 at Xavier W 16-0 10/5 at Delaware W 7-0
10/10 at Ball State W 20-14 10/17 at Wayne W 20-6	10/18 Ohio University W 2-0	10/11 at Bradley W 21-14	10/12 Western Michigan T 14-14
10/24 Miami W 7-6	10/25 Kent State W 21-18	10/18 Baldwin-Wallace W 27-19	10/19 Toledo W 29-0
10/31 Kent State L 0-7	11/1 Findlay W 26-9	10/25 at Toledo W 29-19	10/26 at Kent State W 13-7
11/7 Wittenberg W 10-0	11/8 at St. Bonaventure L 14-21	11/1 at Kent State W 44-21	11/2 Miami L 7-13
11/13 at Findlay T 0-0	11/15 Northern Iowa W 19-7	11/8 Youngstown W 50-0	11/9 at Ohio University T 7-7
11/21 Grosse Isle Navy W 19-7	11/22 at William & Mary L 0-20 Record: 5-5	11/15 Ohio University L 14-33 Record: 7-2	11/16 at Marshall W 14-7 Record: 6-1-2
Record: 6-2-1 Points: 135, Opposition 55	Points: 134, Opposition 149	Points: 257, Opposition 155	Points: 167, Opposition 55
			* **
1943	1948	1953	1958
Coach: Robert H. Whittaker	Coach: Robert H. Whittaker	Coach: Robert H. Whittaker	Coach: Doyt L. Perry
Captain: Wayne Bordner	Captain: Vern Dunham	Captain: James Ladd	Captain: Ray Reese
9/18 Ohio Wesleyan W 18-7 9/25 at Xavier W 40-0	9/25 at Ohio University W 13-7 10/2 at Central Michigan W 13-12	9/18 at Youngstown L 7-20 9/26 at Miami L 0-47	9/20 at Wichita State W 20-14 9/27 Lockbourne AFB W 27-6
9/25 at Xavier W 40-0 10/2 Central Michigan W 36-0	10/9 at Toledo W 21-6	10/2 at Temple L 0-27	10/4 at Dayton W 25-0
10/9 Patterson Field W 36-0	10/16 Morris Harvey W 48-6	10/10 Bradley W 39-13	10/11 at Western Mich. W 40-6
10/16 Bunker Hill Navy L 12-13	10/23 Baldwin-Wallace W 33-28	10/17 at Baldwin-Wallace L 27-35	10/18 at Toledo W 31-16
10/23 at Baldwin-Wallace T 7-7	10/30 at Findlay W 28-7	10/24 Toledo L 19-20	10/25 Kent State L 7-8
10/30 Alma W 24-0	11/6 at Kent State W 23-14	10/31 Kent State L 7-41	11/1 at Miami L 14-28
11/6 at Miami L 6-45	11/13 Morningside W 38-7 11/20 John Carroll T 13-13	11/7 Heidelberg L 6-27 11/14 at Ohio University L 14-22	11/8 Ohio University W 33-6 11/15 Marshall W 21-7
11/13 at Ohio Wesleyan L 20-32 Record: 5-3-1	Record: 8-0-1	Record: 1-8	Record: 7-2
Points: 194, Opposition 104	Points: 230, Opposition 100	Points: 119, Opposition 252	Points: 218, Opposition 91
	1040	1054	1959
1944	1949 Coach: Robert H. Whittaker	1954 Coach: Robert H. Whittaker	Coach: Doyt L. Perry
Coach: Robert H. Whittaker Captain: Donald Mohr	Captain: Jack Woodland	Captain: John Ladd	Captains: Robert Colburn, Robert Zimpfer
9/1 at Central Michigan W 20-19	9/24 Rider W 47-14	9/18 at Dayton W 18-0	9/26 at Marshall W 51-7
9/9 Miami+ L 7-28	10/1 Central Michigan W 20-0	9/25 Miami L 7-46	10/3 Dayton W 14-0
9/16 at Ohio Wesleyan W 13-6	10/8 at Toledo L 19-20	10/2 Waynesburg L 7-12	10/10 Western Michigan W 34-0
9/23 Baldwin-Wallace L 6-13	10/15 at Morris Harvey L 0-21	10/9 at Western Mich. L 15-20	10/17 Toledo W 51-21
9/30 Alma W 19-6	10/22 at Baldwin-Wallace L 21-34 10/28 at John Carroll L 24-38	10/16 Baldwin-Wallace W 13-0 10/23 at Toledo L 7-38	10/24 at Kent State W 25-8 10/31 Miami W 33-16
10/7 Ohio Wesleyan W 41-0 10/14 at Case W 20-18	10/28 at John Carroll	10/30 at Kent State L 25-28	11/7 at Southern Illinois W 23-14
10/21 at Bunker Hill Navy L 7-27	11/12 at Mt. Union W 35-7	11/6 Marshall L 19-26	11/14 Delaware W 30-8
Record: 5-3	11/19 Eastern Kentucky L 13-21	11/13 Ohio University L 14-26	11/21 at Ohio University W 13-9
Points: 133, Opposition 117	Record: 4-5	Record: 2-7	Record: 9-0
+played in Toledo, Ohio	Points: 206, Opposition 161	Points: 125, Opposition: 196	Points: 274, Opposition 83
1945	1950	1955	1960
Coach: Robert H. Whittaker	Coach: Robert H. Whittaker	Coach: Doyt L. Perry	Coach: Doyt L. Perry
Captain: Patrick Mulvihill	Captain: Doug Mooney	Captain: Jack Hecker	Captains: Bernie Casey, Jerry Colaner
8/31 at Alma W 15-0	9/23 at Rider T 0-0	9/17 Defiance W 40-0	9/24 Marshall W 14-7
9/7 Central Michigan W 19-6	9/30 Miami L 6-54	9/23 at Kent State T 6-6	10/1 at Miami W 21-12
9/14 at Baldwin-Wallace L 13-14	10/7 Bradley W 20-14 10/14 at Central Michigan L 0-12	10/1 Western Michigan W 35-0 10/8 John Carroll W 30-0	10/8 at Western Mich. W 14-13
9/22 at Miami L 0-26 9/29 at Ohio University W 6-0	10/14 at Central Michigan L 0-12 10/21 Baldwin-Wallace T 34-34	10/8 John Carroll W 30-0 10/15 at Baldwin-Wallace W 34-14	10/15 at Toledo W 14-3 10/22 Kent State W 28-0
10/6 at Oberlin L 0-28	10/28 at Toledo W 39-14	10/22 Toledo W 39-0	10/29 Cal Poly SLO W 50-6
10/13 Case W 26-7	11/4 at Kent State L 6-19	10/29 at Marshall W 27-26	11/5 Southern Illinois W 27-6
Record: 4-3	11/11 Youngstown W 22-7	11/5 at Miami L 0-7	11/12 Ohio University L 7-14
Points: 79, Opposition 81	11/18 at Eastern Kentucky L 7-34	11/12 at Ohio University W 13-0	11/19 at Texas Western W 21-0
	Record: 3-4-2	Record: 7-1-1	Record: 8-1
	Points: 134, Opposition 188	Points: 224, Opposition 53	Points: 196, Opponents: 61



1961			
Coach: I	Ooyt L. Perry		
Captains	Ray Kwiatkowski, Larr	y Sn	nith
9/23	at Marshall	W	40-0
9/30	Dayton	W	28-11
10/7	Western Michigan	W	21-0
10/14	Toledo	W	17-6
10/21	at Kent State	W	21-6
10/28	Miami	L	6-7
11/4	West Texas State	W	28-6
11/11	at Ohio University	W	7-6
11/18	at Southern Illinois	W	20-0
11/23	*Fresno State	L	6-36
Record: 8	3-2		
Points: 1	94, Opposition 78		
*Mercy F	Bowl (Los Angeles, CA)		

Coach: I	Ooyt L. Perry		
Captains	: Robert Fearnside, Gas	y She	erman
9/22	Marshall	W	48-6
9/29	at Dayton	W	14-7
10/6	at Western Mich.	W	10-6
10/13	at Toledo	W	28-13
10/20	Kent State	W	45-6
10/27	at Miami	Τ	24-24
11/3	at West Texas State	L	7-23
11/10	Ohio University	W	7-6
11/17	Southern Illinois	W	21-0
Record:	7-1-1		
Points: 2	04, Opposition 91		

Coach: I	Ooyt L. Perry		
Captains	: John Doyle, William V	/iolet	
9/21	Detroit	W	27-14
9/28	at Southern Illinois	W	31-6
10/5	Dayton	W	28-0
10/12	Western Michigan	W	16-7
10/19	Toledo	W	22-20
10/26	at Kent State	W	18-3
11/2	Miami	L	12-21
11/9	at Marshall	W	21-14
11/16	at Ohio University	L	0-16
11/23	Xavier	W	26-15
Record:	8-2		
Points: 2	01, Opposition 116		

Coach: Doyt L. Perry
Captains: Thomas Reicosky, Jerry Ward,
James Wisser

9/19	Southern Illinois	W	35-12
9/26	at North Texas	W	21-7
10/3	Dayton	W	35-0
10/10	at Western Mich.	W	28-8
10/17	at Toledo	W	31-14
10/24	Kent State	W	41-0
10/31	at Miami	W	21-18
11/7	Marshall	W	28-0
11/14	Ohio University	L	0-21
11/21	at Xavier	W	35-7
Record:	9-1		
Points: 2	75, Opponents 87		

Coach: Bob Gibson Captains: William Earhart, James Violet, Dwight Wallace

Dwignt	wanace		
9/18	Cal St. Los Angeles	W	21-0
9/25	at West Texas State	L	0-34
10/2	at Dayton	W	9-0
10/9	Western Michigan	W	21-17
10/16	Toledo	W	21-14
10/23	at Kent State	W	7-6
10/30	Miami	L	7-23
11/6	at Marshall	W	20-6
11/13	at Ohio University	W	17-7
Record:	7-2		
Points: 1	23, Opposition 107		

1966			
Coach: I	Bob Gibson		
Captain:	Mike Weger		
9/17	at Tampa	L	13-20
9/24	Dayton	W	13-0
10/1	at Western Mich.	L	14-16
10/8	at Toledo	W	14-13
10/15	Kent State	L	12-35
10/22	at Miami	W	17-14
10/29	Marshall	W	14-6
11/5	Ohio University	W	28-0
11/12	at Temple	W	62-20
Record:	6-3		
Points: 1	87, Opposition 124		

101							
Coach: Bob Gibson							
Captain	Captains: Chester Boyer, Dave Seiter						
9/23	Quantico Marines	W	29-0				
9/30	at Dayton	W	7-0				
10/7	Western Michigan	L	6-10				
10/14	Toledo	L	0-33				
10/21	at Kent State	W	7-6				
10/28	Miami	L	7-9				
11/4	at Marshall	W	9-7				
11/11	at Ohio University	L	7-31				
11/18	Northern Illinois	W	17-7				
11/25	at Cal St. LA	W	42-27				
Record:	Record: 6-4						
Points:	131, Opposition 130						

Coach: Don Nehlen							
Captain:	Captain: Dennis Zolciak						
9/21	Ball State	W	62-8				
9/28	Dayton	W	20-14				
10/5	at Western Mich.	W	17-10				
10/12	at Toledo	Т	0-0				
10/19	Kent State	W	30-7				
10/26	at Miami	L	7-31				
11/2	Marshall	W	54-28				
11/9	Ohio University	L	27-28				
11/16	at Northern Illinois	L	6-7				
11/23	at Xavier	W	44-14				
Record:	6-3-1						
Points: 2	267, Opposition 147						

1707							
Coach: Don Nehlen							
Captains:	Joe Green, Dave Roese	:					
9/20	Utah State	L	6-14				
9/27	at Dayton	W	27-7				
10/4	Western Michigan	W	21-10				
10/11	Toledo	L	26-27				
10/18	at Kent State	W	7-0				
10/25	Miami	W	3-0				
11/1	at Marshall	L	16-21				
11/8	at Ohio University	W	23-16				
11/15	at West Texas	L	12-28				
11/22	Northern Illinois	W	38-23				
Record: 6-4							
Points: 1'	79, Opposition 146						

1970			
Coach: I	Oon Nehlen		
Captains	: Phil Villapiano, Dave	e Finle	y, Ver
Wireman	1		
9/19	at Utah State	L	14-3
9/26	Dayton	Т	14-1
10/3	at Western Mich.	L	3-2
10/10	at Toledo	L	0-2
10/17	Kent State	W	44-
10/24	at Miami	L	3-
10/31	Marshall	W	26-2
11/7	Ohio University	L	7-3
11/14	West Texas State	L	7-2
Record:	2-6-1		
Points: 1	18, Opposition 178		

Coach: Don Nehlen

Concin 1	JOH I TOIMEH					
Captains: Don Plusquellic, Jerry Fields,						
Larry Mo	Larry Meador					
9/18	at Ohio University	W	20-19			
9/25	East Carolina	W	47-21			
10/2	Western Michigan	W	23-6			
10/9	Toledo	L	7-24			
10/16	at Kent State	W	46-33			
10/23	Miami	W	33-7			
10/30	at Marshall	L	10-12			
11/6	at Texas Arlington	W	34-17			
11/13	Xavier	L	27-42			
11/20	at Dayton	L	16-26			
Record: 6-4						
Points: 2	63, Opposition 207					

Coach: Don Nehlen						
Captains	Captains: Bill Montrie, Bill Pittman					
9/16	at Purdue	W	17-14			
9/23	at Miami	W	16-7			
9/30	at Western Mich.	Т	13-13			
10/7	at Toledo	W	19-8			
10/14	Kent State	L	10-14			
10/21	at San Diego State	L	19-35			
10/28	Marshall	W	46-7			
11/4	Ohio University	W	17-0			
11/11	Dayton	W	17-0			
11/18	at Tampa	L	22-29			
Record: 6-3-1						
Points: 184, Opposition 127						

Captains: Greg Meczka, John Villapiano			
W	41-14		
W	31-16		
W	31-20		
W	49-35		
L	7-21		
L	8-31		
W	24-21		
L	23-24		
W	31-7		
W	21-20		
	W W W W L L W		

Coach: Don Nehlen

Captains: Joe Russell, Hal Thomas				
	9/14	at East Carolina	L	6-24
	9/21	Dayton	W	41-21
	9/28	at Western Mich.	W	21-13
	10/5	at Toledo	L	19-24
	10/12	Kent State	W	26-10
	10/19	at Miami	L	10-34
	10/26	Marshall	W	28-3
	11/2	Ohio University	L	22-33
	11/9	Arkansas State	W	17-0
	11/16	at So. Mississippi	W	38-20
	11/23	at San Diego State	Т	21-21
	Record: 6	5-4-1		
	Points: 2	49, Opposition 203		

Coach: I	Oon Nehlen			
Captains: Steve Studer, Art Thompson				
9/13	at Brigham Young	W	23-21	
9/20	So. Mississippi	W	16-14	
9/27	at Dayton	W	21-14	
10/4	Western Michigan	W	28-0	
10/11	Toledo	W	34-17	
10/18	Kent State+	W	35-9	
10/25	Miami	L	17-20	
11/1	Ball State	L	20-27	
11/8	at Ohio University	W	19-17	
11/15	at Southern Illinois	W	48-6	

11/22	at Texas Arlington	L	17-21			
Record:	8-3					
Points: 278, Opposition 166						
+ played	l at Cleveland Municipa	l Stad	ium			

Coach: I	Oon Nehlen		
Captains	Greg Davidson, Dan S	Saleet	
9/11	at Syracuse	W	22-7
9/18	Eastern Michigan	W	53-12
9/25	San Diego State	L	15-27
10/2	at Western Mich.	W	31-28
10/9	at Toledo	W	29-28
10/16	Kent State	W	17-13
10/23	at Miami	L	7-9
10/30	Central Michigan	L	28-38
11/6	Ohio University	L	26-31
11/13	Southern Illinois	W	35-7
11/20	at TennChatt.	L	29-49
Record: (5-5		
Points: 2	92, Opposition 249		

Coach: L	Denny Stolz		
Captains: Doug Smith, Mark Miller, Alex			
Prosak	_		
9/10	at Grand Valley St.	W	17-6
9/17	at Eastern Michigan	L	6-16
9/24	Iowa State	L	21-35
10/1	Western Michigan	W	34-14
10/8	Toledo	W	21-13
10/15	at Kent State	W	14-10
10/22	Miami	L	13-33
10/29	at Central Michigan	L	28-35
11/5	TennChattanooga	L	33-37
11/12	at Ohio University	W	39-27
11/19	at Hawaii	L	21-41
11/26	at Long Beach St.	L	28-29
Record:	5-7		

Points: 275, Opposition 296

17/0			
Coach: I	Denny Stolz		
Captains	Dirk Abernathy, Joe S	tuder	
9/9	at Villanova	L	28-35
9/16	at Eastern Michigan	W	43-6
9/23	Grand Valley State	W	49-3
9/30	at Western Michigan	L	20-24
10/7	at Toledo	W	45-27
10/14	Kent State	W	28-20
10/21	at Miami	L	7-18
10/28	Central Michigan	L	7-38
11/4	Ball State	L	14-39
11/11	at So. Mississippi	L	21-38
11/18	Ohio University	L	15-19
Record: 4	1-7		
Points: 2	77, Opposition 267		

1979			
Coach: I	Denny Stolz		
Captains	: Bob Harris, Mike Wr	ight	
9/8	Eastern Michigan	W	32-6
9/15	at Iowa State	L	10-38
9/22	Central Michigan	L	0-24
9/29	at Western Mich.	W	15-3
10/6	Toledo	L	17-23
10/13	at Kent State	W	28-17
10/20	Miami	L	3-21
10/27	at Ball State	L	23-38
11/3	at Kentucky	L	14-20
11/10	So. Mississippi	W	31-27
11/17	at Ohio University	L	21-48
Record:	4-7		
Points: 1	94. Opposition 265		



-			
1	"	O	n
	u	×	

Coach: Denny Stolz Captains: Craig Valentine, Tim Ross, Dan

Shetler			
9/6	at Richmond	L	17-20
9/13	Eastern Michigan	L	16-18
9/20	Long Beach	L	21-23
9/27	at Kentucky	L	20-21
10/4	at Western Mich.	W	17-14
10/11	at Toledo	W	17-6
10/18	Kent State	W	24-3
10/25	at Miami	L	3-7
11/1	Ball State	W	24-21
11/8	at Central Michigan	L	10-32
11/22	Ohio University	L	20-21
Record:	4-7		

Points: 189, Opposition 186

1981

Coach: Denny Stolz Captains: Tom Glendening, Doug Carr, Craig Valentine

Craig va	icitiiic		
9/12	at Baylor	L	0-38
9/19	at Ohio University	L	21-23
9/26	at Michigan State	L	7-10
10/3	Western Michigan	L	7-21
10/10	Miami	Τ	7-7
10/17	at Northern Illinois	W	17-10
10/24	Toledo	W	38-0
10/30	Kent State	W	13-7
11/7	at Ball State	W	14-10
11/14	at Eastern Mich.	W	28-0
11/21	Central Michigan	L	3-6
Record:	5-5-1		
Points: 1	55, Opposition 132		

1982

Coach: Denny Stolz

Captains: Terry Gyetvai, Shawn Potts,

Midie	Tourig		
9/4	Ohio University	W	40-0
9/18	at Central Michigan	W	34-30
10/2	Western Michigan	W	7-3
10/9	at Miami	L	12-17
10/16	Northern Illinois	W	20-18
10/23	at Toledo	L	10-24
10/30	at Kent State	W	41-7
11/6	Ball State	W	28-7
11/13	Eastern Michigan	W	24-7
11/20	at Long Beach	L	7-24
11/25	at North Carolina	L	14-33
12/18	*at Fresno State	L	28-29
Record	l: 7-5		

Points: 265, Opposition 199 *California Bowl (Fresno, CA)

Points: 277, Opposition 242

1983

Coach: Denny Stolz

Captains: Martin Bayless, Mark Emans			
9/10	at Fresno State	W	35-27
9/17	at Brigham Young	L	28-63
9/24	Miami	W	17-14
10/1	at Eastern Mich.	W	26-21
10/8	Toledo	L	3-6
10/15	at Western Mich.	W	23-20
10/22	at Northern Illinois	L	23-24
10/29	Central Michigan	W	15-14
11/5	Ball State	W	45-30
11/12	at Ohio University	W	24-20
11/19	Kent State	W	38-3
Record: 8	i-3		

1984

Coach: Denny Stolz Captains: Joe Prchlik, Brian Johnson, Dean

11411			
9/8	Richmond	W	55-28
9/15	at Oklahoma State	L	14-31
9/22	at Miami	W	41-10
9/29	Eastern Michigan	W	35-27
10/6	at Toledo	L	6-17
10/13	Western Michigan	W	34-7
10/20	Northern Illinois	W	28-6
10/27	at Central Michigan	L	21-42
11/3	at Ball State	W	38-13
11/10	Ohio University	W	28-7
11/17	at Kent State	W	27-10
Record:	8-3		

Points: 327, Opposition 198

1985

Coach: Denny Stolz Captains: Brian McClure, Chris Hartman,

itei		
at Ball State	W	31-6
at Kentucky	W	30-26
Miami	W	28-24
Akron	W	27-22
at Western Mich.	W	48-7
at Eastern Mich.	W	42-24
Central Michigan	W	23-18
Kent State	W	26-14
at Northern Illinois	W	34-14
Toledo	W	21-0
at Ohio University	W	38-17
*at Fresno State	L	7-51
Won 11, Lost 1		
55, Opposition 223		
	at Ball State at Kentucky Miami Akron at Western Mich. at Eastern Mich. Central Michigan Kent State at Northern Illinois Toledo at Ohio University	at Ball State W at Kentucky W Miami W Akron W at Western Mich. W at Eastern Mich. W Central Michigan W Kent State W at Northern Illinois W Toledo W at Ohio University W *at Fresno State L Won 11, Lost 1

*California Bowl (Fresno, CA)

1986

Coach: Moe Ankney

Concin i	LOC THINKING		
Captains: Gerald Bayless, Paul Schweitzer			
9/6	Ohio University	W	21-16
9/13	at Minnesota	L	7-31
9/20	at Central Michigan	L	10-20
9/27	at Miami	L	7-24
10/4	Western Michigan	W	17-3
10/11	Eastern Michigan	W	24-10
10/18	at Washington	L	0-48
10/25	at Kent State	W	31-15
11/1	Northern Illinois	L	8-16
11/8	Ball State	W	20-17
11/15	at Toledo	L	3-22
Record: 5	5-6		
T	10 0 11 000		

Points: 148, Opposition 222

1987

Coach: Moe Ankney

Captains	: John Hunter, Mike Ot	ten	
9/5	at Penn State	L	19-45
9/12	Youngstown State	L	17-20
9/19	at Ball State	W	24-0
9/26	Western Michigan	L	27-34
10/3	at Arizona	L	7-45
10/10	at Ohio University	W	28-7
10/17	Toledo	W	20-6
10/31	at Miami	L	7-17
11/7	Kent	W	30-20
11/14	at Eastern Michigan	L	18-38
11/21	Central Michigan	W	18-17
Record:	5-6		
Points: 2	15, Opposition 249		

1988

Coach: Moe Ankney Captains: Kyle Kramer, Eric Smith at West Virginia L 14-62 9/3 9/10 Ball State L 10-34 9/17 at Texas Christian L 12-49 9/24 at Toledo 5-34 at Western Mich. 10-37 10/1T. 10/8 Ohio W 42-0 at Central Michigan 10/15 3-21 10/22 Youngstown State W 20-16 10/29 Miami T 21-21 11/5 at Kent L 19-31 11/12 Eastern Michigan 3-28 Record: 2-8-1 Points: 159, Opposition 333

1989

Coach: Moe Ankney Captains: Larry Lambright, Rich Dackin, Mike Holmes

9/9	at East Carolina	L	6-41
9/16	Ball State	L	3-28
9/23	Central Michigan	W	24-20
9/30	Akron	L	24-38
10/7	at Ohio	W	31-28
10/14	Toledo	W	27-23
10/21	at Eastern Michigan	L	13-21
10/28	at Miami	L	13-17
11/4	Kent	W	51-28
11/11	at Western Mich.	W	31-30
11/18	at Tulsa	L	10-45
Record:	5-6		
Points: 2	233, Opposition 319		

1990

Coach: Moe Ankney Captains: Charles Dotson, Brian Sherman, Pat Jackson

9/2	Cincinnati+	W	34-20
9/8	at Virginia Tech	L	7-21
9/22	at Central Michigan	L	0-17
9/29	at Ball State	L	6-16
10/6	Ohio	Τ	10-10
10/13	at Toledo	L	13-19
10/20	Eastern Michigan	W	25-15
10/27	Miami	Τ	10-10
11/3	at Kent	W	20-16
11/10	Western Michigan	L	13-19
Record:	3-5-2		
Points: 1	38, Opposition 163		
+played	at Riverfront Stadium		

1991

Coach: Gary Blackney

Captains:	Brian Sherman, Terry	Wilso	on
8/31	Eastern Michigan	W	17-6
9/5	at West Virginia	L	17-24
9/21	Cincinnati	W	20-16
9/28	at Navy	W	22-19
10/5	Central Michigan	W	17-10
10/12	at Ohio	W	45-14
10/19	Toledo	W	24-21
10/26	at Western Mich.	W	23-10
11/2	at Miami	W	17-7
11/9	Kent	W	35-7
11/16	at Ball State	W	14-13
12/14	*at Fresno State	W	28-21
Record: 1	1-1		
Points: 27	79, Opposition 168		
*Californ	ia Raisin Bowl (Fresno,	CA)	

Coach: Gary Blackney Captains: Erik White, Artie Mangham, Dave Bielinski 9/3 Weste

9/3	Western Michigan	W	29-19
9/12	at Ohio State	L	6-17
9/19	at Wisconsin	L	18-39
9/26	East Carolina	W	44-34
10/3	at Central Michigan	W	17-14
10/10	Ohio	W	31-14
10/17	at Toledo	W	10-9
10/24	at Akron	W	24-3
10/31	Miami	W	44-24
11/7	at Kent	W	28-22
11/14	Ball State	W	38-6
12/18	*Nevada	W	35-34
Record:	10-2		
D-1-4 2	224 (0		

Points: 324, Opposition 235 *Las Vegas Bowl (Las Vegas, NV)

1993

Coach: Gary Blackney Captains: Vince Palko, Zeb Jackson at Virginia Tech 9/11 21-7 Cincinnati W 9/25 at Navy 20-27 17-10 10/2 Toledo 10/9 at Ohio 20-0 10/16 Akron W 49-7 10/23 at Ball State 26-26 10/30 W 30-25 at Miami 11/6 40-7 Kent W at Central Michigan 11/13 L 15-17 11/20 Western Michigan T 14-14 Record: 6-3-2

1994

Coach: Gary Blackney Captains: Vince Palko, Rameir Martin at N. Carolina State L 15-20 9/10 at Akron W 45-0 9/17 Navy W 59-21 9/24 at Eastern Mich. W 30-13 10/1 at Cincinnati W 38-0 10/8 Ohio W 32-0 10/15 at Toledo W 31-16 10/22 Ball State W 59-36 10/29 Miami W 27-16 at Kent W 22-16

Points: 391, Opposition 174

Central Michigan

L 33-36

Points: 268, Opposition 173

1995

11/12

Coach: Gary Blackney Captains: Cal Bowers, Greg Cepek, Jason Woullard

8/31	Louisiana Tech	L	21-28
9/9	at Missouri	W	17-10
9/16	Akron	W	50-12
9/23	at Central Michigan	L	16-22
9/30	at Temple	W	37-31
10/7	Miami	L	0-21
10/14	at Ball State	L	10-30
10/21	Toledo	L	16-35
10/28	at Western Mich.	L	0-17
11/4	Ohio	W	33-7
11/11	at Kent	W	26-15
Record:	5-6		

Points: 226, Opposition 228



1996			
Coach:	Gary Blackney		
Captain	s: Kevin O'Neill, Co	urtney D	avis
8/31	at Alabama	Ĺ	7-
9/14	Temple	W	20-

Captains. Revin O Ivein, Courtiey Davis				
8/31	at Alabama	L	7-21	
9/14	Temple	W	20-16	
9/21	at Miami	W	14-10	
9/28	Central Michigan	W	31-27	
10/5	at Toledo	L	16-24	
10/12	Kent	W	31-24	
10/19	Ball State	L	11-16	
10/26	at Ohio	L	0-38	
11/2	at Akron	L	14-21	
11/9	Western Mich. (OT)	L	13-16	
11/16	at Central Florida	L	19-27	

Record: 4-7 Points: 176, Opposition 240

Points: 191, Opposition 341

1997

Coach: Gary Blackney Captains: Kevin O'Neill, John Kuck at Louisiana Tech L 23-30 8/30 9/6 W 28-21 Miami 9/13 at Ohio State L 13-44 9/20 at Akron W 31-28 9/27 at Kansas State I. 0-58 Northern Illinois 10/4 W 35-10 Western Michigan 10/11 I. 21-34 10/18 at Ohio L 0-24 10/25 Toledo L 20-35 11/1 at Kent L 20-29 11/8 at Marshall L 0-28 Record: 3-8

1998

Coach: Gary Blackney Captains: Tony Holcomb, Morty Bryce at Missouri 9/12 at Penn State L 3-48 Central Florida 9/26 L 31-38 10/3 Ohio W 35-7 10/10 at Miami L 12-24 10/17 at Toledo L 16-24 W 42-21 10/24 Kent 10/31 Marshall W 34-13 11/7 Akron W 58-21 at Western Michigan L 27-56 11/14 11/21 at Northern Illinois W 34-23 Record: 5-6

1999

Coach: Gary Blackney
Coatains: D.I. Durkin, Brent Martin

Points: 292, Opposition 312

Captains:	D.J. Durkin, Brent Ma	rtın	
9/4	at Pittsburgh	L	10-30
9/11	Tennessee Tech	W	40-15
9/18	at Marshall	L	16-35
9/25	at Kent	L	27-41
10/2	Toledo	W	34-23
10/9	Miami	L	31-45
10/16	at Akron	L	25-55
10/23	at Ohio	L	14-17
10/30	Central Michigan	W	31-7
11/13	Ball State	W	35-14
11/20	at Central Fla. (OT)	W	33-30
Record: 5	-6		
Points: 29	6. Opposition 312		

2000

Coach: Gary Blackney Captains: D.J. Durkin, Eric Curl, Rob Fehrman

9/2	at Michigan	L	7-42
9/9	Pittsburgh	L	16-34
9/16	at Temple	L	14-31
9/23	at Buffalo	L	17-20
9/30	at Kent State	W	18-11
10/7	Akron	L	21-27
10/14	at Miami	L	10-24
10/21	Eastern Michigan	W	20-6
11/4	Marshall	L	13-20
11/11	Ohio	L	21-23
11/22	at Toledo	L	17-51
Record:	2-9		
Points: 1	74, Opposition 289		

2001

Coach: Urban Meyer Captains: Khary Campbell, Kurt Gerling, Ryan Wingrove, Malcolm Robinson

Ryan Wi	ingrove, Malcolm Robi	nson	
9/1	at Missouri	W	20-13
9/8	Buffalo	W	35-0
9/22	Temple	W	42-23
9/29	at Marshall	L	31-37
10/6	Kent State	W	24-7
10/13	at W. Michigan	L	28-37
10/20	at Akron	W	16-11
11/3	Miami	L	21-24
11/10	at Ohio	W	17-0
11/17	at Northwestern	W	43-42
11/23	Toledo	W	56-21
Record:	8-3		
Points: 3	333, Opposition 215		

2002

Coach: Urban Meyer
Captains: Chris Haneline, Robert Redd,
Andy Sahm, Jon Mazur
8/29 Tennessee Tech W 41-7
9/14 Missouri W 51-28
9/21 at Kansas W 39-16
10/5 Ohio W 72-21
10/12 at Central Michigan W 48-45
10/19 Western Michigan W 48-84

9/14	Missouri	W	51-2
9/21	at Kansas	W	39-10
10/5	Ohio	W	72-2
10/12	at Central Michigan	W	45-35
10/19	Western Michigan	W	48-4
10/26	Ball State	W	38-20
11/2	at Kent State	W	45-14
11/9	at Northern Illinois	L	17-2
11/16	at South Florida	L	7-29
11/23	Eastern Michigan	W	63-23
11/30	at Toledo	L	24-42
Record: 9	9-3		
Points: 4	90, Opposition 304		

2003

Coach: Gregg Brandon
Captains: Jovon Burkes, Josh Harris, Mitch
Hewitt, Craig Jarrett
8/28 Eastern Kentucky W 63-13
9/6 at #16 Purdue W 27-26
9/13 Liberty W 62-3

9/6	at #16 Purdue	W	27-26
9/13	Liberty	W	62-3
9/20	at #4 Ohio State	L	17-24
10/4	Central Michigan	W	23-3
10/11	at Western Michigan	W	32-21
10/18	at Eastern Michigan	W	33-20
10/25	#12 N. Illinois	W	34-18
11/4	at Miami	L	10-33
11/15	Kent State	W	42-33
11/22	at Ball State	W	41-14
11/29	Toledo	W	31-23
12/4	Miami (MAC Chmp)	L	27-49
12/26	*Northwestern	W	28-24
Record: 1	.1-3		
Points: 47	70, Opposition 304		

*Motor City Bowl (Detroit, Michigan)

2004

Coach: Gregg Brandon Captains: Jovon Burkes, Mike Thaler, Scott Mruczkowski, Cole Magner

TITE GCENTO	woning Gore manginer			
9/4	at Oklahoma	L	24-40	
9/11	SE Missouri State	W	49-10	
9/24	at Northern Illinois	L	17-34	
10/2	at Temple	W	70-16	
10/9	at Central Michigan	W	38-14	
10/16	Ball State	W	51-13	
10/23	at Ohio	W	41-16	
10/30	Eastern Michigan	W	41-20	
11/6	Western Michigan	W	52-0	
11/13	Marshall	W	56-35	
11/23	at Toledo	L	41-49	
12/22	*Memphis	W	52-35	
Record: 9-3				

Points: 532, Opposition 282 *GMAC Bowl (Mobile, Alabama)

2005

Coach: Gregg Brandon Captains: Steve Sanders, Teddy Piepkow, Rob Warren, Mike Thaler, Omar Jacobs at Wisconsin at Ball State W 40-31 9/21 at Boise State L 20-48 70-7 10/1 Temple 10/8 Ohio W 38-14 10/15 at Buffalo W 27-7 10/22 Western Michigan L 14-45 10/29 L 14-24 Akron 11/5 at Kent State W 24-14 11/15 W 42-14 at Miami Toledo (2OT) 11/22 L 41-49 Record: 6-5

2006

Coach: Gregg Brandon Captains: Ken Brantley, Kory Lichten-

Points: 372, Opposition 304

steiger, D	Devon Parks, Brad Willia	ms	
9/2	Wisconsin	L	35-14
9/9	Buffalo	W	48-40
9/16	at Florida International	l W	33-28
9/23	Kent State	L	38-3
9/30	at Ohio	W	21-9
10/7	at Ohio State	L	35-7
10/14	Eastern Michigan	W	24-21
10/19	at Central Michigan	L	31-14
10/28	at Temple	L	28-14
11/4	at Akron	L	35-28
11/15	Miami	L	9-7
11/21	Toledo	L	31-21
D 1	4.0		

Points: 234, Opposition 340

2007

Coach: Gregg Brandon Captains: Kory Lichtensteiger, Loren

Captains: Kory Lichtensteiger, Loren Hargrove, Antonio Smith, Corey Partridge, Sean O'Drobinak

9/1	at Minnesota (OT)	W	32-31
9/8	at Michigan State	L	28-17
9/22	Temple	W	48-35
9/29	Western Kentucky	W	41-21
10/6	at Boston College	L	55-24
10/13	at Miami	L	47-14
10/20	at Kent State	W	31-20
10/27	Ohio	L	38-27
11/2	Akron	W	44-20
11/9	at Eastern Michigan	W	39-32
11/17	at Buffalo	W	31-17
11/23	Toledo	W	37-10
1/06	Tulsa*	L	63-7
Record: 8	3-5		

Points: 392, Opposition 417 * GMAC Bowl (Mobile, Ala.)

2008

Coach: Gregg Brandon Captains: Corey Partridge, Antonio Smith,

John Har	neline, Jeff Fink, Brando	n C	urtis
8/30	at Pittsburgh	W	27-17
9/6	Minnesota	L	42-17
9/13	at Boise State	L	20-7
9/27	at Wyoming	W	45-16
10/4	Eastern Michigan	L	24-21
10/11	at Akron	W	37-33
10/18	Miami	L	27-20
10/25	at Northern Illinois	L	16-13
11/1	Kent State	W	45-30
11/8	at Ohio	W	28-3
11/21	Buffalo (2OT)	L	40-34
11/28	at Toledo	W	38-10



RECORD BOOK • HEAD COACHING RECORDS





Gregg Brandon





Gary Blackney



Moe Ankney





Don Nehlen



Bob Gibson



Doyt Perry



Robert Whittaker



Harry Ockerman

Whittaker



Warren Steller



R.B. McCandless



Allen Snyder







		J	
1987	5-6-0	.455	Ankney
1988	2-8-1	.227	Ankney
1989	5-6-0	.455	Ankney
1990	3-5-2	.400	Ankney
1991	11-1-0	.917	Blackne
1992	10-2-0	.833	Blackne
1993	6-3-2	.637	Blackne
1994	9-2-0	.818	Blackne
1995	5-6-0	.455	Blackne
1996	4-7-0	.364	Blackne
1997	3-8-0	.273	Blackne
1998	5-6-0	.455	Blackne
1999	5-6-0	.455	Blackne
2000	2-9-0	.182	Blackne
2001	8-3-0	.727	Meyer
2002	9-3-0	.750	Meyer
2003	11-3-0	.786	Brandor
2004	9-3-0	.750	Brandor
2005	6-5-0	.545	Brandor
2006	4-8-0	.333	Brandor
2007	8-5-0	.615	Brandor

Total	483-322-52	.591	

6-6-0

2008

VEA	R_RV_V	VEAR	RECORDS	1952	7-2-0	.778	Whittaker
Year	W-L-T	Pct.	Coach	1953	1-8-0	.111	Whittaker
1919	W-L-1 0-3-0	.000	Stitt	1954	2-7-0	.222	Whittaker
1919	1-4-0	.200	Jean	1955	7-1-1	.833	Perry
1920	3-1-1	.700	Krieger	1956	8-0-1	.944	Perry
1921	3-1-1 4-2-1	.643	Snyder	1957	6-1-2	.777	Perry
1922	3-5-0	.375	McCandless	1958	7-2-0	.778	Perry
1923	3-4-0	.429	Steller	1959	9-0-0	1.000	Perry
1924	3-4-0	.643	Steller	1960	8-1-0	.889	Perry
1925	3-1-3 4-3-1		Steller	1961	8-2-0	.800	Perry
1926	5-1-1	.563 .786	Steller	1962	7-1-1	.833	Perry
1927	5-0-2	.857	Steller	1963	8-2-0	.800	Perry
1928	5-0-2 4-2-1	.643	Steller	1964	9-1-0	.900	Perry
	6-0-2			1965	7-2-0	.778	Gibson
1930		.875	Steller	1966	6-3-0	.667	Gibson
1931	3-1-4	.625 .500	Steller Steller	1967	6-4-0	.600	Gibson
1932	3-3-1		Steller Steller	1968	6-3-1	.650	Nehlen
1933	2-3-2 2-3-2	.429		1969	6-4-0	.600	Nehlen
1934		.429	Steller	1970	2-6-1	.277	Nehlen
1935	1-6-0	.143	Ockerman	1971	6-4-0	.600	Nehlen
1936	4-2-3	.611	Ockerman	1972	6-3-1	.650	Nehlen
1937	3-4-1	.438	Ockerman	1973	7-3-0	.700	Nehlen
1938	3-2-3	.563	Ockerman	1974	6-4-1	.591	Nehlen
1939	6-1-1	.813	Ockerman	1975	8-3-0	.727	Nehlen
1940	3-4-1	.438	Ockerman	1976	6-5-0	.545	Nehlen
1941	7-1-1	.833	Whittaker	1977	5-7-0	.417	Stolz
1942	6-2-1	.722	Whittaker	1978	4-7-0	.364	Stolz
1943	5-3-1	.611	Whittaker	1979	4-7-0	.364	Stolz
1944	5-3-0	.625	Whittaker	1980	4-7-0	.364	Stolz
1945	4-3-0	.571	Whittaker	1981	5-5-1	.500	Stolz
1946	5-3-0	.625	Whittaker	1982	7-5-0	.583	Stolz
1947	5-5-0	.500	Whittaker	1983	8-3-0	.727	Stolz
1948	8-0-1	.944	Whittaker	1984	8-3-0	.727	Stolz
1949	4-5-0	.444	Whittaker	1985	11-1-0	.917	Stolz
1950	3-4-2	.444	Whittaker	1986	5-6-0	.455	Ankney
1951	4-4-1	.500	Whittaker	1700	3-0-0	. 733	THIRTICY

BGSU	Head	Co	oa	ch	es
Coach	Years	W	L	Τ	Pct
Gregg Brandon	(6) 2003-08	44	30	0	.595
Urban Meyer	(2) 2001-02	17	6	0	.739
Gary Blackney	(10) 1991-2000	60	50	2	.540
Moe Ankney	(5) 1986-90	20	31	3	.398
Denny Stolz	(9) 1977-85	56	45	1	.553
Don Nehlen	(9) 1968-76	53	35	4	.598
Bob Gibson	(3) 1965-67	19	9	0	.679
Doyt Perry	(10) 1955-64	77	11	5	.855
Robert Whittaker	(14) 1941-54	66	50	7	.565
Harry Ockerman	(6) 1935-40	20	19	9	.510
Warren Steller	(11) 1924-34	40	21	19	.619
R.B. McCandless	(1) 1923	3	5	0	.375
Allen Snyder	(1) 1922	4	2	1	.643
Earl Krieger	(1) 1921	3	1	1	.700
Walter Jean	(1) 1920	1	4	0	.200
John Stitt	(1) 1919	0	3	0	.000

.500

Brandon 89 years



A

Abernathy, Clarence 82-83 Abernathy, Dirk 76-77-78 Achterhoff, Andy 77-79-80 Ackerman, Gordon 47-48-49-50 Addie, Tom 87-88-89 Adelsperger, Bob 86 Alberts, Charles 33 Albon, Ross 34-35 Albrecht, Don 72 Albert, Scott 08 Alcorn, Charles 83 Aldridge, Gene 49-50-51 Alexander, Aaron 98-99-00 Alexander, Dwaylon 93-94-95 Allen, Deon 88-89-90 Allen, Frank 71-72 Allen, Marcus 99-00-01-02 Allen, Richard 69 Allman, William 45 Alls, Joe 99-00-01-02 Alvarado, Kevin 08 Anderson, Duan'te 94 Anderson, Gary 73 Anderson, Karl 61 Anderson, Marlon 00 Andrews, James 59-60 Angelo, Carl 69 Ankney, Howard "Moe" 62-63 Antonelli, Anthony 48-50 Arnold, Tim 02-03-04-05 Arrowsmith, Harold 88-90 Ashbridge, Richard Doug 67-68 Asher, Dill 55-56 Atkin, Doug 89-90 Augenstein, Melvin 49-50 Ault, John Willard 29-30-31 Austin, Ron 87 Ayers, Steve 92-93-94-95

В

Baarman, Iim 79 Babcock, Joseph 43 Babcock, Robert 43 Babcock, Walter 42 Babics, Joe 71-72 Bachman, Carl 21-22-23 Baden, Elmer 33 Baginski, Donald 53 Bair, Joe 90-91-92 Baker, Adrian 05-06-07-08 Baker, Brad 78 Baker, D'Monn 01-02 Baker, Lawrence 56-57-58 Baker, Lynn R. 65 Bakunoff, Vic 74 Baldwin, George 41-42-46 Ball, Frank 44 Bangert, Bruce 82 Bannister, Irshad 03 Barlow, Ivan 32 Barnard, Eric 82-83 Barnes, Freddie 06-07-08 Barnes, Rolland 46-47 Barnett, Al 95 Barnett, Robert 38-39-40 Barnes, Freddie 06-07 Barrow, Orlando 07 Bartoszek, Frank 80-81 Basler, Cody 06-07-08 Bates, Louis Joseph 56-57 Bateson, Ross 36 Battershell, Carl 67-68-69 Batton, Carl 45 Bauman, Glen 42 Bautista, David 00-01 Baxter, James 43-46-47 Bayless, Gerry 83-84-85-86 Bayless, Martin 80-81-82-83 Beaber, Tom 77-78-79 Beach, Mark 70-72 Beam, Andrew 08 Beattie, Jerry 91 Becher, Paul 40-41 Becker, William 67 Beckley, Scott 85-86-87-88 Beier, Chris 89-90-91 Beindorf, Otto 53-54 Bell, Raymond 61-62 Bell, Tony 71-72-73 Bellard, Bruce 42-46-47 Bellovay, Brian 74 Bennett, Ray 58 Berry Claude 21-24 Best, Keith 86 Bettridge, Edward 61-62-63

Bielinski, Dave 89-90-91-92 Bird, Robert 58-59-60 Bistline, Morris 20-21-23 Bistritz, Robert 78-79 Bittner, Dave 83-84-85 Bixel, Mike 79 Bixel, Mike 79 Blackledge, Ronald 57-58-59 Bloker, Wayne 42-46-47 Blue, Robert 61-62 Bodnar, Mike 99-00-01 Bohyer, Lester 25-26 Bojicic, Ben 08 Boles, John 74-75 Bonfiglio, Frank 49-50 Bond-Awls, Darnell 00 Bongers, Mark 86-87-88 Boomer, Andre 05-06 Booth, Mike 74-75-76 Bordner, Wayne 41-42-43-46 Bortel, Leroy 30-31 Bosko, Steve 89-90-91-92 Bowen, Brad 44 Bower, Dave 72 Bowers, Cal 92-93-94-95 Bowman, Scott 76 Boxley, Joe 84-85 Boyer, Chester 66-67 Boyer, Lee 92-93 Boyer, Lee 92-93 Boyer, Rodney 37-38 Bradley, Chioke 94-95-96-97 Bradshaw, William 52-53-54 Brandyberry, Jon 72 Brantley II, Kenneth 03-04-05-06 Brashley, Don 39 Breitigam, Tom 92 Brentlinger, Donald 36-37-38 Briggs, Diyral 05-06-07-08 Brigham, Robert 31 Brighton, Derek 07-08 Brisbane, Sidney 83 Broderick, John 81 Brodston, George 43 Brooks, Carlos 89-90-91-92 Brown, Dave 74-75-76 Brown, Jahmal 06-07-08 Brown, Lawrence 44 Brown, Roger 43 Browning, Kevin 79-80-81 Browning, Robert 03 Bruck, Harold 52-53-54 Bruck, Richard 56 Brudzinski, Steve 38-39-40 Brue, Stan 83-84-85 Bruhowzki, Dave 94-95-96 Brumer, Rob 89 Brungard, Carl 78-79 Bryan, James 53-54-55 Bryant, Jamal 02 Bryce, Morty 96-97-98 Bryson, Dean 83-84-85-86 Buckenmyer, Charles 40-41 Buckosh, Jarrett 06 Buckley, Randy 76 Bukey, Chad 93-94-95 Bullock, Chris 06-07-08 Bunsey, Matt 97-99 Burden, Geno 99-00 Burdick, Bruce 64-65-66 Burkart, Aaron 02-03-04-05 Burke, Kenneth 62-63 Burkes, Jovon 01-02-03-04 Burley, Charles 65-66-67 Burns, William 44 Burress, Ken 89-90-91-92 Burton, Chris 94 Burton, Mark 75-76 Burton, Willie 95 Bush, Todd 94-95-96-97 Butler, Paul 43 Butson, William 50-51 Butts, Jeremee 00

Cain, Richard 51-52 Calcagno, Mike 90-91 Cales, Vic 82-83-84 Callesen, Mike 77-78-79 Campbell, Andy 04 Campbell, Khary 98-99-00-01 Campolong, Brian 87 Canary, Sumner J. 20 Canzoneri, Joe 93 Card, Darius 92-93-94-95 Carey, Letoskey 97-98 Carey, Terry 43 Carpenter, Cliff 75-76-77

Carpenter, David 66-67 Carr, Demetrius 94-95-96 Carr, Derrick 86-87-88-89 Carr, Doug 79-80-81 Carrico, Dong 85 Carroll, Fred 27-28 Carswell, T.J. 01-02-03-04 Carter, George 41 Carver, Herbert 45 Casey, Bernard 58-59-60 Cassell, Dave 78 Castner, Ralph 22-23-24-25 Catanese, Charles 38-39-40 Cates, Kevlan 94-95-96 Centa, Bill 71-72-73 Cepek, Greg 94-95 Chamberlain, Royal 19 Chapman, Chet 27-28-29-30 Chapman, William 32 Charles, Zach 06-07 Cheathem, Keston 07 Cheetwood, Craig 76-7 Cheetwood, John 35-36-37 Chiaravalle, Tony 97 Churchill, Fred 57 Cinquepalmi, Vito 93 Clapp, William 31 Clark, Barry 78 Clark, Eric 99-00 Clarke, Frank 20 Clay, Darrell K. 51-52 Clayton, Kevin 73-74-75 Clingaman, Dan 36-37-38 Clucas, Charles 19-20 Cocula, John 53 Colaner, Jerry 58-59-60 Colaner, Thomas 58-59 Colburn, Robert 58-59 Coleman, Harry 49 Cole, Melvin 04 Coles, Maurice 90-93 Coletti, Eddie 66-67-68 Collins, Curtis 92-93-94 Collins, Kevin 86 Collins, Patrick 57 Collins, Richard 35 Comer, Charles 58-59-60 Comer, Richard 69 Conklin, Mark 73-74-75 Conrad, Cliff 34 Conyers, David 31 Cook, Jerry 55 Cook, John 71 Cook, Lawrence 63 Cooley, Monty 02-03-04-05 Coppess, Jack 85-86-87 Cordiak, James 58 Cordiak, James 58 Cordiak, Jim 81 Corner, Vincent 06 Cowan, Norbert 49-50 Cox, Will 85 Cranmer, David 65-66-67 Crawford, Frank 29 Crawford, George 24-25 Crawford, Harry 24-25-26-27 Creech Keith 93 Crenshaw, Duane 87-88-89-90 Crofcheck, Robert 61-62 Croft, Jerry 59-60-61 Croll, Paul 31 Cron, Path 31 Croop, Aaron Bill 41 Cross, Brian 71 Crossley, Mitchell 02-03-04 Crowley, Thomas 22-23 Crumpler, Mike 02-03-04-05 Cruz, Ramon 83-86 Culp, Jonathan 02-03-04-05 Cummins, Bob 76-77-78 Cunningham, Corey 73-74-75 Cunningham, Jay 62-63-64 Curl. Eric 97-98-99-00 Curran, Patrick 04 Currence Todd 88-90-91 Curtis, Arthur 69-70 Curtis, Brandon 05-06-07-08 Cutler, Kyle, 04-05-06-07 Czerwinski, John 71-72

D

Dackin, Rich 86-87-88-89 Dahlman, Neal 07-08 Dailey, Jason 99-00 Dallas, Robert 51-52 Daniels, Shawn 87-88 Darr, Kent 45 Daum, James 43

Davidson, Earl 23-24 Davidson, Earl 25-24 Davidson, Greg 73-74-75-76 Davidson, Honester 69 Davis, Aaron 06-07-08 Davis, Andre 99-01 Davis, Courtney 93-94-95-96 Davis, Nick 05-06-07-08 Davis, Jeff 84-85-86-87 Dawson, Rodney 99-00 Dawson, Troy 82-83-84-85 Decker, Norman 50 Della Vella, Chris 98-00 DeLuca, Joseph 56 Deming, Bill 68-69-70 DeOrio, Victor 55-56-57 Derr, James E. 57 Deutsch, Rick 79-81-82 DeWalt, Keith 29 Dianiska, Gerald 58-59 DiBacco, Todd 01-02-03-04 Diepenbrock, Ryan 98-99-00 Dillingham, Don 72-73 Dillman, Robert 40 DiMarco, Al 43-44 Dobbs, Ken 97-98-99-00 Dolliver, Jason 92-93-94 Donahue, Rob 91-92 Donahue, Tyler 07-08 Donohue, Thomas 66 Dorley, Doug 98-99 Dorsey, Jay 63 Dozier, Erique 05-06-07-08 Dotson, Charles 87-88-89-90 Dotson, Matt 36-37-38 Dowdell, Mark 81-82-83-84 Doyle, John 61-62-63 Dreher, James 56-57-58 Dryer, Karl 32-33 Dryer, Karl 32-33 Dudley, Bob 90-91-92-93 Dudley, Dave 75-76-77 Duetemeyer, Richard 69-70-71 Dunaway, Mark 94-95 Duncan, Cledith Dale 53 Dunham, Dave 74 Dunham, Donald 46-47-48 Dunham, Harold 48-50 Dunham, Vernon 45-46-47-48 Dunipace, Richard 40 Dunklin, Tony 77 Durham, Ross 99-00 Durig, Fred 50-51-52 Durkin, D.J. 97-98-99-00 Dusho, Jeremy 96-97 Dutson, Pat 91 Dykes, Sean 85

Earhart, William 63-64-65 Eason, Toy 87-88 Eaton, Ronald 63 Eckert, Robert 41-42 Edgerton, Charles 86-87-88-89 Edwards, Kenneth 35 Elsea, Asa 60-61-62 Emans, Mark 81-82-83 Emans, Matt 04-05-06-07 Endres, Dave 78-79-80 Engelland, William 43 Eppert, Nick 92 Epstein, Samuel 55 Espen, Don 48 Estep, Mike 83-84-85-86 Etoll, Ernest 20-22-23 Evans, Don 57 Evans, George O. 24-25-29 Everhart, Tony 94-95-96 Eyssen, Bill 76

Fails, John 39 Falb, Bruce 50-51 Farrall, David 95-96 Fearnside, Henry 32-33 Fearnside, Robert 60-61-62 Feasel, Jeff 80-83 Feeney, Elwood 44 Fehrman, Rob 97-98-99-00 Fells, Eugene 08 Femenia, Alex 75 Ferrell, Gordon Vaughn 67-68 Fetters, Doug 82 Fields, Jerry 69-70-71 Fielitz, Raymond 65 Fierek, Mark 80 Figgins, George 23 Filiere, Clarence 28 Filiere, Howard 26-27-28



Fink, Jeff 05-06-07-08 Fink, Kenneth 61 Finley, Dave 68-69-70 Fire, Anthony 63-64-65 Fish, Herb 26-27-28 Fisher, Garry 98-99-00-01 Fisher, Joe 00 Fisher, Tom 71-72-73 Fisher, William 70-72 Fitch, Glenn 59 Fitzpatrick, Eric 90 Fitzpatrick, Eric 90 Fitzpatrick, John 77-78-79 Fleming, Pat 99-00-01-02 Florian, Raymond 49-50 Foels, Melvin 63-64 Foley, Joe 84-85-86-87 Foley, Matt 91-92-93 Folkes, Kevin 78-79-80 Foor, Mike 82-83-84-85 Ford, Carl 54-55 Foster, Ralph 39 Foster, Robert 41 Foster, Shane 93-94 Fowler, Keith 52-53-54 Fox, Charles D. 21-23 Frail, Donald 48-49 Frankfather, Harry 25 Franks, Richard 41-47 Frazier, Clint 91-92-93 Freimark, Glenn 52-53-54 Freitas, Jack 46-47-48 Frericks, Jim 81-82-83-84 Fries, Edward 24-25-26 Frontz, John 35 Fry, Gurney 19-20 Fry, Nate 02-03-04-05 Fuller, Dewey 20-23 Furcron, John Harold 57-58

G

Gabram, Tom 97 Gahn, Wilford 25 Galanka, Paul 30 Galvas, John 54 Garafalo, Frank 00-01 Gardner, Brian 03 Garrett, Darhyl 78 Garrett, Paul 66 Gates, Todd 78-79-80 Gatta, Dan 78-79 Gause, Jim 75-76-78 Genyk, Jeff 81 George, Ernest 66-67 George, Shawn 94-95-96 Gerling, Kurt 98-99-00-01 Geter, Willie 07-08 Getz, Ray 43 Ghant, Cleon 00-01 Gibbs, Byron 79 Gibson, John 98-99-00 Gibson, Willie 93-94 Giganti, Frank 67 Gilbo, Eric 00 Gill Kenneth 29-30 Gill, Vaughn 24-25 Gillespie, Herbert 19 Gilliland, Stan 50 Giroux, Jack 54-55-56 Glantzis, Alex 99-00-01-02 Glantzis, Chris 00-01 Glaser, Jack 27 Glass, Ollie 49-50-51 Glassco, Greg 87-88 Glaud, Anthony 07 Glendening, Tom 80-81-82 Goebel, Carl 24 Goings, Jim 63-64 Goldner, Howard 29-30 Good, Dale 39-40 Goodwin, Scott 05-06 Grafton, Paul 70 Graham, Tony 81-82 Granger, Gary 78 Grant, James 65 Grant, James 61-62 Grant, Steen 00 Grava, Brad 92 Greathouse, Jesse 72-73 Green, Bobby 90 Green, Don 45 Green, Joe 67-68-69 Green, Lester 52-53 Greetham, James 34-35 Gregorie, Don 82 Gregory, George 68 Gregory, John 65

Griffith, Scott 76 Grignon, Kevin 38-40 Grissetti, Charles 41 Groth, Doug 78-79 Groth, Jeff 75-76-77-78 Grubb, Andy 01-02-03-04 Gucciardo, Pat 90-102 Guyer, Joc 76-77-78 Gwin, Robert 50-51-52 Gwynn, Harry 25-26-27-28 Gyetvai, Terry 79-80-81-82

H Haack, Mike 89-90-91-92

Hagaman, Dave 81-82 Haley, Robert 01-02-03 Halkias, Samuel 70 Hall, Dean 81-82-83-84 Hall, Jamie 74-76 Hall, Robert 46 Hall, Tom 71-72-73 Hallett, Robert 51-52 Halliwell, Donald 40 Hamilton, Damron 96-97 Hammoud, Norman 92-93-94 Haneline, Chris 99-00-01-02 Haneline, John 05-06-07-08 Hankins, Dave 90-91-92 Hans, Rick 72-73 Harbaugh, Jack 59-60 Harden, Jim 66 Hardwick, Jacob 06-07 Hargrove, Earl 71-72 Hargrove, Loren 04-05-06-07 Harmon, Greg 74 Harpold, Frank 65-66 Harraman, Mike 73-74 Harris, Bob 77-78-79 Harris, DeWayne 88 Harris, Donald 41-42-43-44 Harris, Gerald 64 Harris, Josh 00-01-02-03 Harris, Lesley 85 Harris, Paul 89-90-91 Harris, Robert 50 Harrison, Saul 93 Hart, Andrew 00-01-03-04 Hartley, Steve 93-94-95-96 Hartman, Chris 82-83-84-85 Hartman, John 34 Hartshorn, Terry 61 Hartung, Garth 06 Harvey, Robert 45 Haschak, John 63 Havens, William 54 Haves, David 43 Hawkins, James 01-02-03-04 Haynes, David 86-87-88 Heard, Ronald 86-87-88-89 Hecker, Jack 53-54-55 Heckler, Pharon 35 Hecklinski, Randy 93-94 Hedges, Frank 62 Heider, Robert 65-67 Heisterman, Doug 78 Held, Edward 24 Helgesen, Eric 85-86 Helmlinger, Edward 64-65 Helvoight, Forrest 25-26-27-28 Hemke, Sam 94-95-96-97 Henderlich, Waldo 36 Hendrix, Emmanuel 99-00 Henneberry, Jamie 73 Henry, Joseph 44 Henry, Ryan 93-94-95 Henwood, Chris 89-90-91-92 Hepner, Russell 59-60-61 Herbert, Dale 36-37-38 Hershey, Jay 60 Hesrick, Solon 22-23 Hewitt, Mitch 00-01-02-03 Hicks, Anthony 03 Hicks, Brandon 98-99-00-01 Higgins, Jeff 79-80 Hillstrom, Norm 71 Hlay, John 80 Hockman, Kenneth 64 Hockman, Kyle 87-88-89 Hodakievic, James J. 67-68 Hodges, Adrian 08 Hoey, Jay 95-96-97 Hoffeld, William 44 Hogrefe, Thomas 60-61-62 Holcomb, Tony 95-96-97-98 Hollingsworth, Jason 03-04 Hollis, Robbie 96-97-98

Holmes, Ed 77-78 Holmes, Mike 86-87-88-89 Holmes, Steve 98-99 Holovacs, Steve 75-76-77-78 Homan, Kurt 76 Hood, Edwin 05 Hoover, Alvan C. 59 Hoover, Melvin 53 Horansky, Mark 74-75 Horn. Bill 87-88-89-90 Horn, John 45 Hoskinson, Meryl 23 Householder, Reverda S. 20 Howard, Gardner 94-95-96-97 Howard, Gerald 77 Howard, Rick 85 Howell, Jim 89-90 Hubbard, Chris 97-99 Hudak, Daniel 49-50 Hudson, Reggie 81 Huelsman, Kevin 04-05-06-07 Hull, Dean 77-78-79-80 Humphrey, Matt 81 Hunter, Dontay 96 Hunter, Gerald W. 65-66 Hunter, John 84-85-86-87 Hunter, Stan 82-83-84-85 Hunter, Tony 06-08 Hurst Dan 55-56 Huston, Dale 58 Hutson, Ray 08 Hutcherson, Greg 04 Hutchinson, Akili 92 Huzicko, Steven 62-63

T

Ihnat, Emil 39-40-41 Ihnat, John 34-35-36 Ingraham, Robert 45 Inman, James 34-35-36 Inman, Thomas 46-47 Iovinelli, Nick 07-08 Isgro, Ronald 59 Iverson, Rick 78-79-80-81

Jackson, Andre 82-83-84-85 Jackson, Brandon 08 Jackson, Bryan 04 Jackson, Carlos 55-57 Jackson, Michael 86-87-88 Jackson, Pat 87-88-89-90 Jackson, Sherrill 74-75 Jackson, Zeb 90-91-92-93 Jacobs, Dave 88-89 Jacobs, Omar 03-04-05 Jacques, Russell 65-66 Jacquot, John 71-72-73 Jakubowski, Jon 03-04-05 Janeway, Edward 55-56-57 Jarrett, Craig 00-01-03 Jennings, John 63-64-65 Jeremiah, John 44 Jeter, David 57-58 Jinks, Mike 63 Johnson, Andrew 08 Johnson, Bob 93-94 Johnson, Brian 81-82-83-84 Johnson, Dana 96-97-98 Johnson, Dewey 39-40-41 Johnson, Erik 84-85-86-87 Johnson, George 90-92-93 Johnson, Greg 84-85-86-87 Johnson, Greg A. 84-85-86 Johnson, Jamien 02-03-04-05 Johnson, Lawrence 19 Johnson, Marcus 75 Johnson, Van 03-04-05 Jones, Brandon, 03-04-05-06 Jones, Bryant 80-81-82 Jones, Carl 44 Jones, Cornell 80-81 Jones, Doni 82 Jones, Edward 66-67-68 Jones, Eric 99 Jones, Gene 73-74-75 Jones, James 64 Jones, Jerry 63-64-65 Jones, Shella 24-26 Jones, Willis 61-62 Jordan, Jelani 02-03-04-05 Joyce, Charles 44 Joyce, Mike 86-87

K

Kampe, Greg 75-76-77 Kane, Kevin 76-77-78 Kaplan, John 85 Kastl, Joe 79-80-81 Kautzman, Mark 96-97-98-99 Kebl, Albert 59 Keelle, Joe 69-70-71 Keipp, Martin 53-54 Kelley, Eddie 76 Kelley, Jermiah 07-08 Kelly, Lawrence 56-57 Kelly, Lawrence 68-69-70 Kennedy, Benjy 04-05-06 Kennedy, Bert 61-62 Kennedy, Carlyle 22-23 Kennedy, Pat 78-79-80-81 Kennemuth, Clyde 30 Kent, Aaron 07-08 Kent, Lawrence 55-56 Kerr, Clarence 27-28 Ketchum, Greg 74-75 Kettler, Cory 94-95 Kidwell, Derek 94 Kijanko, Anthony 70-71-72 Kilpatrick, Bob 72 King, Dan 95-96-97 King, Greg 80-81-82-84 King, Rod 86-87 Kings, Harry 21 Kingsbury, Doug 00 Kinney , Harland 35-36-37 Kinzie, Dave 86-87-88 Kirk, Brenton 44 Kisselle, Thomas 53-54-55 Klenner, John 37-38-39 Klicman, Roger 59-60 Klue, Jerel 95 Knapp, Mike 00 Knecht, Ora 24-25-26-27 Knecht, W. LaMar 38-39 Knierim, James 44-45-46-47 Knierim, Jay 55 Knight, Broderick 80-81-83 Kniselev Roy 44 Koch, Fred 53-54-55 Koepfer, Karl 55-56-57 Koester, Fred 63 Kokke, Pascal 02 Kollman, James 50 Kormas, Mike 37-39 Kovath, Ernie 79-80 Kowalski, Pete 89-90-92 Krahe, Tom 74-75 Kramer, Kyle 85-86-87-88 Kregel, Matt 88-89-91 Krotzer, Paul 41 Kuck, John 94-95-96-97 Kuehl, Steve 74-75-76 Kuhlman, Bill 82-83-84-85 Kuhlman, Dale 35-36-37 Kulik, Dave 73-74 Kuntz, Edward 47-48-49 Kupke, Greg 99-00-01-02 Kwiatkowski, Raymond 59-60-61

Ladd, James 51-52-53 Ladd, John 51-53-54 Ladd, Joseph 24 Laird, Brian 88-90 Lake, Ivan 20 Lambright, Larry 86-87-88-89 Lamport, Reid 71-72-73 Lane, B.J. 02-03-04-05 Landman, Brett 88-89-90-91 Lankenau, Paul 27 Lanning, John 04-05-06 Lanning, Stephen 67-69 Larimar, Ron 84 Larson, John 64 Lash, Rodney 48-49 Latimer, Colby 86 Lawrence, Anthony 63-64 Lawrence, Dallas 19 Lawrence, Thomas 69-70 Leal, Chache 93-94 Leaver, Brian 91-92-93-94 Lee, Tony 89-91 Leininger, Matt 02-03-04 Leiter, Earl 20-21-22 Leitman, Macs 26-27-28 Lennox, Floyd 55-56-57 Lett. Derrick 02-03-04-05 Levy, Milton 60 Lewis, Curt 79-80-81

Junior, Albert 61

Gresbach, Jim 81-84



Lawrence, Nick 06 Lewis, Kenny 05-06-07-08 Lewis, Tarell 06-07 Lichtensteiger, Kory 04-05-06-07 Lige, Adam 95-96-97-98 Liftin, Sheldon 51-52 Limpert, Norman 62-63-64 Lindsey, Scott 88-90-91 Lindsey, Chuck 74-75 Lisbon, Don 60-61-62 Livas, Julius 70-71 Lloyd, Thomas 67-68-69 Long, Brad 91-92-93 Long, Chad 98-99-00-01 Long, Thomas 89 Lonjak, Edward 44 Loomis, Douglas H. 26-27 Loskorn, Bryan 77 Loville, Terry 96-97 Lowell, Darrell 34-35 Lowell, Donald 27-28-29-30 Lowry, Richard 41-42-46 Lucas, Ryan 02-03 Luccio, John 54 Luctike, Tom 65-66-67 Lukac, Joseph 48 Lund, Sergio 98-99-00-01 Lundgren, Eric 87 Lycan, Kelly 81 Lyons, William 52-56-57

M

Machovina, Jerry 68 Mack, Brandon 04-05-06-07 MacLennan, Douglas 54 Macon, Dan 03-04-06-07 Madaras, Adolph 37-38-39 Madaras, George 38-39 Magner, Cole 01-02-03-04 Magnone, Angelo 07-08 Mahone, P.J. 06-07-08 Mahoney, Neal 85-86-87 Mahony, Jim 74 Mains, Andy 88 Maltarich, Robert 67-68 Malone, Michael 00-01-02-03 Mangham, Artie 89-90-91-92 Manns, Brian 94-95-96-97 Mansfield, Donald 48 Maples, Russell 46-47-48 Marazon, Daniel 41-42-46 March, Dallas 19-20-21 Marchione, Mike 69 Marko, Anthony 48-49-50 Markray, Derrick 04-05-06 Marsh, Fred 30-31 Marshall, Calvin 07-08 Marshall, Melvin 82-83-84-85 Martin, Brent 97-98-99 Martin, David 41-42-46 Martin, Justin 03 Martin, Rameir 92-93-94 Martin, Robert 71-72-73 Mason, Clarence 58-59-60 Mason, Robert 48-49 Massey, Edmond 04 Matter, Bruce 78-81 Mathews, Fred 67-68-69 Matiscik, Marty 88 Matthews, Willie 76-77-79 Mauer, Rick 01-02-03 Mauk, Wayne 59-60 Maupin, Dennis 69-71 Maupin, Dennis 69-71
Mazzone, Joe 96
May, Charles 69
Mayberry, Terrill 02-03-04-05
Mazur, Jon 99-00-01-02
McBride, Gary 71-72-74
McCarthy, Chad 96-97-98-99
McClain, Dave 59
McClain, Babest 40 McCloud, Robert 40 McClure, Bill 86-87 McClure, Brian 82-83-84-85 McCollough, Carl 34 McCormick, Jeff 79 McCorvey, Tony 85-86-87-88 McCoy, Ed 72-73 McCreary, Bill 85-86 McCullough, Pat 45 McDonald, Dal 87-88-89-90 McElroy, Ryan 91-92-93-94 McFayden, Don 56 McGee, Mike 84-86-87-88 McGrady, Cornelius 01-02-03-04 McKenzie, Jack 69-70 McKenzie, Roger 52 McMann, Albert 20-21-22

McMichael, Dave 71-72-73 McQuaid, James 52-53 McQuigg, Alan 64-65-66 McVeigh, Mentor 27 Meador, Larran 69-70-71 Meczka, Greg 71-72-73 Mee, Gregory 55 Meehan, Greg 83-85 Meek, Brian 80-81 Meek, John 78-79-80-82 Meeker, James 69-70 Mehlow, Harold 39-40-41 Meinhart, Erwin 45 Meister, Don 59-61 Mercurio, Joseph 48 Mergenthal, Arthur 43 Merlitti, Tom 68-69-70 Merritt, Ed 94-95-96-97 Merritt, Ed 94-95-96-97 Merritt, Joe 77-78-79-80 Mershon, J.P. 96-97 Michaud, Mike 87 Mignin, James 29 Miles, Paul 37-38 Miles, Paul 71-72-73 Miller, Dave 81-82-83 Miller, Mark 74-75-76-77 Miller, Roscoe 31 Minnich, Max 46-47-48 Minturn, Brady 06-07-08 Missler, Dick 72 Mitchell, Rick 84-85 Mitchell, Thoral Jr. 52 Mitolo, Jim 76-78 Mkhitarian, Vardan 02-03 Mohler, Glen 37 Mohr, Donald 43-44 Mohr, Estelle 23 Mohr, Rex 79 Molk, Brett 73 Molk, Mark 96 Mollenkopf, Kenneth (Jack) 25-26 Momany, Jack 49-50 Montrie, William 70-71-72 Mooney, Douglas 49-50 Moore, Joe 91 Moore, Kenton 19-20 Moriarty, Tom 74-75 Morgan, Keith 08 Morrill, Robert 56-57-58 Morton, Jason 00-01-02-03 Moscoe, Homer 24-25 Moss, Tom 94 Moton, Joe 79-80 Mower, Lester 30 Mruczkowski, Scott 01-02-03-04 Mulvihill, Pat 44-45 Munson, Brian 83-84 Murnen, Tim 55-56-57 Murray, Ford 31-32-33 Murray, Roger 69-70 Mussil, Edward 39-40 Mustain, Robert 36 Muzi, Greg 73-74 Myles, Will 03-04-05-06

Nartker, Brian 90-91-92 Navarro, Steve 02-03 Neal, Chris 84-85-86 Nearing, Guy 23 Nehlen, Don 55-56-57 Neiman, Rick 81-83-84-85 Nelson, Mark 85-86 Newble, Ryan 03-04 Newlove, Richard 36 Newman, Rick 71-72-74 Newsome, Richard 59-60-61 Newson, Keon 01-02-03-04 Nicholson, John 02-03-04-05 Nickey, Ron 73-74-75 Nicolini, Gene 71 Niemet, Bob 95-96-97-98 Norman, Nick 65 Noyes, Thomas 19-20 Nozak, Al 76 Nussbaum, Joseph 61 Nyitray, P.J. 66-67-68 Nystrom, Drew 04-05-06-07

O

O'Brien, Kevin 89-90-91-92 Obrock, John 74-75-76 Obrovac, George 74-75-76 Obrovac, Mike 74-75-76-77 Obrovac, Nick 74 O'Donnell, William 44

O'Drobinak, Sean 04-05-06-07 Ogilvie, D.J. 88-89-90-91 Olds, Hayden 25-26 O'Leary, Thomas 64-65 Olnhausen, Roland 21 O'Neill, Joe 96-97-98-99 O'Neill, Kevin 94-95-96-97 Orr, Henry 65-66 Orwick, John 31 Osborn, Dale 21 Ostrander, Walter 22-25 Otten, Chip 79-80-81-82 Otten, Mike 85-86-87 Owchar, D.J. 99-00-01-02

Pace, James 45 Pace, Keith 88-89-90 Page, William 55-56-57 Palguta, Richard 52 Palko, Vince 91-92-93-94 Pallo, Mike 56 Palmer, Charles 70 Palsgrove, Dayne 81-82-83 Panczyk, Dave 77-78-79-80 Pankratz, Wally 69 Park, John 77-78-79-80 Parker, Andre 75-76-77 Parker, Michael 93-94 Parker, Tony 84-85-86-87 Parks, Devon 03-04-05 Parks, Lewis 08 Parks, Marques-05-06-07-08 Parks, Winston 39-40 Parkson, Lloyd 51-52 Parmenter, Peter 4 Partridge, Corey-05-06-07-08 Parnell, Tony 90 Pasqualone, Frank 77 Pate, Ben 50-51-52 Pate, Tom 94-95 Patton, Janssen 00-01-02-03 Peacock, Jeff 79 Pearce, Joe 67 Peek, Harold 54-55-56 Pelton, Horace 27 Pemberton, Mack 33 Pencheff, Benny 28 Pencheff, Oscar 32 Peregord, Mike 72 Perrin, Richard 67-68 Penton, Steve 36-37-38 Perry, Charles 56-57-58 Perry, Deaudre 04-05 Perry, Doyt 29-30-31 Perry, James 65-66-67 Perry, Lester 32-33 Peters, Jason 92-93-94 Phelps, Jim 81-82-83 Phillips, Cotton 97 Phillips, Fred 62-63 Phillips, George E. 59-60 Phillips, Jarrad 99-00 Phillips, Leroy 32-33 Piepkow, Teddy 02-03-04-05 Pick, Pete 36 Pilcher, John 23 Pillar, Mark 71 Pinchem, Andre 00 Pittman, William 70-71-72 Place, Robert 23-24 Platt, Damien 97 Platzer, Edward 70 Plusquellic, Donald 70-71 Poe, Howard 30-31 Pohlman, Neil 48-49 Polak, Dave 68-69 Polak, Phil 71-72-73 Polen, Jeff 63 Polen, Jett 63 Polhemus, Jeff 76-77 Polivka, Mark 85-86 Pollock, Andy 96-97-98 Pollock, Kenneth J. 20 Pollock, Ward 42 Pont, Richard 49-50 Pope, P.J. 02-03-04-05 Popek, Louis 50 Popvich, Peter 42 Porowski, James 64-65-66 Potts, James 59-60-61 Potts, Shawn 79-80-81-82 Powell, Gavin 03-04 Powell, Todd 90-91 Powers, Jeff 81 Pratt, Charles 60 Pratt, Robert 63-64-65 Prchlik, Joe 81-82-83-84

Prchlik, Mark 77-78-79-80 Preston, Dave 73-74-75-76 Price, Billy 99 Price, Steve 71-72 Privitera, Angelo 60-61 Pronty, Tyrone 06-07-08 Prosak, Alex 74-75-76-77 Pryfogle, Pete 72 Puchalla, Robert 49 Pullins, Eric 92 Putman, Dan 77

Q Quesinberry, Ralph 40-41-42 Ouinn, Tim 72-73

Raabe, Steve 77-78-79-80

Raberding, Orville 19-20-21-22 Raburn, Britt 68-69 Radenbaugh, Ernest 32 Radich, Charles J. 66-67-68 Radlinski, David 59-60 Raether, Harold 48 Ragland, Tom 83-84 Ramlow, Robert 56-57-58 Ramsey, Charles 58-59 Randolph, Steven 40-41-42 Rankin, Ken 84-85-86-88 Rathburn, Arden 37-38 Ream, Michael 06-07-08 Recla, Norm 83-84-85 Redd, Ray 84-85-86-87 Redd, Robert 98-99-01-02 Redd, Ronnie 91-92-93-94 Reed, Donald 21 Reed, Elwood 34-35 Reese, Jenkins 04 Reese, Ray 56-57-58 Regnier, William 63 Regula, Walter 95 Reicosky Thomas 64-65 Reis, Richard 48 Reublin, Robert 60 Reyman, Ted 50 Reynolds, Jim 73-74 Reynolds, Robert 60-61-62 Reynolds, Roger 61-62 Rice, Jason 08 Rice, Shaun 97 Richards, Paul 82 Riddle, Carlton 39 Rideout, Lester 42-46-47 Rieke, Nick 07-08 Riemland, Iim 84 Riffle, Gene 34-35 Rimas, Mike 71 Ringer, Harold 34-35 Rivers, Jamie 64-65-66 Roberds, Daniel 58-59 Roberts, Jerry 57-58-59 Robertson, Jeff 76 Robilliard, Vernon 49 Robinson, David 43 Robinson, Lynn 64 Robinson, Lynn 64 Robinson, Malcolm 99-00-01 Robinson, William L. 52-53 Rockwell, Ray 80-81-82-84 Rodriguez, Steve 93-94 Roeder, Bill 68-69-70 Roese, David 67-68-69 Rogers, Jacque 95-96 Rogers, Orlando 95 Rogers, Robert 85-86 Rolf, Paul 64-65 Rolwing, Jon 87 Rositano, Wayne 83 Rose, Karl 98-99-00-01 Ross, Mark 88-89-90-91 Ross, Steve 89-90 Ross, Tim 77-78-79-80 Rosser, Carl 78-79-80-81 Rottinghaus, Bud 96 Rottinghaus, Jeff 89-92 Rousey, Norman 50 Rowe, Ben 53-54-55 Rowe, Randy 83 Ruggiero, Anthony 61-62 Ruiter, William 62-63-64 Ruiz, Ruben 05 Ruilo, Mike 77-78-79-80 Runnells, Jeff 02-03 Ruper, John 59-60 Russell, Joe 72-73-74 Russell, Kenneth 54-55-56 Russell, Sturgal 56-57



Rutan, Dean, 83-84 Rutherforg, Craig 06-07-08 Ryder, Bert 22

S

Saam, Robert 42 Sahm, Andy 99-00-01-02 Sak, Chester 41 Saleet, Dan 74-75-77 Saleet, Tom 74-75-76-77 Salimen, Norman 58 Sanders, Steve 02-03-04-05 Sanderson, Jerett 06-07-08 Sandru, Jeff 86-88 Saneholtz, Byron 42 Saxton, Millard 27 Sayles, Daniel 01-02-03-04 Schaefer, Gary 70-71 Schaefer, Joe 06-07-08 Schaetzke, Howard 47-48 Schaller, Ralph 19 Schaller, Willard 31-32-33 Scheidler, Jimmy 06-07-08 Schiedler, Josh 07 Scheig, Paul 50-51-52 Schick, Hugh 52 Schie, Clyde 48-49 Schiets, Dennis 85-86-87 Schindler, Max 58 Schlinder, Albert 41-42-43-46 Schmelzle, George 82-83-84-85 Schmidt, Fred 58 Schmidt, George 44 Schmidt, Peter 48-49 Schmidt, Roger 66-67 Schmiedt, Jacque 44 Schneider, Ricky 97-98-99-00 Schnelker, Robert 47-48-49 Schoeck, Fred 44 Schorejs, Derek 92-93-94-95 Schrage, Arthur 43 Schriner, Dan 82-83-84-85 Schriner, Dan 82-83-84-85 Schriner, Ken 85-86-87 Schumann, Jim 79-80-81-82 Schweitzer, Paul 83-84-85-86 Secor, Willis 47-48-49 Seeley, Paul 89 Seemann, Gary 71-72 Seibert, Steve 76-77 Seiter, David 65-66-67 Shale, Cris 88-89-90 Shanks, Claude 49-50-51 Sharon, Charles 02-03-04-05 Sharpe, LaVelle 03-04-05 Shartle, John 67 Sheehan, Tyler 06-07-08 Sheets, Jim 78-79 Sheets, Steve 96 Sheffer, Robert 31 Shehab, Tom 90 Sheldon, John 46-47-48 Shepherd, Michael 67-68 Sherman, Brian 88-89-90-91 Sherman, Gary 61-62 Sherrell, Mitch 74-75 Shestina, Stuart 70-71 Shetler, Dan 77-78-79-80 Shingleton, Ted 81-82-83 Shinn, Greg 69 Shipman, Brian 77 Shocklee, Joe 68-69-70 Shupe, Thurl 32-33 Sielschott, Lowell 40-41-42 Siesel, Joseph 64-65-66 Silva, Al 68 Silvani, Leroy 48-49-50 Silvi, Paul 85-86 Siminski, Edward 37-38-39 Simmons, Edward 48 Simmons, Robert 69-70 Simms, Shawn 81-82-83-84 Simonds, Rex 49-50-51 Simonton, Steve 04 Sims, Nick 88-89-90-91 Sims, Thomas 63-64-65 Skibbie, Franklin G. 20-21-22-23 Slotterbeck, Robert 23 Smalley, Glenn 51 Smiley, Chris 00 Smith, Allen 89-90 Smith, Andre 87 Smith, Antonio 05-06-07-08 Smith, Chloris L. 20 Smith, Darius 07-08 Smith, Damon 94-95-96 Smith, Donnal 23 Smith, Doug 74-75-76-77

Smith, Eric 86-87-88 Smith, Jeff 75-76 Smith, Kennan 45 Smith, Larry 66-67 Smith, Larry D. 59-60-61 Smith, LeRoy 89-90-91-92 Smith, Tawan 94 Smith, Thomas 04-05-06 Smith, Wayne 62-63 Sniltti, Wayne 62-63 Snell, Fred 48-49 Snider, Monroe III 65 Snyder, Charles 21 Socolofosky, Homer 43 Sofios, Ted 51 Sohn, John 64-65-66 Soskey, Al 37-38 Souliere, Joseph 64-65-66 Southere, Joseph 04-03-0 Southard, Ray 86-87-89 Spann, Tom 74-75 Spencer, Adrien 08 Spencer, Bob 66-68 Spencer, Bob 66-68 Spencer, William 55-56-57 Spengler, John 77-78-79-80 Spilewski, Joseph 59 Spivey, Jermaine 90-94 Spray, Steve 88-89 Sprenkel, Donald 05-06 Standring, Thomas 67-68 Stanley, Glen 07 Stanford, Andrew 04-05-06-07 Stanziale, Joseph 53-54-55 Stark, Andy 81-82 Starks, Eric 95-96 Staten, Darnell 90-92-93 Steele, Archie 37-38-39 Steele, Tom 75-76 Steffy, Shane 06-07-08 Steinke, Kevin 96-97-98-99 Stennett, John 43 Stephan, Rob 73-74 Stephens, Carl 34 Stevenson, Audrey 34-35 Stevenson, Clifford 28-29-30-31 Stevenson, Donald 30-31-32 Stewart, Wayne 36-37-38 Stier, Brian 93 Stokes, Dan 76 Story, Darryl 83-85-86 Stough, Claitus 19 Stough, Lester 19 Stover, Raishaun 03-04 Stover, Trevor 92-93-94-95 Stover, Ty 97 Stover, 19 97 Strasser, Jason 96-97-98-99 Stratton, Larry 81-82-83 Strazinsky, Bill 91 Studer, Albert 61 Studer, Joe 76-77-78 Studer, Steve 72-73-74-75 Studrawa, Greg 86-87 Sturt, Fred 71-72 Sugden, Mike 76-7 Suisham, Shaun 01-02-03-04 Sullivan, Will 98-99 Swain, Ivan 49 Swan, Steve 81-82 Swartz, Paul 32-33 Swartz, Wilbur 24-25 Swearingen, John 27-28-30 Sweigard, Cletus 45 Szlachcic, Mark 89-90-91-92 Szychowski, John 68-69

Τ

Tabler, John 42-46
Tabler, Thomas 39-40-41
Talley, Kevin 81-82
Tate, Trent 84
Taves, Al 44
Taves, Al 44
Taylor, Don 72-73-74-75
Taylor, Greg 79-80-81-82
Taylor, Kevin 71-72-73
Taylor, Titus 79
Teague, Will 00-01-03
Tecco, Don 88
Tenhundfeld, Robert 43
Thacker, Sam 78-79
Thaler, Mike 02-03-04-05
Thomas, Bobby 05
Thomas, Bobby 05
Thomas, Hal 73-74
Thomas, Thomas 51-52
Thompson, Art 73-74-75
Thompson, Rodney 87-88
Thompson, Scott 95
Thompson, Scott 95
Thomoson, Laggie 86-87-88-89
Thourot, Jack 29-30-31

Tippen, Floyd 34
Tipton, Carlos 08
Tiples, Start 81-82-83-84
Tomasello, Jac 78-79-81-82
Tomlinson, Alfred 07
Torresso, Nick 07-08
Toth, Bill 64
Tracy, Andy 92-93-94-95
Traub, Harry 29-30-31
Travis, Arthur 29-30
Travis, Arthur 29-30
Travis, Arthur 69
Treadway, William 44
Treece, Clive 19
Treece, Dale 19
Treece, Larold 28-29
Trenary, Warren 51
Trent, Anthony 63-64
Troyer, Herbert 19
Truchly, Steve 81-82-83
Tunnell, Arch 60-61
Turano, Kyle 00
Turner, Anthony 05-06-07-08
Turner, Dave 72-74
Turner, Fred 86-87
Turner, Trabian 97
Tlyla, Matt 99-00

Timchenko, Joe 04-05

U

Underman, Rick 77-78 Urban, Stanley 43 Urdzik, Dave 68-69 Urschel, Kenneth 20 Usak, Frank 40-41

V

Vail, Robert 19-20
Valentine, Craig 77-79-80-81
Valentine, John 57-58
Valli, Frank 50
Van Atta, Richard 45-46-47
Van Dam, Jason 00
Van Demark, Cutis 07
Van Fleet, Merritt 43
Van Fossen, Doug 87-88
Verdun, Donald 47-48-49
Villapiano, John 71-72
Villapiano, John 71-72
Villapiano, John 71-72
Villapiano, John 76-86-87-88-485
Violet, James 64-65
Violet, William 61-62-63
Viscounte, Ron 86-87-88-89
Volkmer, Leroy 48
Vrvilo, Sinisa 07-08
Van Stein, Mike 70
Vura, Richard 60

W Wagner, Jerry 99-00-01-02

Wagner, Lamont 82-83 Wagner, Walter 52 Wagoner, Richard 64-65-66 Wakefield, Dennis 75-76 Waldron, Nate 05-06-07-08 Walker, Ennis 45-46 Walker, Phil 83-85-86 Wallace, Dwight 64-65 Wallace, Richard 34 Wallace, Roger 71-72-73 Walnsch, Brian 89 Walston, Ricky 04 Ward, Jerry 62-63-64 Ward Mervin 60 Waring, Richard 66 Warner, Bernard 35 Warner, Forrest 26-27 Warren, Rob 01-03-04-05 Washington, Jason 04 Wasserman, James 61-62 Watson, Larry W. 67-68 Watson, Patrick 04-05-06-07 Watson, Willie 95-97-98 Watz, Hal 73 Waugh, Fred 48-50 Waugh, Ronald 43 Weathersby, Leon 97 Weaver, Barry 61-63 Weber, Eugene 58 Weber, Kenneth 33 Weger, Michael 64-65-66 Welch, Mike 83 Welker, Mark 42-46 Wellner, Edward 39-40-41 Wells, Russ 76 Wendel, Dennis 99-00-01-02 Wenstrup, Andy 03-04 Wentling, Cloyce 34 Whalen, Kenneth 60 Wheeler, Bernard 48-49-50 Wheeler, Pierre 26 Whidden, Bill 74-75-76 Whipple, Fred 33 Whitaker, Gary 61-63 White, Bernard 84-85 White, Erik 89-90-91-92 White, Maynard 51 White, Mark 80-81-82 White, Phil 50-51-52 White, Ralph 59-60 White, Terrel, 03-04-05 Whiteside, Earl 61-62 Whitfield, Calvin 88 Wichman, Mark 76-77 Wiener, Doug 76-77-78-79 Wilbourne, Steve 88-89-90-91 Wiley, Calvin 06 Wilke Richard 52 Williams, Brad 03-04-05 Williams, Casey 98-99-00 Williams, Charlie 92-93-94 Williams, Eric 85-86 Williams, Jack 76-77 Williams, Jamaine 95-96-97 Williams, James 99-01-02-03 Williams, John 42 Williams, Junior 95-96-97-98 Williams, Lee 79-80-81-83 Williams, Mel 64 Williams, Roger 06-07-08 Williams, Ronald 59-60 Williams, Stew 64-65-66 Williams, Vernon 89 Wilson, Art 35 Wilson, James 54 Wilson, Myron 71-72-73 Wilson, Terry 88-89-90-91 Windatt, Dave 77-78-79-80 Wingate, Heath 64-65-66 Wingrove, Ryan 99-00-01 Winovich, Pete 04-05-06-07 Winters, Rozell 88-89 Wireman, Vern 68-69-70 Wirick, William 48 Wisser, James 62-63-64 Witte, Bill 71 Witte, Earl 21-22-23 Woedzinski, Mitchell 36 Wohlers, Arthur 32 Wolfe, George 27 Woodland, Jack 46-47-48-49 Workens, James 51 Woullard, Jason 92-93-94-95 Wright, Chris 06-07-08 Wright, Isaac 69-70 Wright, Mike 77-78-79 Wrightsman, Rolland 50-51-52 Wroblewski, Gary 76 Wyans, Charles 51 Wyse, Joe 90-91-92-93

Y

Yanez, Jesus 02-03 Yawberg, Harold 52-53 Yocum, Robin 75-76-77 Yoder, Stanley 41-46 Young, Andre 79-80-81-82 Young, DJ 06-07 Young, Rokes 88-90 Young, Robert 35-36-37 Younkin, Robert 21-22-23-24 Youskievicz, Louis 60-61 Yousef, Gehad 81-82-83-84

Z

Zahn, Wayne 43
Zelina, Matt 88
Zeller, Jason 86-87-88-89
Zelonis, Gary 70-71-72
Ziegler, Richard 50-51
Zimmerman, Shawn 86-89
Zimpfer, Robert 67-68-69
Zolciak, Dennis 66-67-68
Lewis, Godfrey 98-99-01-02
Lewis, Jack 44-47-79
Lewis, James 42-45
Lewis, Norman Brian 58
Lewis, Robert 34



RECORD BOOK • SPIRIT & TRADITION



WHY ORANGE AND BROWN?

Orange and brown have been the school colors at Bowling Green State University since 1914, the first year of classes. Legend has it that Leon Winslow, an industrial arts faculty member, got the idea from watching a women's hat on a bus to nearby Toledo, Ohio. He liked the brown and orange color combination. So, too, did former Cleveland Browns' head coach Paul Brown. Following a trip to BGSU in the 1940s, Brown used the colors for his All-America Conference team.

ALMA MATER

Alma Mater hear us, As we praise thy name Make us worthy sons and daughters Adding to thy fame.

Time will treat you kindly Years from now you'll be Ever dearer in our hearts, Our University.

From your halls of ivy
To the campus scene,
Chimes ring out with gladness
From our dear Bowling Green.

When all is just a mem'ry
Of the by-gone days,
Hear our hymn dear Alma Mater
As thy name we praise.

FIGHT SONG

Forward Falcons, Forward Falcons Fight for victory, Show your spirit, make them fear it Fight for 'ol Bee Gee.

Forward Falcons, Forward Falcons Make the contest keen, Shout out the fame of our mighty name And win for Bowling Green!

AY ZIGGY ZOOMBA

Ay Ziggy Zoomba Zoomba Zoomba Ay Ziggy Zoomba Zoomba Ze Ay Ziggy Zoomba Zoomba Zoomba Ay Ziggy Zoomba Zoomba Zi Roll along you BG warriors Roll along and win for BGSU

Ay Ziggy Zoomba is Bowling Green's unofficial fight song. Gil Fox, an Air Force bombadier in World War II stationed in Italy, brought a loose translation of a Zulu war chant back with him, and since its introduction in 1946 to a campus spirit assembly, it has kept its place in BGSU history. The Falcon football team traditionally sings "Ay Ziggy Zoomba" after each victory.



RECORD BOOK • SPIRIT & TRADITION



Retired Jersey

touchdowns in his career and was selection. He was just the third back in NCAA history to rush for 1,000 or more yards in three consecutive seasons.

Frieda & Freddie Falcon

Frieda and Freddie Falcon are the official mascots of the Bowling Green Falcons. Together with the BGSU cheerleaders, Frieda and Freddie boost spirit at intercollegiate athletic events. Tryouts are held each spring, and winners remain anonymous to the student body until each is "beheaded" at the last home basketball and hockey game. The Freddie Falcon tradition began in 1950 while Frieda Falcon was added for the 1979-80 athletic year.



Why The Falcons?

The only football jersey ever retired The 2008-2009 athletic year marks the at Bowling Green is #29. It was 81st anniversary of Bowling Green's worn by Paul Miles from 1971-73. nickname, Falcons. Before 1927, BG Miles rushed for 3,239 yards and 25 teams were called the Normals or Teachers. Ivan Lake '23 suggested the a three-time first team All-MAC nickname after reading an article on falconry. Lake, managing editor and sports editor of the Sentinel Tribune in Bowling Green at the time, proposed the name change because it fit headline space and because falcons were "the most powerful bird for their size and often attacked birds two or three times their size."





PEACE PIPE AWARD

The Peace Pipe is a traveling award that goes to the winner of the annual gridiron battle between Bowling Green and Toledo. The Peace Pipe tradition actually began on the basketball court during the 1947-48 season. At that time, the teams exchanged a six-foot long wooden peace pipe. The original basketball Peace Pipe disappeared, so, in 1980, the Peace Pipe was reinstated for football with former UT football player Frank Kralik creating the present trophy. Today's Peace Pipe is a smaller version of the original pipe, resting atop a trophy.




ANNIVERSARY AWARD

The Anniversary Award is a traveling award that goes to the winner of the football game between Bowling Green and Kent State. Established in 1985 by the respective alumni departments at BGSU and KSU, the Anniversary Award commemorates the founding of BGSU and KSU in the year 1910.



RECORD BOOK • DOYT L. PERRY STADIUM



Doyt L. Perry Stadium has added lights, a new scoreboard, Field Turf, some chairback seating and the Sebo Athletic Center since 2001

Doyt L. Perry Stadium, with its 24,000 seating capacity, is celebrating its 43rd year as the home of Bowling Green State University football. In 2001 permanent lighting was installed at the venue and home attendance doubled. In 2004, a new scoreboard with video capabilities was installed and new FieldTurf and the Sebo Athletic Center were added for the 2007 season.

Built in 1966 for approximately \$3 million as a replacement for the 43-year-old University Stadium, Perry Stadium had a capacity of 23,272 until bleacher seats were installed in both end zones in 1982 (Those bleatchers have been removed, to give way for the Sebo Athletic Center, giving BGSU the 24,000 current capacity). One of the largest and most attractive athletic facilities in the Mid-American Conference, Perry Stadium set the conference record for single-game attendance.

On Oct. 8, 1983, a huge crowd of 33,527 packed into Perry Stadium for the annual Northwest Ohio rivalry between Bowling Green and Toledo, establishing a school and MAC record for single-game attendance. The Falcons went on to set a season record, breaking

the six-digit figure for five games with a total draw of 100,021. It marked the first time in history that Bowling Green averaged more than 20,000 fans for five home football games.

That figure was topped in 1985, when Bowling Green posted a perfect record (11-0) in the regular season and clinched the MAC Championship by shutting out Toledo at Perry Stadium in November. More than 28,000 fans turned out that day, raising Bowling Green's season attendance to an average of 22,422. In 1994, BG fans bettered the mark of 1985 as 114,802 fans, an average of 22,960, attended the five home games.

In 2003, Falcon faithful attended sellout games against Northern Illinois and Toledo as ESPN broadcast three games live from the facility and brought its weekly college football show, Gameday, to Bowling Green. That year, BGSU averaged more than 21,000 per home game.

Perry Stadium is more than just a football facility. The east side of the stadium includes locker rooms, equipment and training rooms, along with the Athletic Department offices. The west side is the home of the new BGSU Golf Training Center, filled with a 1,200 square foot putting green, locker rooms and hitting bays.

Sitting atop the press box on the west side of the stadium is the plush Stadium Club. The Stadium Club's 106 theatre-type seats provide loyal BGSU fans with the best view of the game. The President's Box, located at the top of the east side of the stadium, provides luxury seating for the University President and her guests, along with other supporters of Falcon football.

The construction of elevators on both sides of the stadium, completed in early 1998, has made the stadium more accessible for all fans. Renovations to all boxes on both sides and the stadium club have taken place over the last few years making for a more "fan-friendly" atmosphere. Bowling Green won the first game ever played in Perry Stadium, defeating Dayton, 13-0, on Oct. 1, 1966. Since that time, the Falcons have won over 66 percent of their home games, compiling a 140-68-6 record in the 214 games played at Perry Stadium.

Total Home Attendance

3,332,597 (an average of 15,572 for 214 home games over the last 43 years)

> Longest Winning Streak 16 (1983-86)

Longest Unbeaten Streak 19 (1991-94)

-175-



RECORD BOOK • PERRY STADIUM RECORDS

PERRY STADIUM RECORDS

Rushing

Attempts 46, Bryant Jones vs. Kent, 10/31/81 Yards 225, Darryl Story vs. Ball State, 11/5/83 TDs 5, Dave Preston vs. Dayton, 9/21/74

Passing

Attempts 59, Brian McClure vs. Toledo, 10/8/83 Completions 59, Brian McClure vs. Toledo, 10/8/83

Yards 440, Ben Roethlisberger (Miami), 12/4/03; 438, Josh Harris vs. Northern Illinois, 10/25/03

TDs 6, Ryan Henry vs. Ball State, 10/22/94

Interceptions 6, Neil Britt (Ball State), 11/5/83; Ryan Henry (BGSU) vs. Louisiana Tech, 8/31/95

Receiving

Receptions 13, Mark Dowdell vs. Central Michigan, 10/29/83 Yards 237, Dave Naumcheff (Ball State), 11/5/83 BGSU: 209, Jeff Groth vs. Grand Valley, 9/23/78

TDs 4, Jeff Groth vs. Grand Valley, 9/23/78

Scoring

Points 30, Dave Preston vs. Dayton, 9/21/74

Field Goals 3, Several, most recently by Shaun Suisham vs. Central Michigan, 10/4/03

Long Plays

Rush 93 yds., Mike McGee vs. Central Michigan, 11/21/87 (TD)

Pass 96 yds., Mark Miller to Dave Dudley vs. San Diego State, 9/25/76 (TD)

Interception 88 yds., Julius Livas vs. Miami, 10/23/71
88 yds., Scott Frazier (Miami), 10/27/90 (TD)
Punt Return 100 yds., Courtney Davis vs Kent, 10/12/96 (TD)

Kickoff Return 94 yds., Leon Weathersby vs. Western Michigan, 10/11/97 (TD)

Punt 81 yds., Cris Shale vs. Ohio, 10/6/90 Field Goal 60 yds., Derek Schorejs vs. Toledo, 10/21/95

Most Points

By BG 72 vs. Ohio, 10/5/02 By Opponent 49, Miami, 12/4/03

In the event that a BGSU player does not hold a record, the top Falcon performance is also listed.

Perry Stadium is named in honor of the man who led Bowling Green to a 77-11-5 record in his 10 years as the head coach of the Falcons. Doyt L. Perry was simply one of the greatest football coaches of his day. His .855 winning percentage over 10 seasons in the 1950s and 1960s remains one of the highest in football history. In fact, Perry is fifth all-time behind Bob Reade (Augustana), Knute Rockne (Notre Dame), Frank Leahy (Notre Dame), and Larry Kehres (Mount Union) in winning percentage among coaches with at least 10 years of service on the collegiate level. Perry served as the BGSU athletic director for seven years (1965-71) after stepping down as football coach.



The football facility at BGSU was formally dedicated as Doyt L. Perry Stadium on Sept. 26, 1992. Present for the ceremony were (l-r) Perry's children D.L., Judy Perry McClain, David and Doyt's wife Loretta. They are joined by John Mahaney, former president of the Board of Trustees, former University President Paul J. Olscamp and former Athletic Director Jack Gregory.

Top 15 Home Crowds 1. 33,527 vs. Toledo, Oct. 8, 1983

vs. N. Illinois, Oct. 25, 2003 31,007 vs. Toledo, Nov. 29, 2003 29,724 vs. Toledo, Oct. 2, 1993 28.110 vs. Toledo, Nov. 16, 1985 27.333 vs. Toledo, Oct. 19, 1991 vs. Toledo, Oct. 9, 1971 26,483 vs. Toledo, Nov. 23, 2001 25,616 vs. Miami, Nov. 15, 2006 10. 25,057# vs. Akron, Sept. 30, 1989 11. 25,000 vs. Akron, Sept. 28, 1985 12. 24,631 vs. Miami, Oct. 29, 1994 vs. Miami, Sept. 24, 1983 13. 24.409 14. 24,194 vs. Miami, Oct. 25, 1975 # first night game

BGSU Home Record

1900
19672-3-0
19684-1-0
19693-2-0
19702-2-1
19713-2-0
19723-1-0
19734-1-0
19744-1-0
19753-2-0
19763-3-0
19772-3-0
19782-3-0
19792-3-0
19802-3-0
19812-2-1
19825-0-0
19834-1-0
19845-0-0
19855-0-0
19864-1-0
19873-2-0
19882-2-0
19893-2-0
19901-1-2
19915-0-0
19925-0-0
19934-0-1
19944-1-0
19952-3-0
19963-2-0
19972-2-0
19984-1-0
19994-1-0
20001-4-0
20014-1-0
20026-0-0
20036-1-0
20045-0-0
20052-3-0
20062-2-0
20074-1-0
20081-4-0
Total
, ,



RECORD BOOK • ATHLETICS HALL OF FAME

Coach, administrator)	Inductee (sport[s])	ducted
Anderson, Harold (coach, administrator) (coach, administrator) (coach, administrator) (baseball) (coach, administrator) (coach, administrator) (baseball) (coach, administrator) (coach) (administrator) (coach) (coac	(basketball)	
(coach, administrator) 1966 Arndt, Larry, '85 baseball) 1996 Bachman, Alva (contributor) 1968 Bachman, Carl, '25 (baskeball, tennis, baseball, track, football) 1996 Backstrom, Paulette, '90 basketball 1995 Bair, Charles, '71 (baseball) 1995 Bair, Charles, '71 (baseball) 1998 Baldwin, George, '47 (football, baseball) 1991 Bayless, Martin, '84 (football) 1989 Bellard, Bruce, '48 (football, wrestling, coach) 1984 (gymasties) 1990 Beyerman, Fred (coach/administrator) 2003 Bianchi, Alfred, '54 (basketball) 1985 Black, Chuck, '79 (basketball) 1987 Black, Chuck, '79 (basketball) 1987 Black, Chuck, '79 (basketball) 1987 Black, Todd, '93 (brack) 1988 Bradshaw, William, '55 (football, track, swimming & diving) 1987 Brizandine, John, '71 (lacrosse) 2008 Brodt, Mel (coach) 1987 Brudzinski, Steve, '41 (football) 1987 Brudzinski, Steve, '41 (football, basketball, golf) 1987 Brudzinski, Steve, '41 (football, basketball, golf) 1973 Casey, Bernard, '61 (braball, irack) 1966 Chapman, Chester, '32 (football, basketball) 1967 Cock, Stephanie, '87 (basketball) 1967 Cock, Stephanie, '87 (basketball) 1977 Collas, Sara '90 (cross country and track) 2006 Cooper, Samuel (coach) 1975 Collas, Sara '90 (cross country and track) 2007 Darrow, James, '60 (basketball) 1977 Darrow, James, '60 (basketball) 1977 Dobek, Robert, '75 (bookey) 1995 Essinger, Carlyn '95 (volleyball) 1975 Dokek, Robert, '75 (bookey) 1996 Darrow, James, '74 (socted) 1997 Dore, Samuel (coach) 1997 Dore, Samuel 2007 Dore, Samuel 2007 Dore, Samuel 2007 Dore, Samuel 2007 Dore, Samuel 3006 Dore, Samuel	(coach, administrator)	1966
Daschan, Alva 1998 1968		1066
Daschan, Alva 1998 1968	Arndt, Larry, '85	1900
Bachman, Carl, '25 basketball, tennis, baseball, track, football)	(baseball)	1996
Bachman, Carl, '25 basketball, tennis, baseball, track, football)	(contributor)	1968
(basketball, tenns, baseball, track, football)	Bachman, Carl. '25	1700
Baldwin, George, 47 (football, baseball) Bayless, Martin, '84 (football, baseball) Bayless, Martin, '84 (football, Bruce, '48 (football, Bruce, '48 (football, Bruce, '48 (football, Bruce, '48 (football, wrestling, coach) Bellard, Bruce, '48 (gymnastics) Beyerman, Fred (coach) Administrator) Bobererman, Fred (coach) Administrator) Bishop, Harold, '40 Basketball) Black, Chuck, '79 (baseball, Buck, '79 (baseball) Black, Chuck, '79 (baseball) Black, Crodd, '93 (track/cross country) Black, Todd, '93 (track/cross country) Black, Rob, '90 (hockey) Black, Rob, '90 (hockey) Bonner, Angelene '90 basketball. Bordner, Wayne, '47 (football, basketball, track) Bradshaw, William, '55 (football, track, swimming & diving) Brizandine, John, '71 (lacrosse) Broud, Mel (coach) Broud, Mel (coach) Brudzinski, Steve, '41 (football, basketball, golf) Casey, Bernard, '61 (football, track) Brudzinski, Steve, '41 (football) Brodtall, basketball, golf) Casey, Bernard, '61 (football, track) Brodtall, Brackball Brodt, Mel Coach) Brodt, Mel Coach) Brodt, Mel Coach) Brodt, Mel Coach) Brodt, Mel Coach, Brodt, '90 Brodt, Mel Coach) Brodt, Mel Coach, Brodt, '90 Brodt, Mel Coach) Brodt, Mel Coach, Brodt, '90 Brodt, Mel Coach, Brodt, '91 Brodt, Mel Cooper, Samuel Cooper, Sam		
Baldwin, George, 47 (football, baseball) Bayless, Martin, '84 (football, baseball) Bayless, Martin, '84 (football, Bruce, '48 (football, Bruce, '48 (football, Bruce, '48 (football, Bruce, '48 (football, wrestling, coach) Bellard, Bruce, '48 (gymnastics) Beyerman, Fred (coach) Administrator) Bobererman, Fred (coach) Administrator) Bishop, Harold, '40 Basketball) Black, Chuck, '79 (baseball, Buck, '79 (baseball) Black, Chuck, '79 (baseball) Black, Crodd, '93 (track/cross country) Black, Todd, '93 (track/cross country) Black, Rob, '90 (hockey) Black, Rob, '90 (hockey) Bonner, Angelene '90 basketball. Bordner, Wayne, '47 (football, basketball, track) Bradshaw, William, '55 (football, track, swimming & diving) Brizandine, John, '71 (lacrosse) Broud, Mel (coach) Broud, Mel (coach) Brudzinski, Steve, '41 (football, basketball, golf) Casey, Bernard, '61 (football, track) Brudzinski, Steve, '41 (football) Brodtall, basketball, golf) Casey, Bernard, '61 (football, track) Brodtall, Brackball Brodt, Mel Coach) Brodt, Mel Coach) Brodt, Mel Coach) Brodt, Mel Coach) Brodt, Mel Coach, Brodt, '90 Brodt, Mel Coach) Brodt, Mel Coach, Brodt, '90 Brodt, Mel Coach) Brodt, Mel Coach, Brodt, '90 Brodt, Mel Coach, Brodt, '91 Brodt, Mel Cooper, Samuel Cooper, Sam	Backstrom Paulatte '90	1966
Baldwin, George, 47 (football, baseball) Bayless, Martin, '84 (football, baseball) Bayless, Martin, '84 (football, Bruce, '48 (football, Bruce, '48 (football, Bruce, '48 (football, Bruce, '48 (football, wrestling, coach) Bellard, Bruce, '48 (gymnastics) Beyerman, Fred (coach) Administrator) Bobererman, Fred (coach) Administrator) Bishop, Harold, '40 Basketball) Black, Chuck, '79 (baseball, Buck, '79 (baseball) Black, Chuck, '79 (baseball) Black, Crodd, '93 (track/cross country) Black, Todd, '93 (track/cross country) Black, Rob, '90 (hockey) Black, Rob, '90 (hockey) Bonner, Angelene '90 basketball. Bordner, Wayne, '47 (football, basketball, track) Bradshaw, William, '55 (football, track, swimming & diving) Brizandine, John, '71 (lacrosse) Broud, Mel (coach) Broud, Mel (coach) Brudzinski, Steve, '41 (football, basketball, golf) Casey, Bernard, '61 (football, track) Brudzinski, Steve, '41 (football) Brodtall, basketball, golf) Casey, Bernard, '61 (football, track) Brodtall, Brackball Brodt, Mel Coach) Brodt, Mel Coach) Brodt, Mel Coach) Brodt, Mel Coach) Brodt, Mel Coach, Brodt, '90 Brodt, Mel Coach) Brodt, Mel Coach, Brodt, '90 Brodt, Mel Coach) Brodt, Mel Coach, Brodt, '90 Brodt, Mel Coach, Brodt, '91 Brodt, Mel Cooper, Samuel Cooper, Sam	(basketball)	1995
Baldwin, George, 47 (football, baseball) Bayless, Martin, '84 (football, baseball) Bayless, Martin, '84 (football, Bruce, '48 (football, Bruce, '48 (football, Bruce, '48 (football, Bruce, '48 (football, wrestling, coach) Bellard, Bruce, '48 (gymnastics) Beyerman, Fred (coach) Administrator) Bobererman, Fred (coach) Administrator) Bishop, Harold, '40 Basketball) Black, Chuck, '79 (baseball, Buck, '79 (baseball) Black, Chuck, '79 (baseball) Black, Crodd, '93 (track/cross country) Black, Todd, '93 (track/cross country) Black, Rob, '90 (hockey) Black, Rob, '90 (hockey) Bonner, Angelene '90 basketball. Bordner, Wayne, '47 (football, basketball, track) Bradshaw, William, '55 (football, track, swimming & diving) Brizandine, John, '71 (lacrosse) Broud, Mel (coach) Broud, Mel (coach) Brudzinski, Steve, '41 (football, basketball, golf) Casey, Bernard, '61 (football, track) Brudzinski, Steve, '41 (football) Brodtall, basketball, golf) Casey, Bernard, '61 (football, track) Brodtall, Brackball Brodt, Mel Coach) Brodt, Mel Coach) Brodt, Mel Coach) Brodt, Mel Coach) Brodt, Mel Coach, Brodt, '90 Brodt, Mel Coach) Brodt, Mel Coach, Brodt, '90 Brodt, Mel Coach) Brodt, Mel Coach, Brodt, '90 Brodt, Mel Coach, Brodt, '91 Brodt, Mel Cooper, Samuel Cooper, Sam	Bair, Charles, '71	
Bellard, Bruce, 48 (football, wrestling, coach) 1984 (football, wrestling, coach) 1984 (gymnastics) 1990 Beyerman, Fred (coach/administrator). 2003 Bianchi, Alfred, '54 (basketball) 1965 Bishop, Harold, '40 (basketball) 1987 Black, Chuck, '79 (basketball) 1987 Black, Chuck, '79 (basketball) 1987 Black, Cross country). 2004 Blackdege, Ronald, '60 (baseball, football) 1972 Blackdege, Ronald, '60 (baseball, football) 1972 Blackdege, Ronald, '60 (baseball, football) 1972 Black, Tangleine '90 basketball 2000 Bordner, Wayne, '47 (football, basketball, track) 1980 Bradshaw, William, '55 (football, track, swimming & diving) 1987 Brizandine, John, '71 (lacrosse). 2008 Brodt, Mel (coach) 1987 Brizandine, John, '71 (lacrosse). 2008 Brodt, Mel (coach) 1987 Brizandine, John, '71 (lacrosse). 2008 Brodt, Mel (coach) 1987 Brizandine, John, '71 (lacrosse). 2008 Brodt, Mel (coach) 1966 Chapman, Chester, '32 (football, basketball, golf) 1973 Casey, Bernard, '61 (football, basketball, golf) 1965 Clucas, Charles, '21 (football, baseball) 1966 Chapman, Chester, '32 (football, baseball) 2001 Cochrane, Mickey 2001	(baseball)	1978
Bellard, Bruce, 48 (football, wrestling, coach) 1984 (football, wrestling, coach) 1984 (gymnastics) 1990 Beyerman, Fred (coach/administrator). 2003 Bianchi, Alfred, '54 (basketball) 1965 Bishop, Harold, '40 (basketball) 1987 Black, Chuck, '79 (basketball) 1987 Black, Chuck, '79 (basketball) 1987 Black, Cross country). 2004 Blackdege, Ronald, '60 (baseball, football) 1972 Blackdege, Ronald, '60 (baseball, football) 1972 Blackdege, Ronald, '60 (baseball, football) 1972 Black, Tangleine '90 basketball 2000 Bordner, Wayne, '47 (football, basketball, track) 1980 Bradshaw, William, '55 (football, track, swimming & diving) 1987 Brizandine, John, '71 (lacrosse). 2008 Brodt, Mel (coach) 1987 Brizandine, John, '71 (lacrosse). 2008 Brodt, Mel (coach) 1987 Brizandine, John, '71 (lacrosse). 2008 Brodt, Mel (coach) 1987 Brizandine, John, '71 (lacrosse). 2008 Brodt, Mel (coach) 1966 Chapman, Chester, '32 (football, basketball, golf) 1973 Casey, Bernard, '61 (football, basketball, golf) 1965 Clucas, Charles, '21 (football, baseball) 1966 Chapman, Chester, '32 (football, baseball) 2001 Cochrane, Mickey 2001	(football, baseball)	1991
Bellard, Bruce, 48 (football, wrestling, coach) 1984 (football, wrestling, coach) 1984 (gymnastics) 1990 Beyerman, Fred (coach/administrator). 2003 Bianchi, Alfred, '54 (basketball) 1965 Bishop, Harold, '40 (basketball) 1987 Black, Chuck, '79 (basketball) 1987 Black, Chuck, '79 (basketball) 1987 Black, Cross country). 2004 Blackdege, Ronald, '60 (baseball, football) 1972 Blackdege, Ronald, '60 (baseball, football) 1972 Blackdege, Ronald, '60 (baseball, football) 1972 Black, Tangleine '90 basketball 2000 Bordner, Wayne, '47 (football, basketball, track) 1980 Bradshaw, William, '55 (football, track, swimming & diving) 1987 Brizandine, John, '71 (lacrosse). 2008 Brodt, Mel (coach) 1987 Brizandine, John, '71 (lacrosse). 2008 Brodt, Mel (coach) 1987 Brizandine, John, '71 (lacrosse). 2008 Brodt, Mel (coach) 1987 Brizandine, John, '71 (lacrosse). 2008 Brodt, Mel (coach) 1966 Chapman, Chester, '32 (football, basketball, golf) 1973 Casey, Bernard, '61 (football, basketball, golf) 1965 Clucas, Charles, '21 (football, baseball) 1966 Chapman, Chester, '32 (football, baseball) 2001 Cochrane, Mickey 2001	Bayless, Martin, '84	
(tootball, wrestling, coach) 1984 legminastics) 1990 Beyerman, Fred (coach/administrator). 2003 Bianchi, Alfred, '54 (basketball) 1965 Bishop, Harold, '40 (basketball) 1987 Black, Chuck, '79 Black, Chuck, '79 Black, Cross country). 2004 Blacked, Cross country). 2004 Blacked, Cross country). 2004 Blacked, Cross country). 1996 Blacked, Cross country). 1996 Blacked, Romald, '60 (baseball, football) 1972 Blacked, '90 (hockey) 1996 Bonner, Angelene '90 basketball, track) 1980 Bradshaw, William, '55 (football, basketball, track) 1980 Bradshaw, William, '55 (football, track, swimming & diving) 1987 Brizandine, John, '71 (lacrosse). 2008 Brodt, Mel (coach) 1987 Brudzinski, Steve, '41 (football) 1967 Buckenmeyer, Charles, '46 (football, basketball, golf) 1973 Casey, Bernard, '61 (football, basketball) 1966 Chapman, Chester, '32 (football, baseball) 1966 Chapman, Chester, '32 (football, baseball) 1967 Cock, Stephanie, '87 (basketball) 2001 Cochrane, Mickey (coach) 1992 Colburn, Robert, '60 (football, tennis) 1977 Collas, Sara '90 Cross country and track) 2006 Cooper, Samuel (coach) 1975 Connigham, Don, '43 (administrator) 1981 Cunningham, Jon, '43 (administrator) 1991 Daniels, Antonio '97 (men's basketball) 1991 Daniels, Antonio '97 (men's basketball) 1995 Cobasketball) 1996 Cobasketball 1999 Cobasketba	(football)	1989
Symmastes 1990	(football, wrestling, coach)	1984
Symmastes 1990	Bender-Cleary, Julie, '84	
(coach/administrator)	Bevermen Fred	1990
Baanch, Altred, '54 basketball 1965 bishop, Harold, '40 basketball 1987 Black, Chuck, '79 (basketball 1987 Black, Todd, '93 track/cross country) 2004 Blacketer, Codd, '93 track/cross country) 1996 Blacketer, Codd, '93 track/cross country) 1996 Blacketer, Codd, '90 tookesy 1996 bonner, Angelene '90 basketball 2000 Bordner, Wayne, '47 (football, basketball, track 1980 Bradshaw, William, '55 (football, basketball, track 1980 Brizandine, John, '71 dacrosse 2008 Brodt, Mel 1987 Brudzinski, Steve, '41 (football 1986 Brudzinski, Steve, '41 1967 Buckenmeyer, Charles, '46 1967 Hotoball 1967 1967 Buckenmeyer, Charles, '46 1967 Gotoball, basketball, golf 1973 Casey, Bernard, '61 1966 Chapman, Chester, '32 1965 Clucas, Charles, '21 1965 Clucas, Charles, '21 1967 Cot, Stephanie, '87 1967 basketball 2001 2001 Cochrane, Mickey 2006 Coohan, Mickey 2006 Coohan, Mickey 2006 Cooper, Samuel 2006 (coach) 1975 Cunningham, Don, '43 1975 Cunningham, Jon, '65 1981 2007 Dariels, Antonio '97 1981 Cunningham, Jay, '65 1981 2007 Darow, James, '60 1982 1985 Gotball 1965 1985 1985 Durie, Fred, '53 1986 1988 Durie, Fred, '53 1988 1988 Durie, Fred, '53 1989 Dyminski, Dave, '74 1988 Durie, Fred, '53 1989 Dyminski, Dave, '74 1988 Duries, Ralph, '58 1988 Ellett, Dave, '84 1988 Heltt, Dave, '84 1988 Dyminski, Dave, '74 1986 Gotoball 1989 Dyminski, Dave, '74	(coach/administrator)	2003
Black, Todd, 93	Bianchi, Alfred, '54	
Black, Todd, 93	(basketball)	1965
Black, Todd, 93	(basketball)	1987
Black, Todd, 93	Black, Chuck, '79	
1996 1996	(baseball)	1987
1996 1996	(track/cross country)	2004
1996 1996	Blackledge, Ronald, '60	
1996 1996	(baseball, tootball)	1972
Bordner, Wayne, '47 (football, basketball, track) 1980 Bradshaw, William, '55 (football, track) 1987 Kootball, track, swimming & diving) 1987 Brizandine, John, '71 (lacrosse) 2008 Brodt, Mel 2008 Brodt, Mel 1987 Brudzinski, Steve, '41 (football) 1967 Buckenmeyer, Charles, '46 (football) basketball, golf) 1973 Casey, Bernard, '61 (football, basketball, golf) 1966 Chapman, Chester, '32 (football, baseball) 1967 Clucas, Charles, '21 (football, baseball) 1967 Cos, Stephanie, '87 basketball) 2001 Cochrane, Mickey (coach) 1992 Colburn, Robert, '60 (football, tennis) 1977 Collas, Sara '90 (cross country and track) 2006 Cooper, Samuel (coach) 1975 Cunningham, Don, '43 43 43 Cunningham, Jay, '65 (football) 1991 Daniels, Antonio '97 1981 1981 C	(hockey)	1996
Bordner, Wayne, '47 (football, basketball, track) 1980 Bradshaw, William, '55 (football, track) 1987 Kootball, track, swimming & diving) 1987 Brizandine, John, '71 (lacrosse) 2008 Brodt, Mel 2008 Brodt, Mel 1987 Brudzinski, Steve, '41 (football) 1967 Buckenmeyer, Charles, '46 (football) basketball, golf) 1973 Casey, Bernard, '61 (football, basketball, golf) 1966 Chapman, Chester, '32 (football, baseball) 1967 Clucas, Charles, '21 (football, baseball) 1967 Cos, Stephanie, '87 basketball) 2001 Cochrane, Mickey (coach) 1992 Colburn, Robert, '60 (football, tennis) 1977 Collas, Sara '90 (cross country and track) 2006 Cooper, Samuel (coach) 1975 Cunningham, Don, '43 43 43 Cunningham, Jay, '65 (football) 1991 Daniels, Antonio '97 1981 1981 C	Bonner, Angelene '90	
(tototall, track). swimming & diving) Brizandine, John, '71 [Jacrosse]. [Jacrosse]. Brodt, Mel (coach). Brodt, Mel (coach). Brudzinski, Steve, '41 (fototall). Buckenmeyer, Charles, '46 (fototall, basketball, golf). Clacas, Charles, '32 (fototall). 1965 Clucas, Charles, '21 (fototall, baseball). 1967 Coe, Stephanie, '87 (basketball). 2001 Cochane, Mickey (coach). 1992 Colburn, Robert, '60 (fototall, tennis). 1977 Collas, Sara '90 (cross country and track). 2006 Cooper, Samuel (coach). 1975 Cunningham, Don, '43 (administrator). 1981 Cunningham, Jay, '65 (fototall). 2007 Daries, Antonio '97 (men's basketball). 2007 Darrow, James, '60 (basketball). 2007 Darrow, James, '60 (basketball). 2007 Darrow, James, '60 (basketball). 2007 DeOrio, Victor, '58 (fototball). 1983 Dunham, Vernon, '49 (fototall). 1989 Durig, Fred, '53 (fototall). 1989 Durig, Fred, '53 (fototall). 1998 Elliet, Dave, '74 (soccer). 1998 Ellis, Crystal, '57 (basketball). 1998 Ellier, Howard, '29 (fototall). 1969	Bordner Wayne '47	2000
(tototall, track). swimming & diving) Brizandine, John, '71 [Jacrosse]. [Jacrosse]. Brodt, Mel (coach). Brodt, Mel (coach). Brudzinski, Steve, '41 (fototall). Buckenmeyer, Charles, '46 (fototall, basketball, golf). Clacas, Charles, '32 (fototall). 1965 Clucas, Charles, '21 (fototall, baseball). 1967 Coe, Stephanie, '87 (basketball). 2001 Cochane, Mickey (coach). 1992 Colburn, Robert, '60 (fototall, tennis). 1977 Collas, Sara '90 (cross country and track). 2006 Cooper, Samuel (coach). 1975 Cunningham, Don, '43 (administrator). 1981 Cunningham, Jay, '65 (fototall). 2007 Daries, Antonio '97 (men's basketball). 2007 Darrow, James, '60 (basketball). 2007 Darrow, James, '60 (basketball). 2007 Darrow, James, '60 (basketball). 2007 DeOrio, Victor, '58 (fototball). 1983 Dunham, Vernon, '49 (fototall). 1989 Durig, Fred, '53 (fototall). 1989 Durig, Fred, '53 (fototall). 1998 Elliet, Dave, '74 (soccer). 1998 Ellis, Crystal, '57 (basketball). 1998 Ellier, Howard, '29 (fototall). 1969	(football, basketball, track)	1980
(tototall, track). swimming & diving) Brizandine, John, '71 [Jacrosse]. [Jacrosse]. Brodt, Mel (coach). Brodt, Mel (coach). Brudzinski, Steve, '41 (fototall). Buckenmeyer, Charles, '46 (fototall, basketball, golf). Clacas, Charles, '32 (fototall). 1965 Clucas, Charles, '21 (fototall, baseball). 1967 Coe, Stephanie, '87 (basketball). 2001 Cochane, Mickey (coach). 1992 Colburn, Robert, '60 (fototall, tennis). 1977 Collas, Sara '90 (cross country and track). 2006 Cooper, Samuel (coach). 1975 Cunningham, Don, '43 (administrator). 1981 Cunningham, Jay, '65 (fototall). 2007 Daries, Antonio '97 (men's basketball). 2007 Darrow, James, '60 (basketball). 2007 Darrow, James, '60 (basketball). 2007 Darrow, James, '60 (basketball). 2007 DeOrio, Victor, '58 (fototball). 1983 Dunham, Vernon, '49 (fototall). 1989 Durig, Fred, '53 (fototall). 1989 Durig, Fred, '53 (fototall). 1998 Elliet, Dave, '74 (soccer). 1998 Ellis, Crystal, '57 (basketball). 1998 Ellier, Howard, '29 (fototall). 1969	Bradshaw, William, '55	
Barchsely. 2008 Brodt, Mel (coach)		
Barchsely. 2008 Brodt, Mel (coach)	Brizandine, John, '71	1707
(coach)	(factossc)	2008
Brudzinski, Steve, '41 (football)		
(tootball)	Rendziecki Store '41	
Cace, Berland, (1) (1) (1) (1) (1) (1) (1) (1) (1) (1)	(football)	1967
Cace, Berland, (1) (1) (1) (1) (1) (1) (1) (1) (1) (1)	Buckenmeyer, Charles, '46 (football backetball golf)	1073
(Tootball) 1965 Clucas, Charles, 21 (football, baseball) 1967 Coe, Stephanie, '87 (basketball) 2001 Cochrane, Mickey (coach) 1992 Colburn, Robert, '60 (football, tennis) 1977 Collas, Sara '90 (cross country and track) 2006 Cooper, Samuel (coach) 1975 Cunningham, Don, '43 (administrator) 1981 Cunningham, Jay, '65 (football) 2007 Darrow, James, '60 (basketball) 2007 Darrow, James, '60 (basketball) 1965 Diefenthaler, Wade '59 (basketball) 2007 Dorrow, James, '60 (basketball) 1975 Dobek, Robert, '75 (hockey) 1983 Dunham, Vernon, '49 (football, basketball) 1989 Durig, Fred, '53 (football) 1975 Dvors, Bob, '65 (basketball) 1975 Dvors, Bob, '65 (basketball) 1989 Dyminski, Dave, '74 (soccer) 1994 Eakins, Ralph, '58 (swimming & diving) 1988 Ellett, Dave, '84 (hockey) 1998 Ellett, Dave, '84 (hockey) 1998 Ellett, Dave, '84 (hockey) 1998 Ellis, Crystal, '57 (basketball) 1971 Einerson, Nelson, '92 (hockey) 1995 Esslinger, Carlyn '95 (volleyball) 2006 Farrell, Pete, '69 (soccer, lacrosse) 1982 Filere, Howard, '29 (football, basketball) 1969	Casey, Bernard, '61	1773
(Tootball) 1965 Clucas, Charles, 21 (football, baseball) 1967 Coe, Stephanie, '87 (basketball) 2001 Cochrane, Mickey (coach) 1992 Colburn, Robert, '60 (football, tennis) 1977 Collas, Sara '90 (cross country and track) 2006 Cooper, Samuel (coach) 1975 Cunningham, Don, '43 (administrator) 1981 Cunningham, Jay, '65 (football) 2007 Darrow, James, '60 (basketball) 2007 Darrow, James, '60 (basketball) 1965 Diefenthaler, Wade '59 (basketball) 2007 Dorrow, James, '60 (basketball) 1975 Dobek, Robert, '75 (hockey) 1983 Dunham, Vernon, '49 (football, basketball) 1989 Durig, Fred, '53 (football) 1975 Dvors, Bob, '65 (basketball) 1975 Dvors, Bob, '65 (basketball) 1989 Dyminski, Dave, '74 (soccer) 1994 Eakins, Ralph, '58 (swimming & diving) 1988 Ellett, Dave, '84 (hockey) 1998 Ellett, Dave, '84 (hockey) 1998 Ellett, Dave, '84 (hockey) 1998 Ellis, Crystal, '57 (basketball) 1971 Einerson, Nelson, '92 (hockey) 1995 Esslinger, Carlyn '95 (volleyball) 2006 Farrell, Pete, '69 (soccer, lacrosse) 1982 Filere, Howard, '29 (football, basketball) 1969	(football, track)	1966
Coe, Stephanie, '87 (basketball)	Chapman, Chester, '32 (football)	1965
Coe, Stephanie, '87 (basketball)	Clucas, Charles, '21	1705
Cochrane, Mickey	(,
Coach 1992 Coach 1992 Coach 1992 Colburn, Robert, '60 (football, tennis) 1977 Collas, Sara '90 (cross country and track) 2006 Cooper, Samuel (coach) 1975 Cunningham, Don, '43 (administrator) 1981 Cunningham, Jay, '65 (football) 1991 Daniels, Antonio '97 (men's basketball) 2007 Darrow, James, '60 (basketball) 1965 Diefenthaler, Wade '59 (basketball) 2007 Darrow, James, '60 1965 Diefenthaler, Wade '59 (basketball) 1977 Dobek, Robert, '75 (hockey) 1983 Dunham, Vernon, '49 (football, basketball) 1989 Durig, Fred, '53 (football) 1975 Dwors, Bob, '65 (basketball) 1998 Dyminski, Dave, '74 (soccer) 1994 Eakins, Ralph, '58 (swimming & diving) 1988 Ellett, Dave, '84 (hockey) 1998 Ellis, Crystal, '57 (basketball) 1971 Emerson, Nelson, '92 (hockey) 1995 Esslinger, Carlyn '95 (volleyball) 2006 Farrell, Pete, '69 (soccer) 1982 Filere, Howard, '29 (football, basketball) 1969 1969 Farrell, Pete, '69 (soccer) 1982 Filere, Howard, '29 (football, basketball) 1969	Coe, Stephanie, '8/	2001
(coach)	Cochrane, Mickey	2001
Conda, Sala 90 Conser, Samuel (coach) 1975 Cunningham, Don, '43 (administrator) 1981 Cunningham, Jay, '65 (football) 1991 Daniels, Antonio '97 (men's basketball) 2007 Darrow, James, '60 Dasketball) 1965 Diefenthaler, Wade '59 (baseball) 1977 Dobek, Robert, '75 (hockey) 1983 Dunham, Vernon, '49 (football) 1977 Dobek, Robert, '75 (hockey) 1983 Dunham, Vernon, '49 (football) 1975 Dobek, Robert, '75 (football) 1975 Dobek, Robert, '75 (football) 1975 Dobek, Robert, '75 (football) 1989 Duning, Fred, '53 (football) 1975 Durng, Fred, '53 (football) 1998 Dyminski, Dave, '74 (soccer) 1998 Elliet, Dave, '84 (hockey) 1998 Elliet, Dave, '84 (hockey) 1998 Ellis, Crystal, '57 (basketball) 1971 Eimerson, Nelson, '92 (hockey) 1995 Esslinger, Carlyn '95 (volleyball) 2006 Farrell, Pete, '69 (soccer, Lacrosse) 1982 Fibrer, Howard, '29 (football, basketball) 1969	(coach)	1992
Conda, Sala 90 Conser, Samuel (coach) 1975 Cunningham, Don, '43 (administrator) 1981 Cunningham, Jay, '65 (football) 1991 Daniels, Antonio '97 (men's basketball) 2007 Darrow, James, '60 Dasketball) 1965 Diefenthaler, Wade '59 (baseball) 1977 Dobek, Robert, '75 (hockey) 1983 Dunham, Vernon, '49 (football) 1977 Dobek, Robert, '75 (hockey) 1983 Dunham, Vernon, '49 (football) 1975 Dobek, Robert, '75 (football) 1975 Dobek, Robert, '75 (football) 1975 Dobek, Robert, '75 (football) 1989 Duning, Fred, '53 (football) 1975 Durng, Fred, '53 (football) 1998 Dyminski, Dave, '74 (soccer) 1998 Elliet, Dave, '84 (hockey) 1998 Elliet, Dave, '84 (hockey) 1998 Ellis, Crystal, '57 (basketball) 1971 Eimerson, Nelson, '92 (hockey) 1995 Esslinger, Carlyn '95 (volleyball) 2006 Farrell, Pete, '69 (soccer, Lacrosse) 1982 Fibrer, Howard, '29 (football, basketball) 1969	(football tennis)	1977
(cross country and track). 2006 Cooper, Samuel (coach)	Collas, Sara '90	
(coach) 19/5 (coach) 19/5 (coach) 19/6 (administrator) 1981 (administrator) 1981 (cunningham, Jay, '65 (football) 1991 Daniels, Antonio '97 (men's basketball) 2007 Darrow, James, '60 (basketball) 1965 Diefenthaler, Wade '59 (baseball) 2007 DeOrio, Victor, '58 (football) 197 Dobek, Robert, '75 (hockey) 1983 Dunham, Vernon, '49 (football, basketball) 1989 Durig, Fred, '53 (football) 1975 Dwors, Bob, '65 (basketball) 1998 Dyminski, Dave, '74 (socce) 1994 Eakins, Ralph, '58 Ellett, Dave, '84 (hockey) 1988 Ellett, Dave, '84 (hockey) 1998 Ellett, Dave, '84 (hockey) 1998 Ellist, Crystal, '57 (basketball) 1971 Einerson, Nelson, '92 (hockey) 1995 Esslinger, Carlyn '95 (volleyball) 2006 Farrell, Pete, '69 Soccer, lacrosse) 1982 Fibrer, Howard, '29 (football, baseball) 1969	(cross country and track)	2006
Cumingham, Jay, 0.5 (Gootball) 1991 Daniels, Antonio '97 (men's basketball) 2007 Darrow, James, '60 (basketball) 1965 Diefenthaler, Wade '59 (baseball) 2007 DeOrio, Victor, '58 (football) 1977 Dobek, Robert, '75 (hockey) 1983 Dunham, Vernon, '49 (football) 3asketball) 1989 Durig, Fred, '53 (football) 1975 Dwors, Bob, '65 (basketball) 1998 Durig, Fred, '53 (football) 1998 During, Fred, '54 (soccer) 1994 Eakins, Ralph, '58 (swimming & diving) 1988 Ellett, Dave, '84 (hockey) 1998 Ellis, Crystal, '57 (basketball) 1971 Emerson, Nelson, '92 (hockey) 1995 Esslinger, Carlyn '95 (volleyball) 2006 Farrell, Pete, '69 (soccer, lacrosse) 1982 Filrer, Howard, '29 (football) basketball) 1969	(coach)	1975
Cumingham, Jay, 0.5 (Gootball) 1991 Daniels, Antonio '97 (men's basketball) 2007 Darrow, James, '60 (basketball) 1965 Diefenthaler, Wade '59 (baseball) 2007 DeOrio, Victor, '58 (football) 1977 Dobek, Robert, '75 (hockey) 1983 Dunham, Vernon, '49 (football) 3asketball) 1989 Durig, Fred, '53 (football) 1975 Dwors, Bob, '65 (basketball) 1998 Durig, Fred, '53 (football) 1998 During, Fred, '54 (soccer) 1994 Eakins, Ralph, '58 (swimming & diving) 1988 Ellett, Dave, '84 (hockey) 1998 Ellis, Crystal, '57 (basketball) 1971 Emerson, Nelson, '92 (hockey) 1995 Esslinger, Carlyn '95 (volleyball) 2006 Farrell, Pete, '69 (soccer, lacrosse) 1982 Filrer, Howard, '29 (football) basketball) 1969	Cunningham, Don, '43	
Cumingham, Jay, 0.5 (Gootball) 1991 Daniels, Antonio '97 (men's basketball) 2007 Darrow, James, '60 (basketball) 1965 Diefenthaler, Wade '59 (baseball) 2007 DeOrio, Victor, '58 (football) 1977 Dobek, Robert, '75 (hockey) 1983 Dunham, Vernon, '49 (football) 3asketball) 1989 Durig, Fred, '53 (football) 1975 Dwors, Bob, '65 (basketball) 1998 Durig, Fred, '53 (football) 1998 During, Fred, '54 (soccer) 1994 Eakins, Ralph, '58 (swimming & diving) 1988 Ellett, Dave, '84 (hockey) 1998 Ellis, Crystal, '57 (basketball) 1971 Emerson, Nelson, '92 (hockey) 1995 Esslinger, Carlyn '95 (volleyball) 2006 Farrell, Pete, '69 (soccer, lacrosse) 1982 Filrer, Howard, '29 (football) basketball) 1969	(administrator)	1981
Daniels, Antonio '9' (men's basketball) 2007 Darrow, James, '60 (basketball) 1965 Diefenthaler, Wade '59 (baseball) 2007 DeOrio, Victor, '58 (football) 1977 Dobek, Robert, '75 (hockey) 1983 Dunham, Vernon, '49 (football) 1989 Durig, Fred, '53 (football) 1989 Durig, Fred, '53 (football) 1989 Durig, Fred, '54 (football) 1989 Durig, Fred, '55 (basketball) 1998 Durins, Bob, '65 (basketball) 1998 Dyminski, Dave, '74 (soccer) 1994 Eakins, Ralph, '58 (swimming & diving) 1988 Ellett, Dave, '84 (hockey) 1998 Ellis, Crystal, '57 Dasketball) 1971 Eimerson, Nelson, '92 (hockey) 1995 Esslinger, Carlyn '95 (volleyball) 2006 Farrell, Pete, '69 (soccer, lacrosse) 1982 Filiere, Howard, '29 (football, baseball) 1969	(football)	
(men's basketball) 2007 Darrow, James, '60 (basketball) 1965 Diefenthaler, Wade '59 (baseball) 2007 DeOrio, Victor, '58 (football) 1977 Dobek, Robert, '75 (hockey) 1983 Dunham, Vernon, '49 (football) 1989 Durig, Fred, '53 (football) 1975 Dwors, Bob, '65 (basketball) 1998 Dyminski, Dave, '74 (soccer) 1998 Eilkins, Ralph, '58 (swimming & diving) 1988 Eillett, Dave, '84 (hockey) 1998 Eilkis, Crystal, '57 (basketball) 1971 Eimerson, Nelson, '92 (hockey) 1995 Esslinger, Carlyn '95 (volleyball) 2006 Farrell, Pete, '69 (soccer, lacrosse) 1982 Filrer, Howard, '29 (football, basketball) 2006 Farrell, Pete, '69 (soccer, lacrosse) 1982 Filrer, Howard, '29 (football, basketball) 1969	Daniels, Antonio '9'/	
Darrow, James, 60 (basketball)	(men's basketball)	2007
(baseball)	(basketball)	1965
(baseball)	Diefenthaler, Wade '59	- 55
Dobek, Robert, '75 1983 h(nockey) 1983 Dunham, Vernon, '49 (football, basketball) 1989 Durig, Fred, '53 (football) 1975 Dwors, Bob, '65 basketball) 1998 Dyminski, Dave, '74 (soccer) 1994 Eakins, Ralph, '58 (swimming & diving) 1988 Ellett, Dave, '84 (hockey) 1998 Ellis, Crystal, '57 (basketball) 1971 Eimerson, Nelson, '92 (hockey) 1995 Esslinger, Carlyn '95 (volleyball) 2006 Farrell, Pete, '69 (soccer, lacrosse) 1982 Fihere, Howard, '29 (football, baskeball) 1969	(baseball)	2007
Dobek, Robert, '75 1983 h(nockey) 1983 Dunham, Vernon, '49 (football, basketball) 1989 Durig, Fred, '53 (football) 1975 Dwors, Bob, '65 basketball) 1998 Dyminski, Dave, '74 (soccer) 1994 Eakins, Ralph, '58 (swimming & diving) 1988 Ellett, Dave, '84 (hockey) 1998 Ellis, Crystal, '57 (basketball) 1971 Eimerson, Nelson, '92 (hockey) 1995 Esslinger, Carlyn '95 (volleyball) 2006 Farrell, Pete, '69 (soccer, lacrosse) 1982 Fihere, Howard, '29 (football, baskeball) 1969	(football)	1977
(hockey) 1983 Dunham, Vernon, '49 (football, basketball) 1989 Durig, Fred, '53 (football) 1975 Dwors, Bob, '65 basketball) 1998 Dyminski, Dave, '74 (soccer) 1994 Eakins, Ralph, '58 (swimming & diving) 1988 Elliet, Dave, '84 (hockey) 1998 Ellis, Crystal, '57 tbasketball] 1971 Emerson, Nelson, '92 (hockey) 1995 Esslinger, Carlyn '95 (volleyball) 2006 Farrell, Pete, '69 (soccer, lacrosse) 1982 Filtere, Howard, '29 (football, basketball) 1969	Dobek, Robert, '75	
Dung, Fred, 53 (football) 1975 Dwors, Bob, 65 (basketball) 1998 Dyminski, Dave, 74 (soccer) 1994 Eakins, Ralph, 58 (swimming & diving) 1988 Ellett, Dave, 74 (hockey) 1998 Ellis, Crystal, '57 (basketball) 1971 Emerson, Nelson, '92 (hockey) 1995 Esslinger, Carlyn '95 (volleyball) 2006 Farrell, Pete, '69 (soccer, lacrosse) 1982 Filtere, Howard, '29 (football, basketball) 1969	(hockey)	1983
Dung, Fred, 53 (football) 1975 Dwors, Bob, 65 (basketball) 1998 Dyminski, Dave, 74 (soccer) 1994 Eakins, Ralph, 58 (swimming & diving) 1988 Ellett, Dave, 74 (hockey) 1998 Ellis, Crystal, '57 (basketball) 1971 Emerson, Nelson, '92 (hockey) 1995 Esslinger, Carlyn '95 (volleyball) 2006 Farrell, Pete, '69 (soccer, lacrosse) 1982 Filtere, Howard, '29 (football, basketball) 1969	(football, basketball)	1989
Dwors, Bob, '65 basketball 1998 Dyminski, Dave, '74 (soccer) Isakins, Ralph, '58 (swimming & diving) 1988 Ellett, Dave, '84 (hockey) 1998 Ellis, Crystal, '57 basketball 1971 Emerson, Nelson, '92 1905 195 Esslinger, Carlyn '95 (volleyball) 2006 Farrell, Pete, '69 (soccer, lacrosse) 1982 Filiere, Howard, '29 (football, baskeball) 1969	Durig, Fred, '53	
(basketball) 1998 Dyminski, Dave, '74 (soccer) 1994 Eakins, Ralph, '58 (swimming & diving) 1988 Eillett, Dave, '84 (hockey) 1998 Eillis, Crystal, '57 (basketball) 1971 Emerson, Nelson, '92 (hockey) 1995 Esslinger, Carlyn '95 (volleyball) 2006 Farrell, Pete, '69 (soccer, lacrosse) 1982 Filiere, Howard, '29 (football, baskeball) 1969	(rootball)	1975
Dyminski, Dave, 74 (soccer) 1994 Eakins, Ralph, 58 (swimming & diving) Ellett, Dave, 84 1988 Ellett, Dave, 94 1998 Ellit, Crystal, 57 1998 (basketball) 1971 Emerson, Nelson, 92 1995 (bockey) 1995 Esslinger, Carlyn '95 (volleyball) 2006 Farrell, Pete, 76 (soccer, lacrosse) 1982 Filtere, Howard, '29 (football, baskeball) 1969 1969	(basketball)	1998
(soccer) 1994 Eakins, Ralph, '58 (swimming & diving) 1988 Ellett, Dave, '84 (hockey) 1998 Ellis, Crystal, '57 192 195 basketball 1971 1971 Emerson, Nelson, '92 1995 1995 Esslinger, Carlyn '95 (volleyball) 2006 Farrell, Pete, '69 (soccer, lacrosse) 1982 Filiere, Howard, '29 (football, basketball) 1969	Dyminski, Dave, '74	
(swimming & diving) 1988 Ellett, Dave, '84 1988 (hockey) 1998 Ellis, Crystal, '57 1908 (basketball) 1971 Eimerson, Nelson, '92 1905 hockey) 1995 Esslinger, Carlyn '95 (volleyball) evolleyball 2006 Farrell, Petc, '69 (soccer, lacrosse) 1982 Filiere, Howard, '29 (football, baskeball) 1969	(soccer)	1994
Ellett, Dave, '84 (hockey) 1998 Ellis, Crystal, '57 (basketball) 1971 Eimerson, Nelson, '92 (hockey) 1995 Esslinger, Carlyn '95 (volleyball) 2006 Farrell, Pete, '69 (soccer, lacrosse) 1982 Filiere, Howard, '29 (football, basketball) 1969	(swimming & diving)	1988
(basketball) 19/1 Emerson, Nelson, '92 (hockey) 1995 Esslinger, Carlyn '95 (volleyball) 2006 Farrell, Pete, '69 600ccer, lacrosse) Filiere, Howard, '29 1982 Filorer, Howard, '29 1969	Ellett, Dave, '84	
(basketball) 19/1 Emerson, Nelson, '92 (hockey) 1995 Esslinger, Carlyn '95 (volleyball) 2006 Farrell, Pete, '69 600ccer, lacrosse) Filiere, Howard, '29 1982 Filorer, Howard, '29 1969	(nockey)	1998
Emerson, Nelson, '92 (hockey) 1995 Esslinger, Carlyn '95 2006 (volleyball) 2006 Farrell, Petc, '69 (soccer, lacrosse) 1982 Filiere, Howard, '29 (football, basketball, baseball) 1969	(basketball)	1971
(voileyball) 2006 Farrell, Pete, '69 1982 Filiere, Howard, '29 1982 (football, basketball, baseball) 1969	Emerson Nelson '92	
(voileyball) 2006 Farrell, Pete, '69 1982 Filiere, Howard, '29 1982 (football, basketball, baseball) 1969	Esslinger, Carlyn '95	1995
Farrell, Pete, '69 (soccer, lacrosse)		
(TOOTDail, DasketDail, DaseDail)1969	Farrell, Pete, '69	1000
(TOOTDail, DasketDail, DaseDail)1969	Filiere, Howard. '29	1982
	(football, basketball, baseball)	1969

(gymnastics)
Galley Garry '84
(hockey)
(basketball)
(football)
Gray, Wyndol, '46 (basketball)1964
Green, Joseph, '70 (football, wrestling)1975
Greer, David, '83
(basketball)
(administrator)
(football, baseball)1984
Haas, Gary, '74 (baseball)
Harshman, Ralph
(contributor)
(track)
(football, track)
Hecker Jack '56
(football) 1964 Hershiser, Orel, '80 (baseball) 1985
(baseball)
(hockey)1988
Holzinger, Brian, '95 (hockey)2005
Hoppel, James, '61 (wrestling)
Hunter, Stan, '86
(football)
(football, basketball)
Jackson, Carlos, '58 (football, track)1977 Jamison, Kim, '85
Jamison, Kim, '85
(track)
(football, basketball, baseball, track)1968 Keefe, Bob,
(coach)
Kepler, Donald, '57 (swimming & diving, golf)1972
Klein, Steve '96
(soccer)
Knierim, James, '48 (football, basketball, baseball)
(baseball)
(baseball)
(baseball) 19/6 Koester, Phil, '84 (swimming & diving) 1990 Komives, Howard, '64
(baseball) 19/6 Koester, Phil, '84 (swimming & diving) 1990 Komives, Howard, '64
(baseball) 19/6 Koester, Phil, '84 (swimming & diving) 1990 Komives, Howard, '64
(bascball) 19/6 Koester, Phil, '84 (swimming & diving) 1990 Komives, Howard, '64 1970 1970 Kruizich, Gary, '87 (hockey) 1994 Kubiak, Leo, '48 1974 1974
(bascball) 19/6 Koester, Phil, '84 (swimming & diving) 1990 Komives, Howard, '64 (basketball) 1970 Kruzich, Gary, '87 (hockey) 1994 Kubiak, Leo, '48 (basketball, baseball) 1974 Ladd, James, '54
(bascball)
(bascball) 19/6 Koester, Phil, '84 (swimming & diving) 1990 Komives, Howard, '64 (basketball) 1970 Kruzich, Gary, '87 (hockey) 1994 Kubiak, Leo, '48 (basketball, baseball) 1974 Ladd, James, '54 (football, basketball, track) 1969 Lake, Ivan, '24 (football, tennis, contributor) 1964 Landis, Paul 1969 1969
(bascball) 19/6 Koester, Phil, '84 (swimming & diving) 1990 Komives, Howard, '64 (basketball) 1970 Kruzich, Gary, '87 (hockey) 1994 Kubiak, Leo, '48 (basketball, baseball) 1974 Ladd, James, '54 (football, basketball, track) 1969 Lake, Ivan, '24 (football, tennis, contributor) 1964 Landis, Paul 1969 1969
(bascball) 19/6 Koester, Phil, '84 (swimming & diving) 1990 Komives, Howard, '64 (basketball) 1970 Kruzich, Gary, '87 (hockey) 1994 Kubiak, Leo, '48 (basketball, baseball) 1974 Ladd, James, '54 (football, basketball, track) 1969 Lake, Ivan, '24 (football, tennis, contributor) 1964 Landis, Paul (coach) 1966 LaPrise, Gary, '65 1070
(bascball)
(bascball)
(bascball)
(bascball) 1976 Koester, Phil, '84 (swimming & diving) 1990 Komives, Howard, '64 (basketball) 1970 Kruzich, Gary, '87 (hockey) 1994 Kubiak, Leo, '48 1974 Ladd, James, '54 1969 Lake, Ivan, '24 1969 (football, basketball, track) 1969 Lake, Ivan, '24 1964 Landis, Paul 1966 LaPrise, Gary, '65 (swimming & diving) 1970 Leaver, Brain '94 1960 Leirman, Macs, '30 (football) 2006 Leirman, Macs, '30 (football, baseball) 1971 Lessig, Nikki, '95 (rack) 2005
(bascball)
(baschall)
(baschall)
(bascball)
(bascball)
(bascball)
(baschall)

(football, wrestling)
(swimming & diving) 1997
McClain, Dave, '60
(football)
(football)1991
McCulloch, Josie '94
(swimming)
McCullough, Mike, '68 (golf)1990
McDonald, Jim '59
(men's basketball)
McDowell, Roger, '83
(baseball) 1988 McGuire, Megan '89 (women's basketball and volleyball) 2006
(women's basketball and volleyball) 2006
McPhee, George, '82
(hockey)
Mepham, Dennis '80 (soccer)
Mika, Lisa '92
(volleyball) 2004 Miles, Paul, '74
Miles, Paul, '74
(football, baseball)
Miller, Mark, '78 (football)
Minnich, Max. '49
(basketball, football, track)
Miwa, Vicki '88
softball 2001 Mollenkopf, Kenneth, '31 Chaschell football 1065
(baseball, football)
Morrow, Kenneth, '79
(nockey)
Morrow, Kenneth, '/9 (hockey)
Murphy, Laura, '85
(track/ cross country)1991
Murray, Ford, '35 (football, basketball, baseball, track)
Motycka, Jackie, '89
(Motycka, Jackie, '89) (basketball)
Nehlen, Don, '58
(coach, football, baseball)
(basketball, football, tennis)
(DaseDall)1980
Ötten, Donald, '46 (basketball) 1966 Otten, Mac, '49 (basketball) 1979 Owen, Larry, '77 1979
Otten, Mac, '49
(basketball)
Owen, Larry, '77 (baseball)
Palko Vince '94
Palko Vince '94
Palko, Vince '94 (football)
Palko, Vince '94 2006 (football) 2006 Palmer, Dennis, '66 (wrestling) 1979
Palko, Vince '94 2006 (football) 2006 Palmer, Dennis, '66 (wrestling) 1979
Palko, Vince '94 (football) 2006 Palmer, Dennis, '66 (wrestling) Palmisano, Gary, '74 (soccer, coach) 1998 1998
Palko, Vince '94 (football) 2006 Palmer, Dennis, '66 (wrestling) Palmisano, Gary, '74 (soccer, coach) 1998 1998
Palko, Vince '94 (football) 2006 Palmer, Dennis, '66 1979 yerstling) 1979 Palmisano, Gary, '74 (soccer, coach) 1998 Parks, Greg (hockey) 2002 Patteron, Chard '96 2002
Palko, Vince '94 (football)
Palko, Vince '94 (football) 2006 Palmer, Dennis, '66 (wrestling) 1979 1979 Palmisano, Gary, '74 (soccer, coach) 1998 Parks, Greg (hockey) 2002 Patreson, Cheryl, '96 (swimming) 2008 Payak, John, '49 Dasketball 1974
Palko, Vince '94 (football)
Palko, Vince '94 (football) 2006 Palmer, Dennis, '66 1979 Verestling) 1979 Palmisano, Gary, '74 (soccer, coach) 1998 Parks, Greg (hockey) 2002 Patteson, Cheryl, '96 (swimming) 2008 Payak, John, '49 (basketball) 1974 Perry, Charles E., '59 (football) 1986
Palko, Vince '94 (football) 2006 Palmer, Dennis, '66 1979 Verestling) 1979 Palmisano, Gary, '74 (soccer, coach) 1998 Parks, Greg (hockey) 2002 Patteson, Cheryl, '96 (swimming) 2008 Payak, John, '49 (basketball) 1974 Perry, Charles E., '59 (football) 1986 Perry, Doyt, '32 (coach, administrator, football) 1971
Palko, Vince '94 (football) 2006 Palmer, Dennis, '66 1979 Verestling) 1979 Palmisano, Gary, '74 (soccer, coach) 1998 Parks, Greg (hockey) 2002 Patteson, Cheryl, '96 (swimming) 2008 Payak, John, '49 (basketball) 1974 Perry, Charles E., '59 (football) 1986 Perry, Doyt, '32 (coach, administrator, football) 1971
Palko, Vince '94 (football) 2006 Palmer, Dennis, '66 (wrestling) 1979 1979 Palmisano, Gary, '74 (soccer, coach) 1998 Parks, Greg (hockey) 2002 Patteson, Cheryl, '96 (swimming) 2008 Rayak, John, '49 (basketball) 1974 Perry, Charles E., '59 (football) 1986 Perry, Doyt, '32 (coach, administrator, football) 1971 Piatkowski, Walt, '68 (basketball) 1989
Palko, Vince '94 (football) 2006 Palmer, Dennis, '66 (wrestling) 1979 1979 Palmisano, Gary, '74 (soccer, coach) 1998 Parks, Greg (hockey) 2002 Patteson, Cheryl, '96 (swimming) 2008 Rayak, John, '49 (basketball) 1974 Perry, Charles E., '59 (football) 1986 Perry, Doyt, '32 (coach, administrator, football) 1971 Piatkowski, Walt, '68 (basketball) 1989
Palko, Vince '94 (football) 2006 Palmer, Dennis, '66 1979 Verrestling) 1979 Palmisano, Gary, '74 (soccer, coach) 1998 Parks, Greg (hockey) 2002 Patteson, Cheryl, '96 (swimming) 2008 Payak, John, '49 (boasketball) 1974 Perry, Charles E., '59 (football) 1986 Perry, Doyt, '32 (coach, administrator, football) 1971 Piatkowski, Walt, '68 1971 Piakowski, Walt, '68 1989 John Piper (coach) Peiffer, Mary '88 2001
Palko, Vince '94 (football) 2006 Palmer, Dennis, '66 (wrestling) 1979 Palmisano, Gary, '74 (soccer, coach) 1998 Parks, Greg (hockey) 2002 Patreson, Cheryl, '96 (swimming) 2008 Payak, John, '49 (basketball) 1974 Perry, Charles E., '59 (football) 1986 Perry, Doyt, '32 (coach, administrator, football) 1971 Piatkowski, Walt, '68 (basketball) 1989 John Piper (coach) 2001 Piciffer, Mary '88 (swimming & diving) 1997
Palko, Vince '94 (football) 2006 Palmer, Dennis, '66 1979 Varestling) 1979 Palmisano, Gary, '74 (soccer, coach) 1998 Parks, Greg (hockey) 2002 Patteson, Cheryl, '96 (swimming) 2008 Payak, John, '49 (boaketball) 1974 Perry, Charles E., '59 (football) 1986 Perry, Doyt, '32 (coach, administrator, football) 1971 Piatkowski, Walt, '68 (basketball) 1989 John Piper (coach) 2001 Pédiffer, Mary '88 (swimming & diving) 1997 Popovich, Linda, '90 1997 Popovich, Linda, '90 1997
Palko, Vince '94 (football) 2006 Palmer, Dennis, '66 1979 Varestling) 1979 Palmisano, Gary, '74 (soccer, coach) 1998 Parks, Greg (hockey) 2002 Patteson, Cheryl, '96 (swimming) 2008 Payak, John, '49 (boaketball) 1974 Perry, Charles E., '59 (football) 1986 Perry, Doyt, '32 (coach, administrator, football) 1971 Piatkowski, Walt, '68 (basketball) 1989 John Piper (coach) 2001 Pédiffer, Mary '88 (swimming & diving) 1997 Popovich, Linda, '90 1997 Popovich, Linda, '90 1997
Palko, Vince '94 (football) 2006 Palmer, Dennis, '66 (wrestling) 1979 Palmisano, Gary, '74 (soccer, coach) 1998 Parks, Greg (hockey) 2002 Patteson, Cheryl, '96 (swimming) 2008 Payak, John, '49 (basketball) 1974 Perry, Charles E., '59 (football) 1986 (coach, administrator, football) 1971 Piatkowski, Walt, '68 (basketball) 1989 John 'Piper (coach) 2001 Pfeiffer, Mary '88 (swimming & diving) 1997 Popovich, Linda, '90 (volleyball) 1995 Preston, Dave, '77 (football) 1995 Preston, Dave, '77
Palko, Vince '94 (football) 2006 Palmer, Dennis, '66 (wrestling) 1979 Palmisano, Gary, '74 (soccer, coach) 1998 Parks, Greg (hockey) 2002 Patteson, Cheryl, '96 (swimming) 2008 Payak, John, '49 (basketball) 1974 Perry, Charles E., '59 (football) 1986 Perry, Doyt, '32 (coach, administrator, football) 1971 Piatkowski, Walt, '68 (basketball) 1989 John Piper (coach) 2001 Piciffer, Mary '88 (swimming & diving) 1997 Popovich, Linda, '90 (volleyball) 1995 Preston, Dave, '77 (football) 1982 Preston, Dave, '77 (football) 1982 Preston, Dave, '77 (football) 1982 Paramlow, Bob '59
Palko, Vince '94 (football)

C-1: I/	
Schoeni, Ken	1006
(administrator) Scott, Talita '94	1996
(basketball)	2007
(basketball) Shale, Cris, '90	2007
(football)	1006
Share, Charles, '50	1)) ()
(basketball)	1964
Sharp, Glenn	
(equipment manager)	1982
Siegferth, Joseph, '48	
Siegferth, Joseph, '48 (basketball)	. 1972
Siminski, Edward, '40	
(football)	. 1965
Simpson, Charles '65	
(gymnastics coach)	.2007
Sink, Sidney, '71	
(track/cross country)	. 1976
Skibbie, Franklin, '26	
(football, basketball, baseball,	
tennis, track)	. 1964
Smith, Doug, '78	
(football)	. 1986
Smith, Larry, '62	
(football)	1991
Spengler, John, '82	
Špengler, John, '82 (football, golf)	1989
Steller, Warren	
(coach)	1965
Stevenson, Clifford, '32	10:-
	1967
Stough, Claitus, '20	1004
(football, basketball, baseball)	. 1991
Stubbs, Tom '49	200-
(swimming and diving)	200 /
Sturt, Fred, '73	. 1992
(football)	1 772
Szlachcic, Mark '93 (football)	. 2003
Croboby Andrea (90	2003
Šzekely, Andrea '89	. 2001
swimming	2001
(men's cross country)	. 2007
Thurmond, Nate, '63	2007
(backetball)	. 1975
(basketball) Tracy, Andy '96	1775
(baseball and football)	. 2006
Tuttle, Chris, '83	2000
(basketball)	. 1988
Vasil, Cheryl '80	
gymnastics	. 2001
Villapiano, Phil, '71	
	. 1976
	1976
(football)	19/6
(football) Vivian, Jack	1976 2008
(football) Vivian, Jack (coach)	
(football) Vivian, Jack (coach)	
(football) Vivian, Jack (coach)	2008 1994
(football)	2008
(football) Vivian, Jack (coach) Walker, Rich, '71 (basketball) Walters, Ken, '76 (golf) Wells, Mark, '79	2008 1994 1992
(football) Vivian, Jack (coach)	2008 1994
(football) Vivian, Jack (coach) Walker, Rich, '71 (basketball) Walters, Ken, '76 (golf) Wells, Mark, '79 (hockey) Wansbrough, Jamie. '86	2008 1994 1992 1992
(football) Vivian, Jack (coach) Walker, Rich, '71 (basketball) Walters, Ken, '76 (golf) Wells, Mark, '79 (hockey) Wansbrough, Jamie. '86	2008 1994 1992
(football) Vivian, Jack (coach)	2008 1994 1992 1992
(football) Vivian, Jack (coach) Walker, Rich, '71 (basketball) Walters, Ken, '76 (golf) Wells, Mark, '79 (hockey) Wansbrough, Jamie, '86 (hockey) Weger, Mike, '67 (football)	2008 1994 1992 1992
(football) Vivian, Jack (coach)	2008 1994 1992 1992 1991
(football) Vivian, Jack (coach) Walker, Rich, '71 (basketball) Walters, Ken, '76 (golf) Wells, Mark, '79 (hockey) Wansbrough, Jamie, '86 (hockey) Weger, Mike, '67 (football) White, Bernard, '85 (football)	2008 1994 1992 1992
(football) Vivian, Jack (coach) Walker, Rich, '71 (basketball) Walters, Ken, '76 (golf) Wells, Mark, '79 (hockey) Wansbrough, Jamie, '86 (hockey) Weger, Mike, '67 (football) White, Bernard, '85 (football) White, Firk '93	2008 1994 1992 1992 1991 1972
(football) Vivian, Jack (coach)	2008 1994 1992 1992 1991
(football) Vivian, Jack (coach) Walker, Rich, '71 (basketball) Walters, Ken, '76 (golf) Wells, Mark, '79 (hockey) Wansbrough, Jamie, '86 (hockey) Weger, Mike, '67 (football) White, Bernard, '85 (football) White, Erik '93 (football) Whitaker, Raymond, '49	2008 1994 1992 1992 1991 1972 2007
(football) Vivian, Jack (coach)	2008 1994 1992 1992 1991 1972
(football) Vivian, Jack (coach) Walker, Rich, '71 (basketball) Walters, Ken, '76 (golf) Wells, Mark, '79 (hockey) Wansbrough, Jamie, '86 (hockey) Weger, Mike, '67 (football) White, Bernard, '85 (football) White, Firk '93 (football) Whittaker, Raymond, '49 (contributor) Whittaker, Robert	2008 1994 1992 1991 1972 2007 2003
(football) Vivian, Jack (coach) Walker, Rich, '71 (basketball) Walters, Ken, '76 (golf) Wells, Mark, '79 (hockey) Wansbrough, Jamie, '86 (hockey) Wansbrough, Jamie, '86 (hockey) Weger, Mike, '67 (football) Whita, Bernard, '85 (football) Whitaker, Raymond, '49 (contributor) Whitaker, Raymond, '49 (contributor) Whitaker, Robert (coach)	2008 1994 1992 1992 1991 1972 2007
(football) Vivian, Jack (coach) Walker, Rich, '71 (basketball) Walters, Ken, '76 (golf) Wells, Mark, '79 (hockey) Wansbrough, Jamie, '86 (hockey) Wansbrough, Jamie, '86 (hockey) Weger, Mike, '67 (football) Whita, Bernard, '85 (football) Whitaker, Raymond, '49 (contributor) Whitaker, Raymond, '49 (contributor) Whitaker, Robert (coach) Wilcox, Michael, '75 Jacrosse's	2008 1994 1992 1991 1972 2007 2003
(football) Vivian, Jack (coach) Walker, Rich, '71 (basketball) Walters, Ken, '76 (golf) Wells, Mark, '79 (hockey) Wansbrough, Jamie, '86 (hockey) Wansbrough, Jamie, '86 (hockey) Weger, Mike, '67 (football) Whita, Bernard, '85 (football) Whitaker, Raymond, '49 (contributor) Whitaker, Raymond, '49 (contributor) Whitaker, Robert (coach) Wilcox, Michael, '75 Jacrosse's	2008 1994 1992 1992 1991 1972 2007 2003 1974
(football) Vivian, Jack (coach)	2008 1994 1992 1991 1972 2007 2003 1974 1968
(football) Vivian, Jack (coach) Walker, Rich, '71 (basketball) Walters, Ken, '76 (golf) Wells, Mark, '79 (hockey) Wensbrough, Jamie, '86 (hockey) Weger, Mike, '67 (football) White, Bernard, '85 (football) White, Bernard, '85 (football) White, Erik '93 (football) Whitaker, Raymond, '49 (contributor) Whitaker, Robert (coach) Wilcox, Michael, '75 (lacrosse) Williams, Henry, '69 (track) Williams, Henry, '69 (track)	2008 1994 1992 1991 1972 2007 2003 1974 1968
(football) Vivian, Jack (coach) Walker, Rich, '71 (basketball) Walters, Ken, '76 (golf) Wells, Mark, '79 (hockey) Wensbrough, Jamie, '86 (hockey) Weger, Mike, '67 (football) White, Bernard, '85 (football) White, Bernard, '85 (football) White, Erik '93 (football) Whittaker, Raymond, '49 (contributor) Whittaker, Robert (coach) Wilcox, Michael, '75 (lacrosse) Williams, Henry, '69 (track) Williams, Henry, '69 (track) Williams, Stew, 67	2008 1994 1992 1992 1972 2007 2003 1974 1968
(football) Vivian, Jack (coach) Walker, Rich, '71 (basketball) Walters, Ken, '76 (golf) Wells, Mark, '79 (hockey) Wensbrough, Jamie, '86 (hockey) Weger, Mike, '67 (football) White, Bernard, '85 (football) White, Bernard, '85 (football) White, Erik '93 (football) Whittaker, Raymond, '49 (contributor) Whittaker, Robert (coach) Wilcox, Michael, '75 (lacrosse) Williams, Henry, '69 (track) Williams, Henry, '69 (track) Williams, Stew, 67	2008 1994 1992 1992 1972 2007 2003 1974 1968
(football) Vivian, Jack (coach)	2008 1994 1992 1991 1972 2003 1974 1968 1983
(football) Vivian, Jack (coach) Walker, Rich, '71 (basketball) Walters, Ken, '76 (golf) Wells, Mark, '79 (hockey) Wensbrough, Jamie, '86 (hockey) Weger, Mike, '67 (football) White, Bernard, '85 (football) White, Erik '93 (football) Whittaker, Raymond, '49 (contributor) Whittaker, Robert (coach) Wilcox, Michael, '75 (lacrosse) Williams, Henry, '69 (track) Williams, Stew, 67 (football) Winters, Chuck '69 (lacrosse) Witters, Chuck '69 (lacrosse) Witters, End, '26	2008 1994 1992 1992 1991 1972 2003 1974 1983 1986 1981
(football) Vivian, Jack (coach)	2008 1994 1992 1992 1991 1972 2003 1974 1983 1986 1981
(football) Vivian, Jack (coach) Walker, Rich, '71 (basketball) Walters, Ken, '76 (golf) Wells, Mark, '79 (hockey) Wensbrough, Jamie, '86 (hockey) Weger, Mike, '67 (football) White, Bernard, '85 (football) White, Bernard, '85 (football) White, Erik '93 (football) Whitaker, Raymond, '49 (contributor) Whittaker, Robert (coach) Williams, Henry, '69 (track) Williams, Henry, '69 (track) Williams, Stew, 67 (football) Winters, Chuck '69 (lacrosse) Wittner, Earl, '26 (baseball) Wioodland, Jack, '49	2008 1994 1992 1992 1991 1972 2007 2003 1974 1983 1986 1991 2004
(football) Vivian, Jack (coach) Walker, Rich, '71 (basketball) Walters, Ken, '76 (golf) Wells, Mark, '79 (hockey) Wensbrough, Jamie, '86 (hockey) Weger, Mike, '67 (football) White, Bernard, '85 (football) White, Bernard, '85 (football) White, Erik '93 (football) Whitaker, Raymond, '49 (contributor) Whittaker, Robert (coach) Williams, Henry, '69 (track) Williams, Henry, '69 (track) Williams, Stew, 67 (football) Winters, Chuck '69 (lacrosse) Wittner, Earl, '26 (baseball) Wioodland, Jack, '49	2008 1994 1992 1992 1991 1972 2007 2003 1974 1983 1986 1991 2004
(football) Vivian, Jack (coach)	20081994199219921991197220072003197419681986199120041966
(football) Vivian, Jack (coach) Walker, Rich, '71 (basketball) Walters, Ken, '76 (golf) Wells, Mark, '79 (hockey) Wansbrough, Jamie, '86 (hockey) Wansbrough, Jamie, '86 (hockey) Wansbrough, Jamie, '86 (hockey) Wansbrough, Jamie, '86 (football) White, Bernard, '85 (football) White, Erik '93 (football) Whitaker, Raymond, '49 (contributor) Whitaker, Raymond, '49 (contributor) Whitaker, Robert (coach) Wilcon, Michael, '75 (lacrosse) Williams, Henry, '69 (track) Williams, Stew, 67 (football) Winters, Chuck '69 (lacrosse) Winters, Chuck '69 (lacrosse) Wittmer, Earl, '26 (baseball) Woodland, Jack, '49 (football, wrestling) Woorsfold, Donald '58 (swimming)	20081994199219921991197220072003197419681986199120041966
(football) Vivian, Jack (coach)	20081994199219921991197220072003197419681983198619912004
(football) Vivian, Jack (coach) Walker, Rich, '71 (basketball) Walters, Ken, '76 (golf) Wells, Mark, '79 (hockey) Wells, Mark, '79 (hockey) Weger, Mike, '67 (football) White, Bernard, '85 (football) White, Bernard, '85 (football) White, Erik '93 (football) Whittaker, Raymond, '49 (contributor) Whittaker, Robert (coach) Williams, Henry, '69 (track) Williams, Henry, '69 (track) Williams, Stew, 67 (football) Winters, Chuck '69 (lacrosse) Wittmer, Earl, '26 (baseball) Woodland, Jack, '49 (football) Worsfold, Donald '58 (swimming) Wortle, Dave, '73 (track/cross country)	20081994199219921991197220072003197419681983198619912004
(football) Vivian, Jack (coach)	200819941992199219911972200720031974196819831986199120041967
(football) Vivian, Jack (coach)	200819941992199219911972200720031974196819831986199120041967
(football) Vivian, Jack (coach)	20081994199219921991197220031974196819831986199120041967200419672001
(football) Vivian, Jack (coach)	20081994199219921991197220031974196819831986199120041967200419672001
(football) Vivian, Jack (coach) Walker, Rich, '71 (basketball) Walters, Ken, '76 (golf) Wells, Mark, '79 (hockey) Wansbrough, Jamie, '86 (hockey) Weger, Mike, '67 (football) White, Bernard, '85 (football) White, Frik '93 (football) Whitaker, Raymond, '49 (contributor) Whitaker, Raymond, '49 (contributor) Whitaker, Robert (coach) Wilcox, Michael, '75 (Jacrosse) Williams, Henry, '69 (track) Williams, Stew, 67 (football) Wilters, Chuck '69 (Jacrosse) Wilters, Chuck '69 (Jacrosse) Witters, Chuck '69 (Jacrosse) W	20081994199219921991197220031974196819831986199120041966196720011978
(football) Vivian, Jack (coach)	20081994199219921991197220031974196819831986199120041966196720011978
(football) Vivian, Jack (coach)	200819941992199119722007200319741968198120041966199120041967200119782002
(football) Vivian, Jack (coach)	200819941992199119722007200319741968198120041966199120041967200119782002
(football) Vivian, Jack (coach)	20081994199219921991197220072003197419831986199120041967200120022003
(football) Vivian, Jack (coach)	200819941992199219911972200720031974198819861991200419672001197820022003
(football) Vivian, Jack (coach)	2008199419921992199119722007200319741968198319861991200419661967200119782002200320042000198819811965
(football) Vivian, Jack (coach)	200819941992199219921991197220072003197419681983198619912004196720011978200220032004197820022003





UNIVERSITY • DR. CAROL A. CARTWRIGHT



DR. CAROL A. CARTWRIGHT President, Bowling Green State University

Dr. Carol A. Cartwright, who is one of the most highly respected voices in higher education, is the first woman to take a presidential role at Bowling Green State University. She was named the president of BGSU Jan. 6, 2009, after serving as interim president since July 2008.

Dr. Cartwright's experience in Ohio was key to the BGSU Board of Trustee's decision to name her president. She also has a keen understanding of the opportunities available through the University System of Ohio and is supportive of the vision of Gov. Strickland and Chancellor Fingerhut.

Dr. Cartwright's career has been distinguished by innovative teaching, pioneering research and national leadership. She became Kent State University's 10th president—and the first woman president of a state university in Ohio—in March 1991. She retired as president in June 2006 and was named president emeritus. Prior to her career at Kent State, she was vice chancellor for academic affairs at the University of California at Davis and dean for undergraduate programs and vice provost at The Pennsylvania State University.

Under Dr. Cartwright's leadership, student success became Kent State's top priority; many mutually beneficial partnerships were forged with businesses, schools and other universities; the status of teaching and public service was elevated; academic programs were launched in a wide range of high-demand and emerging fields; the university pioneered technologies that enhance teaching and learning; enrollment increased in quantity and quality; building and celebrating diversity became an institutional priority; new collaborations and exchanges connected Kent State to every corner of the world; the university constructed 21st-century facilities from residence halls to research labs; and Kent State successfully completed its first, major fund-raising campaign.

Dr. Cartwright held prominent leadership roles on higher education's most influential national organizations, chairing the board of directors of the American Association for Higher Education and serving on the boards of directors of the American Council on Education and the National Association of State Universities and Land-Grant Colleges. She chaired the National Collegiate Athletic Association Executive Committee and served as a member of the NCAA's board of directors. She also served on the executive board of the National Council for Accreditation of Teacher Education; the Center for Research Libraries board of directors; and

the American Council on Education Commission on Women in Higher Education. She currently serves on the board of directors of the American Association of Colleges and Universities; the Knight Commission on Intercollegiate Athletics; and the National Public Radio board of directors.

Dr. Cartwright was a leading member of numerous regional and statewide civic and economic-development organizations, including the Greater Akron Chamber, the Northeast Ohio Council on Higher Education and NorTech. She co-chaired the Ohio Technology in Education Committee, which developed Ohio's master plan for educational technology from preschool through graduate school. Her participation in initiatives to improve Ohio's economy includes past service on the Governor's Commission on Higher Education and the Economy. Dr. Cartwright also serves on the boards of directors of three companies with headquarters in Northeast Ohio: KeyCorp and PolyOne Corporation of Cleveland and FirstEnergy Corp. of Akron.

The scope of her contributions to higher education led to Dr. Cartwright's induction into the Ohio Women's Hall of Fame in her first year of eligibility. She received Distinguished Alumni awards from the University of Wisconsin-Whitewater and the University of Pittsburgh; the Clairol Mentor Award in Education; the YWCA Greater Cleveland Women of Achievement Award; the Northeast Ohio ATHENA Award; and the March of Dimes Franklin Delano Roosevelt Humanitarian Award for Excellence. After announcing her retirement as president, she was honored throughout the region, state and nation, including recognition in the form of resolutions of appreciation from the Ohio Legislature and the U.S. Congress. She was awarded the title "President Emeritus" from the Kent State University Board of Trustees. In addition, the Auditorium Building on the university's Kent Campus was named "Carol A. Cartwright Hall" in her honor.

Dr. Cartwright earned master's and doctoral degrees from the University of Pittsburgh and her bachelor's degree from the University of Wisconsin at Whitewater.

She and Dr. G. Phillip Cartwright have three children, the youngest of whom is a Kent State graduate, and two grandchildren.



UNIVERSITY • BOARD OF TRUSTEES



JOHN F. HARBAL, Catawba Island (2010)

John Harbal is president and CEO of Impact Products in Sylvania Township, a manufacturer and supplier to the janitorial and sanitary supply industry. Mr. Harbal received his bachelor's degree in marketing in 1972 from Bowling Green State University. He has been an active member of the College of Business Administration's Alumni Advisory Council and the

Presidents and Falcon clubs. In 2003, he was a finalist in the Ernst & Young Northwest Ohio Entrepreneur of the Year competition. He has served as president of the Genoa Area Board of education and helped establish the Northwest Ohio Chapter of the Fellowship of Christian Athletes. Mr. Harbal and his wife, Kaye, reside in Catawba Island.



STEPHANIE MAGYAR IMHOFF
Granville (2013)

Stephanie Magyar Imhoff, a certified public accountant, is chief financial officer of The Longaberger Co., a leading producer of handcrafted baskets and home and lifestyle products and member of the Direct Selling Association. A 1982 cum laude graduate of Bowling Green State University in business administration,

while a student she was a member of Chi Omega sorority and of student government and was inducted into Omicron Delta Kappa, the national leadership honor society. Imhoff is active in her community. She currently serves on the board of trustees of the YWCA of Columbus, Ohio, serves on the finance committee of the Direct Selling Association and serves on the finance committee of St. Edward the Confessor Catholic Church. She is past board chair and treasurer of the YWCA of Columbus, past treasurer and chair of the organization's mission/money task force and endowment board, as well as past treasurer of the board of Columbus chapter of the United Nations Association. A native of Shadyside, Ohio, she resides in Granville, Ohio, with her husband, Keith, a 1981 BGSU graduate, and twin daughters, Grace and Sarah.



ANTWAN JONES

Maumee (2010)

Antwan Jones, a doctoral candidate in sociology at BGSU, is the Graduate Student Trustee. He earned a master's degree in sociology from Bowling Green in 2007 and is currently pursuing a second master's degree, in applied statistics. He received his bachelor's degree in sociology and African American studies from Duke University in 2004. The North Carolina native now resides in Maumee, Ohio, and is a member

of BGSU's Sociology Graduate Students Association, African American Graduate Students Association and Graduate Student Senate. Active in many Toledo-area civic organizations as well, he has also served on the American Sociological Association's Student Forum Advisory Board and the Society for the Study of Social Problems Board of Directors. In 2007, Jones was the recipient of the Donald J. and Susan E. Adamchak Graduate Student Award in Demography.



KEVIN B. LAKE Columbus (2018)

Dr. Kevin B. Lake, a board-certified physician in Columbus, is a full-time senior attending physician in family practice and serves as medical director of the Columbus Southern Medical Center, where he has worked since 1999 and has been in private practice since 1994. He is a member of the attending medical staffs in the Department of Family Medicine at Doctors Hospital, Grant Medical Center and Mount

Carmel St. Ann's Hospital in Columbus. In 2008, he was appointed by Ohio Gov. Ted Strickland to a five-year term on the Ohio University College of Osteopathic Medicine (OUCOM) Advisory Board. He is also a trustee of the Southside Community Health Association at Columbus Community Hospital, and is a member of the American Osteopathic Association, the Ohio Osteopathic Association and the American College of Osteopathic Family Physicians. Lake is certified as a medical review officer by the American Association of Medical Review Officers, and certified in family practice and osteopathic manipulative treatment by the American Osteopathic Board of Family Physicians. He graduated cum laude from Capital University in 1988 with a bachelor's degree in biology, and received his doctorate at OUCOM in 1992.



DAVID J. LEVEY Akron (2017)

John Moore is an independent consultant and executive director of Rickenbacker-Woods Inc., in Columbus, Ohio. Mr. Moore has previously worked with Dayton Power and Light. Before that, he completed 26 years of distinguished service with the United States Air Force, retiring as a colonel. He is an advisor to the National Trust for Historic Preservation and is a member of the executive committee for the Board of

Advisors. Mr. Moore was president of the Trotwood, Ohio Chamber of Commerce, Miami Valley Military Affairs Association and is the chair of Eastway Behavioral Health Care Corporation and the Heritage Ohio boards. He serves on various other boards in Dayton and is active with Leadership Ohio. A 1966 graduate of BGSU with a major in biology, Mr. Moore was the president of the Alumni Board of Directors in 2000 and is currently a member of the Alumni Board Past Presidents Council. Mr. Moore and his wife, Debra, reside in Bexley, Ohio.



UNIVERSITY • BOARD OF TRUSTEES



JOHN E. MOORE, JR. VICE CHAIR Columbus (2012)

John Moore is an independent consultant and former executive director of Rickenbacker-Woods Inc., in Columbus, Ohio. Mr. Moore has previously worked with Dayton Power and Light. Before that, he completed 26 years of distinguished service with the United States Air Force, retiring as a colonel. He is an advisor to the National Trust for Historic Preservation and

is a member of the executive committee for the Board of Advisors. Mr. Moore was president of the Trotwood, Ohio Chamber of Commerce, Miami Valley Military Affairs Association and is the chair of Eastway Behavioral Health Care Corporation and the Heritage Ohio boards, and Vice President of Leadership Ohio. He has served on numerous other boards in Dayton. A 1966 graduate of Bowling Green State University with a major in biology, Mr. Moore was the president of the Alumni Board of Directors in 2000 and is currently a member of the Alumni Boa rd Past Presidents Council. Mr. Moore and his wife, Debra, reside in Columbus, Ohio.



WILLIAM J. PRIMROSE III Westlake (2015)

William J. Primrose III is president of The Metal Marker Manufacturing Co. in northeast Ohio. He is a former president of Primrose Inc. Mr. Primrose received his bachelor's degree in accounting in 1974 from Bowling Green State University and is a CPA. Bill has been a member of the Dean's Council in the BGSU College of Business and received the Beta Alpha Psi Outstanding Alumnus Award. He has served on the

BGSU Foundation Board and the Alumni Board and is a member of the Presidents Club. Mr. Primrose's family has significant ties to Bowling Green; both of his parents, his wife Diane, his sister and nephew are alumni. As a student he was a varsity swimmer, a fraternity vice president and treasurer. In his community he has participated in Leadership Cleveland, and is a trustee of the Fairview Lutheran Foundation. He resides in Westlake, Ohio.



SKYLER ROGERS Bowling Green (2011)

Skyler Rogers, who will graduate in 2011, is the Undergraduate Student Trustee. A Kenton native, he is majoring in finance and marketing, with a double minor in entrepreneurship and international business. He has been involved with and held leadership positions in: the Student Alumni Connection, the World Student Association and the Student Wellness Network. In addition, he is a representative to the University

Diversity Committee. Rogers has participated in a study-abroad program in Shanghai, China, and has explored the United States on the GeoJourney program. On campus, he is a student tour guide, student financial educator and a frequent visitor to Starbucks in the Bowen-Thompson Student Union.



DEBRA (SCHEETZ) RYAN

Wadsworth (2014)

Debra (Scheetz) Ryan is co-founder, vice president and secretary of the PDR Foundation Inc., a private family charitable foundation, and of the PDR Group, LLC, a family limited partnership/investment company. She received her bachelor's degree in biology from Bowling Green State University in 1974. As a student she was vice president of Alpha Chi Omega, a member of Beta Beta Beta biology honorary,

an orientation leader and a member of the Student Body board. Ms. Ryan is a member of the President's Club and Flacon Club. She was a member of the BGSU National Campaign Steering Committee and a past member of the BGSU College of Arts & Sciences Board of Advocates. She has been active with the Wadsworth City Schools. Ms. Ryan and her husband, Patrick, a 1974 BGSU graduate, reside in Wadsworth.



J. ROBERT SEBO, CHAIR

Salem (2011)

Robert Sebo is a retired senior vice president for Paychex Inc., of Rochester, New York, where he aided in the evolution of the payroll service company. Mr. Sebo received his bachelor of science degree in business administration in 1958 from BGSU. His Bowling Green affiliations include membership in the Presidents Club, Heritage Society, Falcon Club and Kappa Sigma Fraternity.

Mr. Sebo provided the lead gift for construction of the Sebo Athletic Center. In addition, he established the Bob Sebo Football Scholarship, the Bob Sebo Endowed Scholarship in Jazz Studies and the Bob Sebo Lecture Series in Entrepreneurship in the College of Business Administration. Mr. Sebo and his wife, Linda, reside in Salem.



FRAN VOLL Marion (2016)

Francis C. (Fran) Voll ('68) is in his ninth year as principal of Marion Catholic High School, Marion, Ohio. Voll is a former BGSU women's basketball coach, leading the Falcons to two undefeated Mid-American Conference seasons, three regular-season MAC championships, four MAC tournament titles and four trips to the NCAA tournament. He was the BGSU coach

from 1984-91, when he stepped down to become assistant athletic director and Falcon Club director. In 1996, he moved to Central Michigan University as women's basketball coach. When he was named BGSU's head women's coach in 1984, Voll was the most successful girls' high school basketball coach in the nation, coming from Delphos St. John. He was inducted into the BGSU Athletic Hall of Fame and the Ohio High School Basketball Coaches Hall of Fame. He is a former color announcer for men's and women's basketball games for the Buckeye Cable Sports Network. Voll has been a strong supporter of BGSU and ended his term as resource development chair of the BGSU Alumni Association Board of Directors in May 2007. Now very active in his local community, he served as president of the Marion Rotary during the 2008-09 year. He received a bachelor's degree in education from BGSU in 1968, and a master's degree, also in education, from St. Francis College in Fort Wayne, Ind.



UNIVERSITY • DR. ED WHIPPLE



Dr. Edward G. Whipple joined the Bowling Green State University staff in July of 1994, and continues a 25-year career in higher education administration.

As Vice President for Student Affairs, he is responsible for the overall administration of nearly every area of student life at BGSU and a variety of programs, including intercollegiate athletics, counseling, cooperative education, career services, health, disability services, multicultural affairs, recreational sports, golf course, ice arena program, residence life, Greek affairs, student life

programs, student publications, the Bowen-Thompson Student Union and University Dining Services. Dr. Whipple coordinated the BGSU athletics department ten-year self-study review, in anticipation of the successful NCAA program evaluation visit in February of 2006.

Dr. Whipple is an adjunct associate professor in the Division of Higher Education and Student Affairs in the College of Education and Human Development.

Dr. Whipple graduated with a degree in English and French from Willamette University in Salem, Oregon. After earning a master's degree in English from Northwestern University, he taught high school English and French in Chicago and Reedsport, Oregon, in addition to coaching swimming and track. In 1978, he enrolled in the college student services administration doctoral program at Oregon State University. He received his doctorate in 1981 and his first student affairs position was Greek affairs coordinator at Iowa State University, where he supervised the activities of 48 fraternity and sorority chapters.

In 1982, he was named associate dean of students and assistant professor of education and a member of the graduate faculty at Texas Tech University. In 1985, he became dean of students at the University of Alabama-Tuscaloosa, and taught in the Department of English.

Prior to coming to Bowling Green, Dr. Whipple was vice president for student affairs at Montana State University-Billings; that institution's first V.P. for student affairs. While there, he was given the challenge of reorganizing the student affairs area at Montana State, a university of 3,800 students. In addition to managing the student affairs program, Dr. Whipple was also an associate professor and taught courses in both the School of Liberal Arts (English literature) and the School of Education (teacher preparation).

He has written articles for student affairs journals, texts, and monographs and is affiliated with several professional organizations. He has held leadership positions at the regional and national level in the National Association of Student Personnel Administrators (NASPA). Currently, he serves as President of NASPA's Foundation Board and is also a member of that organization's Journal Board. He currently serves as Chair of the Council on Student Affairs of the National Association of State Universities and Land-Grant Colleges. He also serves on the Northwest Association of

Schools and Colleges as an evaluator for institution accreditation. Dr. Whipple served two terms as President of the Ohio Student Personnel Association. He is the past international President of Phi Delta Theta fraternity and is currently the national President of Order of Omega, the Greek/leadership/scholarship honorary.

Dr. Whipple currently serves on the Woodlane Industries Board of Trustees and is President of the Bowling Green Exchange Club. He has served as President of the BGSU Friends of the Libraries and the Bowling Green Junior High School PTO.

His educational background also includes traveling to France to study the French language at the University de Caen in Caen and graduate work at the Universite Catholique de l'Ouest in Angers. In 1988, he took a special management development program at Harvard University.

Dr. Whipple is the parent of a 20-year-old son, John. He and his wife, Cindy, a member of the Romance Languages faculty at BGSU, reside in Bowling Green.



UNIVERSITY • GREG CHRISTOPHER



Greg Christopher enters his fourth year as Assistant Vice President of Student Affairs/Director of Intercollegiate Athletics at Bowling Green State University, having accomplished a great deal in his first two years in Northwest Ohio. Christopher, the 12th full-time athletic director in school history, began his duties at BGSU in July of 2006.

Christopher oversees an 18-sport program which has a budget of \$16.5 million and 73 full-time employees. BGSU, which is a member of the Mid-American Conference (MAC) and Central Collegiate Hockey Association (CCHA), is one of 13 programs in the country which sponsor Division I-A football and compete in men's and women's basketball and men's ice hockey on the

Division I level.

A native of West Lafayette, Ind., Christopher has moved the BGSU athletic department forward in multiple areas in his first two years. The Sebo Athletic Center was completed in the fall of 2007, featuring expanded and state-of-the-art sports medicine and rehabilitation facilities as well as a strength and conditioning area for all University student-athletes. The new front entrance for Doyt L. Perry Stadium, the building also houses administrative offices as well as offices and meeting rooms for the football Falcons.

The Sebo Athletic Center is part of \$14 million in new or renovated athletics facilities completed during Christopher's tenure. That facilities list includes the new Keefe Tennis Complex, a renovation to Whittaker Track and the FieldTurf inside Perry Stadium.

Additionally, more than \$44 million are in the works, including an \$8 million renovation to the BGSU Ice Arena and a \$36 million convocation center. The Stroh Center, a brand-new arena for the Falcon basketball and volleyball programs, is scheduled to be completed in 2012. Incremental facility improvement plans are also underway for other BGSU athletics venues.

Athletics highlights of Christopher's two years include three MAC championships, with two in women's basketball and one in baseball. The women's hoops Falcons became the first team in conference history to advance to the 'Sweet 16' of the NCAA Championships in 2006-07, winning a MAC-record 31 games along the way.

In 2007-08, the football program tied for the MAC's East Division title, being invited to the GMAC Bowl. The bowl bid was the program's third in five years. The women's basketball Falcons won the MAC regular-season title for an unprecedented fourth consecutive season, advancing to national postseason play – also for the fourth-straight year – with a trip to the WNIT. The baseball team tied for the MAC regular-season crown, while the women's soccer team advanced to the championship match of the MAC Tournament for the fourth time in five seasons.

In the classroom, the Falcons have flourished, as the number of student-athletes with a GPA of 3.0 or above has increased in each of the last two years. In 2007-08, BGSU student-athletes cracked the 3.0 barrier for cumulative GPA as a group, and no fewer than 184 BG student-athletes had a GPA of at least 3.0. The student-athlete graduation rate is greater than the overall student body's graduation rate.

Christopher implemented the Falcon Leadership Academy, a leadership development program for BGSU student-athletes. Christopher, along with several other administrators in the athletics department, serves as an instructor for the class, which represents each of the department's 18 varsity sports.

Christopher's background in fundraising and development has been evident in his first two years at BGSU. There have been double-digit percentage increases in the external funding areas, including development, corporate marketing, licensing and concessions. Christopher has furthered the department's logo transition and integrated an external communications plan.

Christopher came to BGSU after spending nearly a decade at Purdue University in his hometown. He served as Associate A.D. for External Relations and John Purdue Club Director at Purdue University. Christopher, who had been at the school since 1997, was a member of the department's senior staff. He served in that position since March of 2005 and was accountable for external and revenue-related areas for Purdue's \$50 million department. In his role, he

oversaw several areas, including development, marketing, promotions and advertising, athletic licensing and sports information.

Under his leadership, Purdue raised \$17.2 million in total giving for Athletics in his final year there. He also played a significant role in a seven-year campus-wide capital campaign which was on track to raise \$111 million for Athletics during that period. Projects that came to fruition in that time frame include tripling the number of endowed athletic scholarships and several facility additions or renovations. Among the facility projects were an indoor golf training center, football stadium renovation, aquatic center, indoor tennis center, and basketball video board campaign. He also was the advisor for Purdue's chapter of Athletes-in-Action, and served a period of time as the sport administrator for Purdue's men's and women's tennis programs.

He began his career on the Boilermaker staff as Assistant Director of the John Purdue Club, and was promoted to Director in 1999 and to Assistant A.D. in 2002.

Christopher served as Executive Director for the Society of Professional Journalists in Greencastle, Ind., from 1994 to 1997 after joining the organization in 1991 as its Marketing and Development Director. During that time, he managed a staff of 15 and a \$1.6-million budget for the nation's largest not-for-profit journalism organization. His tenure focused largely on external relations, fueling growth that doubled the net worth of the foundation and association. He also improved relations with SPJ's 250 local chapters and national volunteer leaders and negotiated contracts and corporate partnerships.

Prior to joining SPJ, Christopher was an Account Executive at WWWV-FM in Charlottesville, Va., from 1988-90. In that capacity, he designed and managed station promotions, including partnerships with the athletics program at the University of Virginia. He also was part of the "Page Program" at NBC in New York in 1988 where he served as a research analyst, assisting the Manager of Sports Programming and Market Analysis in research of television sports. Christopher also produced network sports tracking reports and surveys of major league sports.

He earned a bachelor's degree in Mass Communication from MAC-member Miami University in 1988 and earned his MBA from the institution in 1991. He played football for one season before the former linebacker's career was cut short due to injury. In 1987-88 and 1990-91, Christopher was involved as a television color commentator in football and play-by-play voice for men's ice hockey which aired on regional cable television and WPTD-TV in Dayton. He also served as a graduate assistant in the Office of Admissions at Miami in 1990-91.

Christopher is a member of the Mid-American Conference's External Relations Committee, and is the women's basketball administrative chair. In the spring of 2008, he was appointed to

the NCAA Division I Women's Basketball Committee.

Christopher, 42, is married to the former Tina Smith of Leetonia, Ohio. The couple has a son, Zachary, 12, and two daughters, Megan and Allison, ages 10 and 8.



The Christopher Family (left to right): Greg, Megan, Zachary, Allison and Tina.



UNIVERSITY • STUDENT-ATHLETE WELLNESS



Dr. Richard Barker

Dr. Richard Barker, a Bowling Green native, is the head team orthopaedic surgeon. He completed his undergraduate degree at BGSU in 1969, and completed his medical degree, as well as postgraduate orthopaedic residency training, at the University of Cincinnati College of Medicine.



Dr. Cathy Cantor

Dr. Cathy Cantor is a recent addition to the BGSU sports medicine team. She completed her undergraduate and MBA degrees from the University of Alabama, where she was a scholarship athlete in track and cross country. Dr. Cantor received her medical degree at the University of South Alabama (1997-2001). She completed an internal medicine residency at The Ohio State University and a pediatrics residency at Columbus Children's Hospital (2001-2005).



Dr. Tom Wojciechowski

A fixture around the Falcon athletic program for many years is team physician **Dr. Tom Wojciechowski**. "Doc Wojo," as he is known around the program, received a B.S. in Pharmacy from the University of Toledo in 1967, and his M.D. from Wayne State University. He did his residency from 1975-78 at Toledo Hospital before entering into private practice in Bowling Green. Dr. Wojciechowski received his American Board of Family Practice Board Certification in 1979.



Dr. Charles Marlowe

Dr. Charles Marlowe is no stranger to Falcon Athletics. He began working with BGSU athletes in 1985 and will continue as team physician specializing in Podiatry. Marlowe is a graduate from Ohio University (1960) and was a student-athlete on the Undefeated football team in 1960. He and his wife have three children.



Dr. Jeffrey Noftz

Dr. Jeffrey Noftz is the head team physician for the BGSU program. He is currently an assistant professor in both the Physician Assistant Program and the Physical Therapy Program at BGU. He was assistant professor in Orthopaedics and Family Practice prior to accepting a position at The Bowling Green Clinic, specializing in non-operative musculoskeletal pathology and family practice.



Dr, Carlos Gomez

Carlos E. Gomez, M.D., specializes in general orthopaedics, sports medicine and total joint replacements. He received his medical degree from El Bosque University Medical School in Bogota, Columbia where he also completed his residency. Dr. Gomez completed his fellowship in orthopaedic trauma at the University of Toledo.

ASSOCIATES

Dr. John Archer (Optometry)

Dr. Beau Bortel (Podiatry)

Dr. Mile Brujic (Optometry)

Dr. Brent DeVries (Cardiology)
Dr. George Hebecka (Dentistry)

D. I. George Hebecka (Bendstr)

Dr. Jeffrey Levin (Dentistry)

Dr. Lyle Nowicki (Optometry)

Dr. James Phipps (Dentistry)
Dr. Dave Shilling (Optometry)

Dr. Tom Snyder (Chiropractic)

Dr. Todd Stoner (Dentist)

CONSULTANTS

Dr. Michael Bielefeld (General Surgery)

Dr. James Bingle (Cardiology)

Dr. Zhanna Brant (BGSU Student Health Center)

Dr. Merrill Gladden (Orthopedics - Hand/Wrist specialist)

Dr. Douglas Hess (General Surgery)

Mark Krautheim (Counseling, Psychology)

Dr. Lisa Merrell (Family Practice)

Dr. Robert Neville (Ophthalmology)

Dr. Patrick O'Shea (Chiropractic)

Dr. Jay L. Smith (Pain Management)

Dr. Christina Tam (Ophthalmology)

Dr. Robert Tam (Ophthalmology)

Dr. Randy Trimpey (Family Practice, Sports Medicine)

Barb Hoffman (Interim Director of Health Services)



UNIVERSITY • 2009 BOWL SCHEDULE



2009-10 COLLEGE FOOTBALL BOWL SCHEDULE

(Dates and Times are Tentative and Subject to Change)

Bowl Game	Date/Time (ET)	Site	Matchup	Network
New Mexico	Dec. 19 / 2:30 p.m.	Albuquerque, N.M.	Mountain West vs. WAC	ESPN
St. Petersburg	Dec. 19 / 8 p.m.	St. Petersburg, Fla.	Big East vs. C-USA	ESPN
R&L Carriers New Orleans	Dec. 20 / 8 p.m.	New Orleans, La.	C-USA vs. Sun Belt	ESPN
MAACO Las Vegas	Dec. 22 / 8 p.m.	Las Vegas, Nev.	Mountain West vs. Pac-10	ESPN
San Dieco County Credit Union Poinsettia	Dec. 23 / 8 p.m.	San Diego, Calif.	Mountain West vs. Pac-10	ESPN
Sheraton Hawaii	Dec. 24 / 8 p.m.	Honolulu, Haw.	C-USA vs. WAC	ESPN
Motor City Bowl	Dec. 26 / 1 p.m.	Detroit, Mich.	Big Ten vs. Mid-American	ESPN
Meineke Car Care	Dec. 26 / 4:30 p.m.	Charlotte, N.C.	ACC vs. Big East	ESPN
Emerald	Dec. 26 / 8 p.m.	San Francisco, Calif.	ACC vs. Pac-10	ESPN
Gaylord Hotels Music City	Dec. 27 / 8:15 p.m.	Nashville, Tenn.	ACC vs. SEC	ESPN
Independence	Dec. 28 / 5 p.m.	Shreveport, La.	Big 12 vs. SEC	ESPN
EagleBank	Dec. 29 / 4:30 p.m.	Washington, D.C.	ACC vs. U.S. Military Academy	ESPN
Champs Sports	Dec. 29 / 8 p.m.	Orlando, Fla.	ACC vs. Big Ten	ESPN
Roady's Humanitarian	Dec. 30 / 4:30 p.m.	Boise, Idaho	Mountain West vs. WAC	ESPN
Pacific Life Holiday	Dec. 30 / 8 p.m.	San Diego, Calif.	Big 12 vs. Pac-10	ESPN
Texas	Dec. 30 / 8 p.m.	Houston, Texas	Big 12 vs. U.S. Naval Academy	NFL
Bell Helicopter Armed Forces	Dec. 31 / TBA	Fort Worth, Texas	C-USA vs. Mountain West	ESPN
Brut Sun	Dec. 31 / 12 p.m.	El Paso, Texas	Pac-10 vs. Big East/Big 12/Notre Dame	CBS
Insight	Dec. 31 / 5:30 p.m.	Tempe, Ariz.	Big Ten vs. Big 12	NFL
Chick-fil-A	Dec. 31 / 7:30 p.m.	Atlanta, Ga.	ACC vs. SEC	ESPN
Outback	Jan. 1 / 11 a.m.	Tampa, Fla.	Big Ten vs. SEC	ESPN
Capital One	Jan. 1 / 1 p.m.	Orlando, Fla.	Big Ten vs. SEC	ABC
Konica Minolta Gator	Jan. 1 / 1 p.m.	Jacksonville, Fla.	ACC vs. Big East/Big 12/Notre Dame	CBS
Rose Bowl Game presented by Citi	Jan. 1 / 5 p.m.	Pasadena, Calif.	*BCS vs. BCS	ABC
Allstate Sugar	Jan. 1 / 8:30 p.m.	New Orleans, La.	*BCS vs. BCS	FOX
International	Jan. 2 / 12 p.m.	Toronto, Canada	Big East vs. Mid-American	ESPN2
AT&T Cotton	Jan. 2 / 2 p.m.	Arlington, Texas	Big 12 vs. SEC	FOX
Papajohns.com	Jan. 2 / 2 p.m.	Birmingham, Ala.	Big East vs. SEC	ESPN
AutoZone Liberty	Jan. 2 / 5:30 p.m.	Memphis, Tenn.	C-USA vs. SEC	ESPN
Valero Alamo	Jan. 2 / 9 p.m.	San Antonio, Texas	Big Ten vs. Big 12	ESPN
Tostitos Fiesta	Jan. 4 / 8 p.m.	Glendale, Ariz.	*BCS vs. BCS	FOX
FedEx Orange	Jan. 5 / 8 p.m.	Miami, Fla.	*BCS vs. BCS	FOX
GMAC	Jan. 6 / 7 p.m.	Mobile, Ala.	ACC vs. Mid-American	ESPN
Citi BCS National Championship Game	Jan. 7 / 8 p.m.	Pasadena, Calif.	BCS #1 vs. BCS #2	ABC



BOWL CHAMPIONSHIP SERIES - When not having a conference champion participating in the BCS National Championship Game, the BCS will have the following conference champions serve as host teams: Rose Bowl - Big Ten and Pac-10; FedEx Orange Bowl - ACC; Allstate Sugar Bowl - SEC; Tostitos Fiesta Bowl - Big 12.





UNIVERSITY • FALCON CLUB

The Falcon Club at Bowling Green State University brings together the real supporters and true fans of the Falcons.

The Falcon Club is the umbrella for all gifts to athletics and as a member, you can be a major player in helping us take 18 Sports. 1 Team to the next level and be the best athletics program in the MAC and the CCHA.

BGSU's student-athletes currently bring to the Bowling Green community a dimension of excellence, both academically and athletically, that distinguishes it nationwide. They are leaders both on campus and in the community. Your support will ensure that our student-athletes maintain a competitive edge, while moving aggressively forward.

VISION STATEMENT

The BGSU athletic department is committed to being a national and community leader, demanding academic and athletic excellence that fosters integrity, pride, respect, tradition and creative innovation.

THE POWER OF ONE

It's about YOU.

Your participation is absolutely vital.

Recruitment success has never been more important because the difference essentially comes down to finding the ONE.

Can we afford that ONE student-athlete, that ONE aspiring young person who can offer BGSU that ONE sparkling moment of greatness and grace?

It depends.


Can we encourage ONE more Falcon Club member to join, increase his or her giving level or recruit ONE more member?

Use the power. Make your mark.

FUNDS RAISED BY THE FALCON CLUB FROM ALUMNI, FANS AND FRIENDS ...


- Support scholarships for Falcon student-athletes
- Improve athletic facilities
- Can be designated to specific sport programs
- Provide for other needs within the University's Division I athletic program

Learn more about the Falcon Club and how to give to BGSU Athletics by going to www.BGSUFalcons.com and linking to the Falcon Club web page.





UNIVERSITY • FALCON CLUB



Gifts may be donated to current endowments or be set up for specific sports with structured criteria. The endowed scholarship is often established in honor or memory of individuals. Consider supporting Falcon Athletics with a gift that will last a lifetime and reach countless deserving student-athletes. For more information on the Falcon Endowed Scholarship Program contact Mary Ellen Gillespie, Assistant A.D. for Development for Intercollegiate Athletics, at 419-372-7675 or E-mail to maryg@bgsu.edu

CURRENT ATHLETIC ENDOWMENTS Alumni Athletic Award Carl S. Bachman Basketball Scholarship Mel Brodt and Sid Sink Cross Country Scholarship Gregory I Brooks Soccer Scholarship Mickey & Patricia Cochrane Soccer Scholarship Falcon Club Athletic Scholarship Endowment Dewey & Ellen Fuller Memorial Scholarship Gerald Harms Cross Country Scholarship Joyce S. Hof Endowment for Swimming Hodge Family Soccer Scholarship John & Diane McNutt Scholarship Lanny L. Miles Basketball Scholarship Clarence & Sally Metzger Scholarship Doyt & Loretta Perry Scholarship Gary Palmisano Soccer Scholarship Earl E. Rupright Basketball Scholarship Blackburn Student Athletic Advisory Committee Endowment Helen & Willard Schaller Scholarship for Women's Athletics Bob Sebo Football Scholarship L. Eugene & Janet Farison Football Scholarship

Jack Vivian Hockey Scholarship

John Weinert Scholarship

Larry & Sharon Barnett Football Scholarship

Don and Harriet Cunningham Endowment for Athletic Communications

Coaches' Excellence Award

William J. Lloyd Athletic Endowment

Verlin Lee Science Scholarship

Medical Mutual Of Ohio CHAMPS Endowment

Lee & Marge Meserve Senior Scholar Athlete Endowment

Bernard Frick Endowment for Athletic Training

Glenn Sharp Endowment for Football

Nan Chul Shin Soccer Scholarship

James & Cleo Tucker Basketball Scholarship

Men's Golf Endowment

Athletic Endowment for BGSU Women's Scholars

Forrest Creason & John Piper Golf Scholarship

George & Ruthanna Frack Basketball Scholarship

Samuel M. Cooper Hockey Scholarship

Edway & Geraldine Johnson Science Award

Mary E. Crawford Memorial Award


2008 marked the fifth consecutive y academic programs commonly linked to stude

FALCONS COMPETE ON A NATIONAL LEVEL IN THE ACADEMIC AND ATHLETIC ARENAS

- BGSU was one of five colleges and universities chosen nationally to receive the <u>2007 CHEA Award for Institutional Progress in Student Learning Outcomes</u> by the *Council for Higher Education Accreditation*.
- The Carnegie Foundation for the Advancement of Teaching recognizes BGSU for its curricular engagement with the community. The foundation, which uses national data to classify higher education institutions, created the elective classification in 2006. Only four other U.S. campuses received the curricular engagement designation, defined as "teaching, learning and scholarship that engages faculty, students and community in mutually beneficial and respectful collaboration.
- The *Princeton Review* says BGSU's MBA program is among the nation's best. The MBA program ranks fifth among schools providing the greatest opportunity for minority students, according to the 2008 edition of the Review's "Best 290 Business Schools."
- BGSU is among a select number of universities with "programs to look for" in the 2008 edition of "America's Best Colleges", published by U.S. News & World Report. This year, the University was cited for its first-year experience programs and learning communities. In addition, BGSU's supply chain management program climbed in the national

ranking to a tie for 16th place. Other nationally known academic programs include college student personnel, photochemical sciences, popular culture, applied philosophy, policy history, musical arts, demography and sport management. Additionally, the cooperative education program ranked among the top 10 percent nationally.

- Teacher education programs at BGSU are recognized for leadership and innovation by the *American Association of State Colleges and Universities*.
- BGSU is the home of the <u>John P. Scott Center for the Study of Neuroscience</u>, one of the first interdisciplinary research centers of its kind in the United States, and the Center for Family and Demographic Research, which has major funding from the National Endowment for the Humanities.
- BGSU Athletics has received the MAC's institutional academic achievement award three times in the past 13 years posting the highest overall GPA among the league members in 1995, 1996 and 2001. Since 1990, BGSU has seen 35 student-athletes earn Academic All-American honors including a total of 15 since the year 2000.
 - At the end of the 2007-08 academic year, BGSU student-athletes boasted an overall GPA of 3.0. In that year, and each of the two previous, the student-athletes' cumulative GPA was at least one-tenth of a point higher than the general student body population.
 - * In each of the last three years, those students comepting at the varisty level have seen higher graduation rates then those of the overall student body.



15,000 students from 49 states and 85



LEARNING RESOURCES

- Library system with catalog access to 46 million books and library materials across Ohio and on-site access to 6 million items, including 2.6 million volumes
- 30 instructional computing lab facilities across campus
- Computing lab in each of 17 residence complexes
- Honors Program with more than 800 students
- Office of Undergraduate Research






BSGU, founded in 1910, sits on 1,338 acres of land in northwest Ohio.



ETOTHE NEST foreign nations proudly call themselves Falcons.

STUDENT LIFE

- More than 325 student organizations
- Honor societies include Phi Beta Kappa
- 41 Greek social organizations with 33 chapters housed on campus; 1,600 students, or 11 percent of undergraduate student body, belong to sororities or fraternities



ATHLETICS

- 18 varsity sports are sponsored
- The Sebo Athletic Center (right) is located in the north endzone of Doyt Perry Stadium and open to all student-athletes
- Ground will be broken for the Stroh Center (left) in 2009. The Stroh Center will feature a new home to Falcon basketball and volleyball.



FAMOUS FALCONS Actors, Olympians and Hall of Famers Once Called BGSU Home




Tim Conway, '56, comedian




Dave Wottle (1970-73) won the gold medal in the 800 meters in the 1972 Olympics.



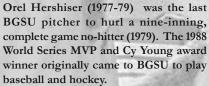
Leon Bibb, '66, Award-winning Cleveland newscaster, member of Associated Press Ohio Broadcasters Hall of Fame.



Former Falcon player and head coach Don Nehlen is one of several BGSU graduates who have been a head coach at the NCAA Division I level. He retired from West Virginia following the 2000 season and left the game as the fifth-winningest active coach with 202 victories.



Bernie Casey (1958-60) was a first round draft choice of the San Francisco 49ers in 1961. He played from 1961-68 with the Los Angeles Rams and later embarked on a career in acting with credits including Brian's Song.






Eva Marie Saint, '46, Academy Award-winning actress, motion pictures include the classics On the Waterfront and North by Northwest.



Rob Blake (1987-90) was a member of the 2001 Stanley Cup Champion Colorado Avalanche. He earned the Norris Trophy as the best defenseman in the NHL in 1998 and won a gold medal with Team Canada in the 2002 Olympics.



Nate Thurmond (1961-63) enjoyed a 12year Hall-of-Fame career in the NBA and was voted one of the top-50 players in the history of the league in 1998. He was the second pick of the 1963 NBA draft.